

QUANTUM MUTUAL FUND

Profit with Process

India's 1" Direct to Investor Mutual Fund

Invest Online

About Us Our Philosophy Schemes and NAV Quantum View Downloads Tools and Calculators FAQs Knowledge Centre

Quantum Mutual Fund

Avoid Timing the market Invest via Daily & Weekly STP

Mutual Fund investments are subject to market risks. Please read the Scheme Information Document and Statement of Additional Information carefully before investing.

Know more

Need Help in Investing Online? Investor Service Centres



Toll Free

1800-22-FUND 1800-22-3863



(022) 2282-9414 (022) 61447800



Feedback

info@QuantumAMC.com Feedback / Enquiry

Invest Online in **Quantum Mutual Fund** Know more

Search

GO

Subbu's Solutions

Jul 2010

This week Subbu answers queries on SEBI's recommendation to increase net worth of AMCs to Rs 50 crore: explains a little more on Fund Management Charges; and advises on ULIP surrender.

Read More Quantum Equity Direct Articles

Quantum Mutual Fund now available on the

NSE MFSS & BSE StAR MF

Mutual Fund are subject to market risks. Please read the Scheme Information Document carefully before investing.



* The allocation is for a married person of the age 45-55 years and having 2 kids

Latest NAVs As on 14 July. 2010.

Scheme

Quantum Long Term 20.9300 Equity Fung -

Dividend

Quantum Long Term 20.7500 Equity Fung - Growth

Check NAVs

Invest in Quantum

Directly Through Us

- Quantum Long Term Equity Fund
- Quantum Tax Saving Fund
- Quantum Equity Fund of Funds
- Quantum Liquid Fund

Listed on NSE

- Quantum Gold Fund ETF
- Quantum Index Fund

Ajit Dayal presents 'Path to Profit' ...an investor education initiative by Quantum Mutual Fund

Mutual Fund investments are subject to market risks. Please read the Scheme information Document and Statement of Additional Information carefully before investing.

Annual report for the year ended 31st March, 2010



The Quantum Philosophy in the words of -Ajit Dayal



Quantum Mutual Fund takes pride in being unconventional. To us success is not about the amount of money we manage but, rather, it is a measure of how well we manage it, how we help you create wealth out of your savings.

Yes, we are the 29th mutual fund house in India and by far the smallest but we still are the *country's* 1st and only direct-to-investor mutual fund, and also the 1st to work against an opaque and biased distribution system.

At Quantum Mutual Fund, we continue to focus on the original intention behind a mutual fund which is to ensure that investors like "you" get:

- Products that work for your benefit, and not for the good of the distributor;
- Simple products that you can understand;
- Products backed by focused research and a disciplined investment process;
- Low cost products that add value to your portfolio in the long run;
- And, funds that maintain transparency in its communication with you.

Investing is simple. And we work to keeping it that way by intentionally staying away from offering you multiple products that merely clutter your portfolio. Quantum Mutual Fund has only launched 6 funds that cover all asset classes.

It has just been over 4 years since we launched our first mutual fund product, Quantum Long Term Equity Fund, and our total Assets under Management across our 6 funds as of March 31, 2010 stands at Rs. 98.77 crore.

The journey so far has been more than worthwhile, and we are happy to have chosen a path that no one else has chosen. A path which allows us to sleep well every night knowing that we are doing the right thing for you, dear investor. For your money. For your returns.

We are honoured to work for you and with you, as custodians of your savings.

Thank you for your support and confidence in our very un-traditional approach to looking after your savings.

Ajit Dayal



Fund Statistics

Quantum Mutual Fund (QMF)	2006	2007	2008	2009	2010
AuM (in Rs Cr)	11.26	60.45	64.22	57.84	98.77
Investors	798	1,671	2,602	4,446	7,142
No. of Products	1	2	3	5	6
Distributor Commissions	0	0	0	0	0
Quantum Long Term Equity Fund (QLTEF)	2006	2007	2008	2009	2010
AuM (in Rs Cr)	11.26	30.45	40.18	22.79	50.86
Investors	798	1,560	1,833	1,962	2,349
Expense Ratio (%)	2.50	2.48	2.50	2.50	2.18
Distributor Commissions	0	0	0	0	0
Sharpe Ratio	0.48	0.03	0.04	-0.08	0.21
Turnover (%)	0	14.13	30.72	16.30	36.56
Quantum Liquid Fund (QLF)		2007	2008	2009	2010
AuM (in Rs Cr)		30.00	20.35	25.50	27.05
Investors		111	131	279	294
Expense Ratio (%)		0.44	0.45	0.45	0.37
Distributor Commissions		0	0	0	0
Quantum Equity Fund of Fund (QEFOF)					2010
AuM (in Rs Cr)					1.27
Investors					201
Expense Ratio (%)					0.75
Distributor Commissions					0

Quantum Gold Fund (QGF)	2008	2009	2010
AuM (in Rs Cr)	3.69	7.96	16.74
Investors	638	1,599	3,496
Expense Ratio (%)	1.00	1.00	1.00
Distributor Commissions	0	0	0
Tracking Error (%)	0.015	0.011	0.003
Quantum Index Fund (QIF)		2009	2010
AuM (in Rs Cr)		1.13	1.22
Investors		371	338
Expense Ratio (%)		0.75	0.75
Distributor Commissions		0.75	0.73
Tracking Error (%)		0.03	0.03
Tracking Error (70)		0.03	0.03
Quantum Tax Saving		2009	2010
Fund (QTSF)			
AuM (in Rs Cr)		0.46	1.62
Investors		235	464
Expense Ratio (%)		0.68	2.50
Distributor Commissions		0	0
Sharpe Ratio		-0.01	0.21
Turnover (%)		0.00	28.98

Date of Inception / Allotment: QLTEF: March 13, 2006. QLF: April 7, 2006. QIF: July 10, 2008. QGF: February 22, 2008. QTSF: December 23, 2008. QEFOF: July 20, 2009. Past performance may or may not be sustained in the future.

Please refer to Page (IV) for the complete Statutory Details & Risk Factors



Fund Performance

Quantum Long Term Equity Fund (QLTEF)			
Period	QLTEF Returns (%)	Benchmark Returns (%)	
Last 1 Year	104.30*	82.24	
Last 3 Years	18.33	11.76	
Since Inception	17.18	14.62	

Quantum Liquid Fund (QLF)			
Period	QLF Returns (%)	Benchmark Returns (%)	
1 month	0.39	0.40	
3 months	0.97	0.92	
6 months	1.87	1.60	
Last 1 Year	4.35	3.69	
Last 3 Years	6.99	6.65	
Since Inception	6.99	6.52	

Quantum Equity Fund of Funds (QEFOF)			
Period	QEFOF Returns (%)	Benchmark Returns (%)	
Since Inception	26.36	18.99	

Quantum Index Fund (QIF)			
Period QIF Returns (%) Benchmark Returns (%)			
Last 1 year	72.86	73.76	
Since Inception	16.99	14.39	

Quantum Tax Saving Fund (QTSF)			
Period QTSF Returns (%) Benchmark Returns (%)			
Last 1 year	91.16	82.24	
Since Inception	66.20	60.72	

Quantum Gold Fund (QGF)			
Period	QGF Returns (%)	Benchmark Returns (%)	
Last 1 Year	7.22	8.30	
Since Inception	15.37	14.87	

Past performance may or may not be sustained in the future.

Note: Returns (%) & Benchmark returns (%) for all the above schemes for 1 months, 3 months, 6 months, 1 year respectively are Absolute Returns; and for 3 years, since inception, respectively are Compounded Annualized Returns except for QEFOF where the returns since inception are absolute returns. Above schemes' returns are for the growth plan of each scheme; as of March 31st 2010.

QLTEF: Benchmark Index: BSE 30 Total Return Index (TRI). Date of Inception / Allotment: March 13, 2006. QLF: Benchmark Index: CRISIL Liquid Fund Index. Date of Inception / Allotment: April 7, 2006. QLF: Benchmark Index: S&P CNX Nifty Index. Date of Inception / Allotment: July 10, 2008. QGF: Benchmark Index: Domestic Price of Gold. Date of Inception / Allotment: February 22, 2008. QTSF: Benchmark Index: BSE 30 Total Return Index (TRI). Date of Inception / Allotment: December 23, 2008. QEFOF: Benchmark Index: BSE 200 Index. Date of Inception / Allotment: July 20, 2009.

*Due to an overall sharp rise in the stock prices.



Glossary of Terms

AuM - Assets under Management refers to the amount money managed by a mutual fund house.

Benchmark Returns - Each fund has its own distinct benchmark, by which its performance is measured. Benchmark returns refers to returns of these specific benchmarks.

Fund	Benchmark
Quantum LongTerm Equity Fund	BSE 30 Total Return Index
Quantum Tax Saving Fund	BSE 30 Total Return Index
Quantum Equity Fund of Funds	BSE 200 Index
Quantum Liquid Fund	Crisil Liquid Fund Index
Quantum Gold Fund (ETF)	Domestic Price of Gold
Quantum Index Fund (ETF)	S&P CNX Nifty Index

CAGR - or Compound Annual Growth Rate is the year-on-year growth rate applied to an investment over a specified period of time.

Distributor Commissions - refers to the payment made by mutual fund companies to distributors to push their products to investors.

Expense Ratio - is a measure of what it costs to operate a mutual fund.

Sharpe Ratio - is used to characterize how well the return of an asset compensates the investor for the risk taken.

For instance, when you buy a lottery, the kind of risk you are taking there is quite high. You may end up losing all your money or maybe you could make equally high gains. Say you purchased a ticket of Rs 100 and made a gain of Rs 300, how well do you think that the profit of Rs 200 compensated you for the risk you faced while parting with your Rs 100.

The measure of how well your returns compensates you for the risk you take, is referred to as – Sharpe Ratio. Hence for your mutual fund investments, higher the Sharpe ratio, the better. (Refer to Volatility below for more on assessing risk.)

Tracking Error - is a measure of how closely a fund follows the index to which it is benchmarked. The more passively the fund is managed, the smaller the tracking

error. In the case of Exchange Traded Funds, the lower the Tracking Error, the better.

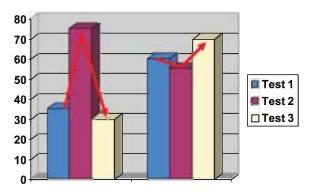
Turnover - is a measure of trading activity during the previous year, expressed as a percentage of the average total assets of the fund. It is a percentage of a fund's assets that have changed over the course of a year. Mutual funds with higher turnover ratios tend to have higher expenses.

Volatility - Consider this: A and B study mathematics together. Listed below are their examination scores:

	Student A	Student B
Test 1	35	60
Test 2	75	55
Test 3	30	70

If you take a look at both their performances, though A has outperformed B in the second test, B seems to be a more consistent student.

With respect to mutual funds, if the NAV of the fund moves up and down rapidly over short time periods, it has high volatility. If the NAV almost never changes, it has low volatility. Generally, the more volatile a fund, the higher the investment risk.





Statutory Details & Risk Factors:

Investment Objective: Quantum Long-Term Equity Fund (QLTEF): To achieve long-term capital appreciation by investing primarily in shares of companies that will typically be included in the BSE 200 Index and are in a position to benefit from the anticipated growth and development of the Indian economy and its markets. Quantum Liquid Fund (QLF): To provide optimal returns with low to moderate levels of risk and high liquidity through judicious investments in money market and debt instruments. Quantum Gold Fund's (QGF): To generate returns that are in line with the performance of gold and gold related instruments, subject to tracking errors. However, investment in gold related instruments will be made if and when SEBI permits mutual funds to invest in gold related instruments. The Scheme is designed to provide returns that before expenses, closely correspond to the returns provided by gold. Quantum Index Fund (QIF): To invest in stocks of companies comprising the S & P CNX Nifty Index and endeavor to achieve returns equivalent to the Nifty by "Passive" Investment. The scheme will be managed by replicating the Index in the same weightage as in the S&P CNX Nifty Index with the intention of minimizing the performance differences between the scheme and the S&P CNX Nifty Index in capital terms, subject to market liquidity, costs of trading, management expenses and other factors which may cause tracking error. Quantum Tax Saving Fund (QTSF): To achieve long term capital appreciation by investing primarily in shares of companies that will typically be included in the BSE 200 Index and are in a position to benefit from the anticipated growth and development of the Indian economy and its markets. Quantum Equity Fund of Funds (QEFOF): To generate longterm capital appreciation by investing in a portfolio of open-ended diversified equity schemes of mutual funds registered with SEBI. There can be no assurance of positive returns from following the stated investment strategy. Entry Load: Not applicable. Exit Load: QLTEF: On repurchase/redemption/switch-out within 6 months of allotment- 4%, after 6 months but within 12 months of allotment- 3%, after 12 months but within 18 months of allotment - 2%, after 18 months but within 24 months of allotment - 1%, after 24 months of allotment - Nil. QLF: Nil; QGF: Nil in case of Authorised Participants; 0.5% in case of Eligible Investors. QIF: Nil; QTSF: Nil; QEFOF: On repurchase/redemption/switch-out within 1 year from the date of allotment-1.5%. Risk Factors: All Mutual Funds and securities investments are subject to market risks including uncertainty of dividend distributions and the NAV of the schemes may go up or down depending upon the factors and forces affecting the gold and securities markets and there is no assurance or guarantee that the objectives of the scheme will be achieved. Quantum Long-Term Equity Fund, Quantum Liquid Fund, Quantum Gold Fund, Quantum Index Fund, Quantum Tax Saving Fund and Quantum Equity Fund of Funds are only the names of the schemes and does not in any manner indicate either the quality of the Schemes, their future prospects or returns. Past performance of the Sponsors and their affiliates / AMC / Mutual Fund and its Scheme(s) do not indicate the future performance of the Scheme of the Mutual Fund. Investors in the Schemes are not being offered any guaranteed / assured returns. The NAV of the units issued under the Schemes may be affected, inter-alia by changes in the interest rates, trading volumes, settlement periods, transfer procedures and performance of individual securities. The NAV will inter-alia be exposed to Price / Interest Rate Risk and Credit Risk. The investors are advised to refer to the Scheme Information Documents of QGF and QIF for full text of the 'Disclaimer Clause of NSE'. Constitution: Quantum Mutual Fund (the Fund) has been constituted as a Trust under the Indian Trusts Act, 1882. Sponsors: Quantum Advisors Private Limited. (liability of Sponsor limited to Rs. 1,00,000/-) Trustee: Quantum Trustee Company Private Limited. Investment Manager: Quantum Asset Management Company Private Limited (AMC). The Sponsor, Trustee and the Investment Manager are incorporated under the Companies Act, 1956. The past performance of the Sponsor / AMC/ Fund has no bearing on the expected performance of the scheme. Mutual Funds investments are subject to market risks. Please read the Scheme Information Document (s) / Key Information Memorandum (s) / Statement of Additional Information / Addendums carefully before investing. Scheme Information Document(s) / Key Information Memorandum(s) / Statement of Additional Information can be obtained at any of our Investor Service Centers or at the office of the AMC: - 505, Regent Chambers, 5th Floor, Nariman Point, Mumbai – 400 021 or on AMC website www.QuantumAMC.Com / www.QuantumMF.com

ANNUAL REPORT 2009-2010

BOARD OF DIRECTORS		BOARD OF DIRECTORS		
Quantum Trustee Company Private Limited (Trustee to Quantum Mutual Fund)		Quantum Asset Management Company Private Limited (Investment Manager to Quantum Mutual Fund)		
Mr. Jagdish Capoor	Chairman	Mr. Ajit Dayal	Chairman	
Mr. Hormazdiyaar Vakil	Director	Mr. Mahesh Vyas	Director	
Mr. Suresh Lulla	Director	Mr. C. Srinivasan	Director	
Mr. Satish Mehta	Director	Mr. I. V. Subramaniam	Director	

INDEX

Particulars	Page No.	Particulars	Page No.
Quantum Long-Term Equity Fund (QLTEF)		Quantum Index Fund (QIF)	
Report of the Trustees	3	Auditors Report for QIF	50
Auditors Report for QLTEF	11	Balance Sheet of QIF as at March 31, 2010	51
Balance Sheet of QLTEF as at March 31, 2010	12	Revenue Account of QIF for the year ended	
Revenue Account of QLTEF for the year ended March 31, 2010	13	March 31, 2010	
Schedules, Significant Accounting Policies & Notes to Accounts – QLTEF	14	Quantum Tax Saving Fund (QTSF)	
Quantum Liquid Fund (QLF)		Auditors Report for QTSF	63
Auditors Report for QLF	24	Balance Sheet of QTSF as at March 31, 2010	64
Balance Sheet of QLF as at March 31, 2010	25	Revenue Account of QTSF for the year ended March 31, 2010	
Revenue Account of QLF for the year ended March 31, 2010	26	Schedules, Significant Accounting Policies & Notes to Accounts - QTSF	
Schedules, Significant Accounting Policies & Notes to Accounts – QLF	27	Quantum Equity Fund of Funds (QEFOF)	
Quantum Gold Fund (QGF)		Auditors Report for QEFOF	75
Auditors Report for QGF	39	Balance Sheet of QEFOF as at March 31, 2010	0 76
Balance Sheet of QGF as at March 31, 2010	40	Revenue Account of QEFOF for the year ende March 31, 2010	
Revenue Account of QGF for the year ended March 31, 2010	41	Schedules, Significant Accounting Policies & Notes to Accounts - QEFOF	
Schedules, Significant Accounting Policies & Notes to Accounts - QGF	42	Notes to Accounts - QEPOI	

Quantum Mutual Fund

505, Regent Chambers, 5th Floor, Nariman Point, Mumbai – 400 021 Tel: 022 6144 7800

Fax: 022 2285 4318

Email: info@QuantumAMC.com; Website: www.QuantumAMC.com/www.QuantumMF.com

SPONSOR	Quantum Advisors Private Limited			
	Registered Office: 503 5th Floor,			
	Regent Chambers, Nariman Point,			
	Mumbai – 400 021.			
ASSET MANAGEMENT COMPANY	Quantum Asset Management Company Private Limited			
	Registered Office: 505, 5th Floor,			
	Regent Chambers, Nariman Point,			
	Mumbai – 400 021.			
	Tel. No.: 022-6144 7800			
	Toll Free No. 1800 22 3863			
	Website: www.QuantumAMC.com/www.QuantumMF.com			
TRUSTEE	Quantum Trustee Company Private Limited			
	Registered Office : 505, 5th Floor,			
	Regent Chambers, Nariman Point,			
	Mumbai – 400 021.			
	Tel. No. : 022-6144 7800			
REGISTRAR & TRANSFER AGENTS	Karvy Computershare Private Limited			
	Unit: Quantum Mutual Fund,			
	Karvy Plaza, # 8-2-596, Avenue 4, Street no. 1, Banjara Hills,			
	Hyderabad – 500 034, Andhra Pradesh, India.			
	Deutsche Investor Services Private Limited			
	Nirlon Knowledge Park, Block 1,			
	4th Floor, Western Express Highway			
	Goregaon (East), Mumbai – 400 063.			
CUSTODIANS	Goregaon (East), Mumbai – 400 063. Deutsche Bank AG			
CUSTODIANS	Deutsche Bank AG			
CUSTODIANS	Deutsche Bank AG Nirlon Knowledge Park, Block 1,			
CUSTODIANS	Deutsche Bank AG Nirlon Knowledge Park, Block 1, 4th Floor, Western Express Highway			
CUSTODIANS BANKER TO THE ISSUE	Deutsche Bank AG Nirlon Knowledge Park, Block 1,			
	Deutsche Bank AG Nirlon Knowledge Park, Block 1, 4th Floor, Western Express Highway Goregaon (East), Mumbai – 400 063. HDFC Bank Limited			
	Deutsche Bank AG Nirlon Knowledge Park, Block 1, 4th Floor, Western Express Highway Goregaon (East), Mumbai – 400 063. HDFC Bank Limited Manecji Wadia Bldg., Gr. Floor,			
BANKER TO THE ISSUE	Deutsche Bank AG Nirlon Knowledge Park, Block 1, 4th Floor, Western Express Highway Goregaon (East), Mumbai – 400 063. HDFC Bank Limited Manecji Wadia Bldg., Gr. Floor, Nanik Motwani Marg, Fort, Mumbai – 400 023.			
	Deutsche Bank AG Nirlon Knowledge Park, Block 1, 4th Floor, Western Express Highway Goregaon (East), Mumbai – 400 063. HDFC Bank Limited Manecji Wadia Bldg., Gr. Floor, Nanik Motwani Marg, Fort, Mumbai – 400 023. M/s Haribhakti & Co., Chartered Accountants			
BANKER TO THE ISSUE	Deutsche Bank AG Nirlon Knowledge Park, Block 1, 4th Floor, Western Express Highway Goregaon (East), Mumbai – 400 063. HDFC Bank Limited Manecji Wadia Bldg., Gr. Floor, Nanik Motwani Marg, Fort, Mumbai – 400 023.			

MUTUAL FUND Profit with Process

TRUSTEE'S REPORT TO THE UNITHOLDERS OF QUANTUM MUTUAL FUND FOR THE YEAR ENDED MARCH 31, 2010

Dear Unitholders,

We have pleasure in presenting the Fifth Annual Report of Quantum Mutual Fund along with the audited financial statements of its Schemes and Products for the year ended March 31, 2010.

Schemes of Quantum Mutual Fund

Quantum Mutual Fund launched its first scheme – the Quantum Long-Term Equity Fund – an open ended equity scheme, on February 8, 2006.

Quantum Mutual Fund has the following six schemes and products as on March 31, 2010.

Sr. No.	Scheme Name	Launch Date
1.	Quantum Long Term Equity Fund	February 8, 2006
2.	Quantum Liquid Fund	April 3, 2006
3.	Quantum Gold Fund	January 24, 2008
4.	Quantum Index Fund	June 9, 2008
5	Quantum Tax Saving Fund	December 10, 2008
6	Quantum Equity Fund of Funds	June 26, 2009

During the financial year ended March 31, 2010, Quantum Mutual Fund launched Quantum Equity Fund of Funds - an open ended equity fund of funds scheme that invests in the equity schemes of other mutual fund houses. The Quantum Equity Fund of Funds has performed well since its launch on June 26, 2009.

During the financial year ended March 31, 2010, Quantum Mutual Fund has achieved growth in assets under management.

The total assets under management as on March 31, 2010 were Rs. 98.77 Cr. as against Rs. 57.84 Cr. as on March 31, 2009, a growth of 71%.

The total number of investors has increased from 4,446 as on March 31, 2009 to 7,142 as on March 31, 2010, a growth of 61%.

PERFORMANCE, FUTURE OUTLOOK AND OPERATIONS OF THE SCHEMES AND PRODUCTS

(a) Quantum Long Term Equity Fund (QLTEF) – An Open-ended Equity Scheme

The investment objective of QLTEF is to achieve long-term capital appreciation by investing primarily in shares of companies which are typically included in the BSE 200 Index and are in a position to benefit from the anticipated growth and development of the Indian economy and its markets.

The resources of the scheme have been invested in line with the investment objective. As on March 31, 2010, the assets under management for QLTEF stood at Rs. 50.86 Cr with a total of 2,349 existing unitholders.

The performance of QLTEF as on March 31, 2010 is given below:

Period	QLTEF Returns (%)	Benchmark Returns (%)
Last 1 Year*	104.30	82.24
Last 3 Year**	18.33	11.76
Since Inception**	17.18	14.62

^{*}Absolute Returns

Benchmark Index: BSE 30 Total Return Index (TRI)

Returns are for Growth Plan

Date of Inception/ Allotment: March 13, 2006

NAV of the Quantum Long Term Equity Fund v/s Benchmark – BSE 30 TRI



Past performance may or may not be sustained in the future

^{**}Compounded Annualised Returns

(b) Quantum Liquid Fund (QLF) – An Open-ended Liquid Scheme

The investment objective of QLF is to provide optimal returns with low to moderate levels of risks, and high liquidity through judicious investments in money market and debt instruments.

The resources of the scheme have been invested in line with the investment objective. As on March 31, 2010, the assets under management of QLF stood at Rs. 27.05 Cr with a total number of 294 existing unitholders.

The performance of QLF as on March 31, 2010 is given below:

Period	QLF Returns (%)	Benchmark Returns (%)
1 month*	0.39	0.40
3 months*	0.97	0.92
6 months*	1.87	1.60
Last 1 Year*	4.35	3.69
Last 3 Year**	6.99	6.65
Since Inception**	6.99	6.52

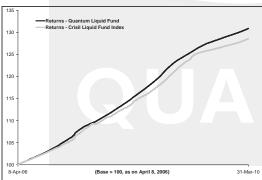
^{*}Absolute Returns

Benchmark Index: CRISIL Liquid Fund Index

Returns are for Growth Plan

Date of Inception / Allotment: April 7, 2006

NAV of the Quantum Liquid Fund v/s Benchmark - Crisil Liquid Fund Index



Past performance may or may not be sustained in the future.

(c) Quantum Index Fund (QIF) – An Open-ended Exchange Traded Fund

The investment objective of QIF is to invest in stocks of companies comprising S&P CNX Nifty Index and endeavour to achieve returns equivalent to the Nifty by "passive" investment. The scheme will be managed by replicating the Index in the same weightage as in the S&P CNX Nifty Index with the intention of minimizing the performance differences between the scheme and the S&P CNX Nifty Index in capital terms, subject to market liquidity, costs of trading, management expenses and other factors which may cause tracking error.

The resources of the scheme have been invested in line with the investment objective. As on March 31, 2010, the assets under management of QIF stood at Rs. 1.22 Cr with a total number of 338 existing unitholders.

The performance of QIF as on March 31, 2010 is given below:

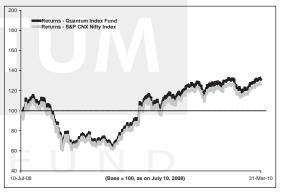
Period	QIF Returns (%)	
Last 1 year*	72.86	73.76
Since Inception**	16.99	14.39

^{*}Absolute Returns

Benchmark Index: S&P CNX Nifty Index

Date of Inception / Allotment: July 10, 2008

NAV of the Quantum Index Fund v/s Benchmark – S&P CNX Nifty Index



Past performance may or may not be sustained in the future.

^{**}Compounded Annualised Returns

^{**}Compounded Annualised Returns

(d) Quantum Gold Fund (QGF) – An Open-ended Exchange Traded Fund

The investment objective of QGF is to generate returns that are in line with the performance of gold and gold related instruments subject to tracking errors. However, investment in gold related instruments will be made if and when SEBI permits mutual funds to invest in gold related instruments. The scheme is designed to provide returns that before expenses, closely correspond to the returns provided by gold.

The resources of the scheme have been invested in line with the investment objective. As on March 31, 2010, the assets under management of QGF stood at Rs 16.74 Cr, with a total of 3,496 existing unitholders.

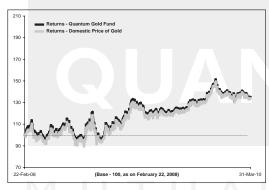
The performance of QGF as on March 31, 2010 is given below:

Period	QGF Returns (%)	Benchmark Returns (%)		
Last 1 Year*	7.22	8.30		
Since Inception**	15.37	14.87		

^{*}Absolute Returns

Benchmark Index: Domestic Price of Gold
Date of Inception/Allotment: February 22, 2008

NAV of the Quantum Gold Fund v/s Benchmark – Domestic Price of Gold



Past performance may or may not be sustained in future.

(e) Quantum Tax Saving Fund (QTSF) – An Openended Equity Linked Savings Scheme

The investment objective of the QTSF is to achieve long-term capital appreciation by investing primarily in shares of companies that will typically be included in the BSE 200 Index and are in a position to benefit from the anticipated growth and development of the Indian economy and its markets.

The resources of the scheme have been invested in line with the investment objective. As on March 31, 2010, the assets under management of QTSF stood at Rs. 1.62 Cr with a total of 464 existing unitholders.

The performance of QTSF as on March 31, 2010 is given below.

Period	QTSF Returns (%)	Benchmark Returns (%)		
Last 1 year*	91.16	82.24		
Since Inception**	66.20	60.72		

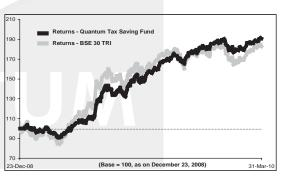
^{*}Absolute Returns

Returns are for Growth Plan

Benchmark Index: BSE 30 Total Return Index

Date of Inception / Allotment: December 23, 2008

NAV of the Quantum Tax Saving Fund v/s Benchmark – BSE 30 TRI



Past performance may or may not be sustained in the future.

^{**}Compounded Annualised Returns

^{**} Compounded Annualised Returns

(f) Quantum Equity Fund of Funds (QEFOF) – An Open-ended Equity Fund of Funds Scheme

The investment objective of QEFOF is to generate long-term capital appreciation by investing in a portfolio of open-ended diversified equity schemes of mutual funds registered with SEBI. There can be no assurance of positive returns from following the stated investment strategy

The resources of the scheme have been invested in line with the investment objective. As on March 31, 2010, the assets under management of QEFOF stood at Rs. 1.27 Cr with a total of 201 existing unitholders.

The performance of QEFOF as on March 31, 2010 is given below:

Period	QEFOF Returns (%)	Benchmark Returns (%)
Since Inception*	26.36	18.99

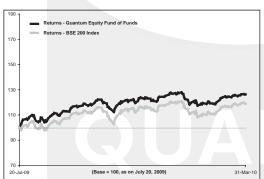
^{*}Absolute Returns

Benchmark Index: BSE 200 Index

Returns are for Growth Plan

Date of Inception / Allotment: July 20, 2009

NAV of the Quantum Equity Fund of Funds v/s Benchmark – BSE 200 Index



Past performance may or may not be sustained in the future.

Profit wit

MARKET REVIEW AND OUTLOOK

Equity Market Review and Outlook

In our Annual Report for the year ended March 31, 2009, we had suggested that the investment teams which manage the various products of Quantum Mutual Fund saw a strong case of re-rating in Indian equities. This has happened and has benefited the investors in our various equity funds.

While the previous year saw the relaxation in fiscal as well as monetary policy to offset the financial meltdown caused by the bankruptcy of Lehman Brothers, the investment teams of Quantum Mutual Fund believe that there could be a less accommodative and tighter fiscal and monetary policy over the next few years. The higher inflation numbers remain a source of concern amongst commentators, the Reserve Bank of India (RBI) has been tightening interest rates in response. However, the investment teams of Quantum Mutual Fund believe that RBI is unlikely to raise interest rates to levels that will hurt economic activity. While higher interest rates would be perceived to have some adverse implications for the stock markets, the fact is that the level of consumer confidence and corporate spending is boosting economic activity. This growth in demand should sustain economic activity even in a tightening interest rate scenario.

With a stable government at the Centre, we have seen positive moves on fiscal consolidation; this has been further helped by the recent auction of the 3G licenses that allowed the Government to pocket approximately Rs. 670 billion in license fees - 100% more than the initial expectations. India still remains in an enviable position, while the world economy continues to struggle with fiscal profligacy and monetary indiscipline.

Infrastructure is expected to remain a focus area with stable policies from the Government and investment from both, the Government and the private sector. There is a target to invest USD 500 billion in the Eleventh Five Year Plan (ending March 2012) and raise the same to USD 1 trillion in the Twelfth Five Year Plan (ending March 2017). Even if 80% of these targets are achieved, there would be an improvement in overall economic connectivity and productivity, which will benefit a number of companies and the overall equity markets.

The investment teams at Quantum Mutual Fund expect the stock markets to perform well over the next few years, supported by GDP growth rates in excess of 8% for the financial year ending March 2011. In this context, the BSE-30 Index is currently trading at about 14 times one year forward earnings. This is a reasonable multiple – the markets are neither "cheap" (as they were in March 2009) nor "expensive" (as they were in January 2008).

The key themes for India remain the powerful domestic consumption, and the potential for infrastructure and exports. While 2009 was a year of overall recovery because the stock markets were "cheap", the investment teams at Quantum Mutual Fund expect that the future performance of the stock markets could be more selective. Given the bottom-up stock selection style of the investment manager - who continues to focus on good management in good businesses with sensible valuations - the long term returns for investors in Quantum's Equity Funds should be less influenced by global uncertainties and more driven

by local opportunities and stock picking skills of the investment teams. But, to be sure, global and local risks remain and include: excessive tightening of interest rates by the RBI that could hurt India's economic growth; a sharp increase in crude oil prices that can fan more inflation; and the continuing financial problems in the western world and their financial companies which could have an indirect effect on India in many ways.

Debt Market Review and Outlook

The Reserve Bank of India (RBI) continued with its low interest rates and excess liquidity strategy - easy monetary policy - for the better part of the year ended March 31, 2010. The investment team at Quantum Mutual Fund is of the view that excess liquidity with banks - evidenced by bids under RBIs Liquidity Adjustment Facility - averaged well over Rs. 1 trillion, thus helping keep short term interest rates (up to 1 year) very low at around 4%. According to the investment team, the excess liquidity with banks was the result of the reductions in CRR (Cash Reserve Ratio), unwinding of stabilization bonds (MSS), high deposit growth as people continued to save, and a correspondingly low credit growth as consumption slowed down and demand for money by companies also slowed down.

The cautiousness was caused by the instability of the global financial system and the bankruptcy of Lehman Brothers in September 2008.

Fixed deposit rates for savers declined by almost 3%. However, borrowing costs for the longer term (above 5 years) increased substantially due to the higher fiscal deficit – the government put in place a series of stimulus packages to support growth and offset the negative impact of a slowing global economy.

The economy, as anticipated by the investment team, got a boost from the low interest rates and the higher government spending, and did not show any substantial decline in growth rates on an annual basis. GDP growth recovered from the lows of 5.8% for the quarter ended December 2008 to average 7.4% for the year ended March 2010. The Index of Industrial Production shifted back to double digit rates of growth. The recovery and prospect of higher growth and political stability led to rising capital inflows from Foreign Institutional Investors (FIIs) who invested USD 23 billion in the financial year. This resulted in the +83% increase in the BSE 30 Index and a 11.7% appreciation in the value of the Rupee from their year lows.

By the end of the calendar year, however, inflation began to rise sharply - especially food prices - and the RBI began to reverse from it's earlier "easy liquidity policy" by hiking the CRR in January 2010 and subsequently raising interest rates in March 2010. This, the investment team believes, is only a process of normalization of interest rates and not a danger signal.

Looking ahead to the financial year ended March 2011, the investment team expects GDP growth of around 7.5% despite the expected further increase in interest rates by the RBI as it firmly steps in to manage inflationary expectations. Short term interest rates are likely to increase as overall demand for money in a growing economy removes the excess liquidity we saw in the past 18 months. The long term interest rates could also increase by 0.5% to 1.0% as the government's borrowing programme

kicks in. But none of this is a cause of worry – according to the investment team - and, in fact, when the 10 year government bond interest rate increases to 8% that would be an attractive opportunity to lock in your deposits and excess savings with a long-term perspective.

Our investment team also highlights the risks inherent in buying supposedly safe fixed income instruments. A higher interest rate may lead to a "loss" in a portfolio which has invested in long term bonds at lower interest rates. Given the expected changes in mark-to-market valuations for mutual funds investing in CP/CDs, the investment team believes that risk-averse investors looking for safety of their capital, should invest their short term cash surplus in liquid funds (investment horizon of less than 90 days) because higher interest rates are likely to have a lower impact on the value of a more liquid, "short-duration" portfolio. Liquid funds invest for the short term and can reinvest money at higher interest rates very quickly.

Overall, inflation, fiscal deficit and crude oil prices remain the key 'indicators' to monitor from a domestic and global macro economic stand point. Any adverse global development will affect risk appetite and the flow of foreign capital which, in turn, will impact the asset prices and the value of the Indian Rupee. But these are all short term worries and, with an economy driven largely by domestic demand, India should do well in the long run even in an uncertain world.

Gold Market Review and Outlook

The price of gold continued to scale higher, registering its ninth consecutive yearly gain in 2009. After 2008's roller-coaster, this year was one of fairly consistent gains for gold which, according to the investment team, is favored as a hedge against economic uncertainties.

Gold prices scaled above the USD 1,200 per ounce level setting record highs on a combination of renewed central bank buying interest (India bought 200 tonnes of gold from the IMF in October, 2009 for USD 6.7 billion i.e. an average price of USD 1,045 per ounce), Worries over the debasement of paper currencies, and fears of long-term inflation due to the massive economic stimulus programs undertaken by the beleaguered Western countries. Investor interest continues to remain highly robust

The "economic recovery" witnessed in the western world, did seduce risk-taking investors back to the world of equities and commodities. Now, with the sovereign crisis erupting in Greece, the solvency of governments is again being questioned, giving gold a new boost. The investment team suggests that they are seeing signs of risk aversion with investors more cautious on equities (buying less) and moving into safer assets. Gold has been a beneficiary with increased demand for coins, bars and exchange traded funds.

Despite the strength of the dollar against the Euro and the UK Pound, gold has climbed to record levels. Some argue that gold is in a process of establishing itself as a monetary unit (which it was, prior to August 1971) because paper currencies are debased by policymakers of the developed nations who are aggressively keeping their printing presses humming to churn out more

QUANTUM MUTUAL FUND

currency notes, with no backing of gold.

Going forward, the investment team suggests that investor demand is likely to remain robust in light of these global uncertainties. Further buying by the central banks of China, Russia, and India could help boost confidence in gold. Jewellery demand will pick up as buyers adjust to higher prices and any declines could see better demand from this sector. Scrap sales may be unknown as some potential sellers may wish to see higher prices to encourage them to part with their existing stock of gold. Sales by central banks are also likely to remain subdued.

To sum it up, the investment team concludes that macroeconomic and supply demand factors are all supportive of higher prices. Given the current uncertainty and dwindling faith in fiat paper currencies, investments in gold may increase. They reiterate their view that owning some gold is a sensible hedge in a world busy with printing paper money.

2. BRIEF BACKGROUND OF SPONSOR, TRUST, TRUSTEE COMPANY AND ASSET MANAGEMENT COMPANY

A. SPONSOR

Quantum Mutual Fund is sponsored by Quantum Advisors Private Limited. The Sponsor is the Settlor of the Mutual Fund Trust. The Sponsor has entrusted a sum of Rs.1,00,000 to the Trustee as the initial contribution towards the corpus of the Mutual Fund. The Sponsor is a SEBI Registered Portfolio Manager engaged in the business of rendering Portfolio Management and Advisory Services. The Sponsor has been in the business of providing equity research, investment advisory services and managing portfolio of securities since 1990.

B. QUANTUM MUTUAL FUND

Quantum Mutual Fund (Fund) has been constituted as a trust in accordance with the provisions of the Indian Trusts Act, 1882, as per the terms of the Trust Deed dated October 7, 2005 with Quantum Advisors Private Limited as the Sponsor/Settlor and Quantum Trustee Company Private Limited, as the Trustee. The Trust Deed has been registered under the Indian Registration Act, 1908. The Trustee has entered into an Investment Management Agreement dated October 7, 2005 with Quantum Asset Management Company Private Limited to function as the Investment Manager for all the Schemes of Quantum Mutual Fund. Quantum Mutual Fund was registered with SEBI on December 2, 2005.

C. QUANTUM TRUSTEE COMPANY PRIVATE LIMITED

Quantum Trustee Company Private Limited (Trustee) is the exclusive owner of the Trust Fund and holds the same in trust for the benefit of the Unitholders. The Trustee has been discharging its duties and carrying out the responsibilities as provided in the SEBI (Mutual Funds) Regulations, 1996 (Regulations) and the Trust Deed. The Trustee seeks to ensure

that Quantum Mutual Fund and the schemes and products floated thereunder are managed by Quantum Asset Management Company Private Limited in accordance with the Trust Deed, the Regulations, directions and guidelines issued by SEBI, the Stock Exchanges, the Association of Mutual Funds in India and other regulatory agencies.

D. QUANTUM ASSET MANAGEMENT COMPANY PRIVATE LIMITED

Quantum Asset Management Company Private Limited (AMC) is a private limited company incorporated under the Companies Act, 1956 on September 19, 2005. The AMC has been appointed as the Investment Manager of Quantum Mutual Fund by the Trustee vide Investment Management Agreement dated October 7, 2005, executed between Quantum Trustee Company Private Limited and the AMC. The AMC was approved by SEBI vide its letter dated December 5, 2005 to act as an Asset Management Company for Quantum Mutual Fund.

3. SIGNIFICANT ACCOUNTING POLICIES:

The Significant Accounting Policies form part of the 'Notes to the Accounts' annexed with the Balance Sheet of the Schemes. The Accounting Policies are in accordance with the Securities Exchange Board of India (Mutual Funds) Regulations, 1996.

4. UNCLAIMED DIVIDENDS & REDEMPTIONS:

There are no unclaimed dividends and redemption proceeds for the year ended March 31, 2010.

5. DIRECT MARKETING – the only fund house in India to follow this path for the benefit of its investors.

Quantum Mutual Fund is dedicated to servicing its investors and continues to adopt a unique method of directly marketing its products and schemes through the internet and other cost-effective means, and does not use the traditional distributor led marketing approach. By dealing directly with the investor and adopting a low-cost marketing approach, Quantum Mutual Fund saves money for its investors by eliminating commissions, and minimizing other expenses, that are normally borne by investors. The benefits of these low costs have become visible and well publicized in the press and media over the past few years. As a result of our unique approach there is no "wastage" of your money and the maximum proportion of the amount subscribed by our investors gets invested in the markets.

Our focus on direct marketing remains on the Quantum Long Term Equity Fund. A micro-site has been dedicated to the fund (www.QuantumEquityDirect.com) with a link to the main Quantum AMC website (www.QuantumAMC.com).

Quantum Equity Direct is the newsletter that goes out to our investor base, which contains a section on investor

ANNUAL REPORT 2009-2010

education followed by 'Subbu's Solutions', a section where Mr. I. V. Subramaniam, Director of the AMC, answers investor queries on mutual fund investing.

Going forward, we would focus on the internet, investor education and content syndication with relevant websites in order to increase our investor base.

As Trustees we are proud of the fact that Quantum Mutual Fund is the first - and still the only - mutual fund house in the industry that exclusively follows this unique direct marketing approach for which we have received encouraging media coverage and appreciation for our efforts to collect assets without appointing intermediaries.

6. INVESTOR SERVICES

Quantum Mutual Fund's initiative to continuously educate the general investor community and to consider the interest of the investor paramount has been appreciated.

At Quantum Mutual Fund, the marketing team's constant endeavor is to educate and update the investor and to offer investors added convenience through the effective use of technology. With the objective of making the investing experience with Quantum a satisfying one, we provide investors with various facilities, such as:

(a) ONLINE INVESTMENT

Our website www.QuantumAMC.com provides various online tools that facilitate ease of usage, and our online investment facility (https://lnvest.QuantumAMC.com/OnlineNew/) aims to make the investment process simpler and easier for the investor.

(b) ELECTRONIC CLEARING SYSTEM (ECS)

Investors can invest in the schemes through the Systematic Investment Plan (SIP) route via ECS. Through this facility of an SIP investment, the investor can place a one-time debit instruction with his bank and does not need to issue post-dated cheques for every SIP investment

(c) DIRECT CREDIT FACILITY

The Fund also provides Direct Credit facility (for direct credit of redemption and dividend proceeds) to investors whose banks use RBI's NEFT or RTGS platforms.

7. INVESTOR SERVICE CENTRES

The Fund has designated 212 branches of Karvy Computershare Private Limited to act as its Investor Service Centers / Collection Centers. These branches are located in various Tier I & II cities across India.

8. STATUTORY INFORMATION

(a) Quantum Advisors Private Limited (the Sponsor) is not responsible or liable for any loss resulting from the operation of the Schemes of the Fund beyond their initial contribution (to the extent contributed) of Rs. 1,00,000 for setting of the Fund, and such other accretions / additions to the same.

- (b) The price and redemption value of the units and income from them, can go up as well as down on account of fluctuations in the market value of its underlying investments.
- (c) The entire Annual Report shall be disclosed on the website (www.QuantumAMC.com and www. QuantumMF.com) and shall be available for inspection at the office of Quantum Mutual Fund. Present and prospective unitholders can obtain a copy of the Trust Deed, the Annual Report of the Fund / AMC at a price.

9. LIABILITIES AND RESPONSIBILITIES OF TRUSTEES AND SPONSOR

The main responsibility of the Trustees is to safeguard the interests of the unitholders and inter-alia ensure that Quantum Asset Management Company Private Limited (AMC) functions in the interest of the investors, and in accordance with the Securities and Exchange Board of India (Mutual Funds) Regulations, 1996, the provisions of the Trust Deed and the Scheme Information Document of the scheme. From the information provided to the Quantum Trustee Company Private Limited and the reviews it has undertaken, the Directors of the Trustee Company believe that the AMC has been conducting the operations of Quantum Mutual Fund in the interest of the unitholders and in accordance with the applicable regulatory requirements.

10. DISCLOSURE OF INVESTOR COMPLAINTS

The details of redressal of complaints received against the Fund during the financial year 2009-10 is attached as Annexure A.

11. ACKNOWLEDGEMENT

The Directors of the Trustee Company wish to thank the growing number of investors, the Securities and Exchange Board of India, the Association of Mutual Funds in India, Investor Service Centers, Registrar and Transfer Agents, Custodian, and our Bankers. We would also like to thank the employees of Quantum Asset Management Company Private Limited who have defied the traditional business practices of the mutual fund business and have charted out a long and tireless journey as they seek to build a low-cost mutual fund platform for simple, sensible, long-term investing. We look forward to their continuous support.

For and on behalf of the Board of Directors of Quantum Trustee Company Private Limited

sd/-

Date: July 23, 2010

Place: Mumbai

Jagdish Capoor
Chairman

Annexure A

Redressal of complaints received against Quantum Mutual Fund during 2009-10

No. of Folios: 7142

Complaint	Type of Complaint#	(a) No of					Action	on (a) and (b)				
code	Complaints Pending					Non Actionable*	Pend	Pending				
		at the beginning of the Year	received during the year	Within 30 Days	30-60 days	60-180 days	Beyond 180 days		0-3 Months	3-6 months	6-9 months	9-12 months
IA	Non receipt of Dividend on Units	0	0	0	0	0	0	0	0	0	0	0
I B	Interest on delayed payment of dividend	0	0	0	0	0	0	0	0	0	0	0
IC	Non receipt of Redemption Proceeds	0	1	1	0	0	0	0	0	0	0	0
ID	Interest on delayed payment of Redemption	0	0	0	0	0	0	0	0	0	0	0
II A	Non receipt of Statement of Account/Unit Certificate	0	2	2	0	0	0	0	0	0	0	0
II B	Discrepancy in Statement of Account	0	35	35	0	0	0	0	0	0	0	0
II C	Non receipt of Annual Report/ Abridged Summary	0	0	0	0	0	0	0	0	0	0	0
III A	Wrong Switch between Schemes	0	0	0	0	0	0	0	0	0	0	0
III B	Unauthorized switch between Schemes	0	0	0	0	0	0	0	0	0	0	0
III C	Deviation from Scheme attributes	0	0	0	0	0	0	0	0	0	0	0
III D	Wrong or excess charges/load	0	0	0	0	0	0	0	0	0	0	0
III E	Non updation of changes viz. address, PAN, bank details, nomination, etc	0	2	2	0	0	0	0	0	0	0	0
IV	Others	0	27	27	0	0	0	0	0	0	0	0
Total		0	67	67	0	0	0	0	0	0	0	0

^{# -} including against its authorized persons / distributors / employees etc.

MUTUAL FUND Profit with Process

^{*} Non-actionable – means the compliant that are incomplete / outside the scope of the Mutual Fund.

AUDITORS' REPORT

TO

THE BOARD OF TRUSTEES OF

QUANTUM MUTUAL FUND

We have audited the attached Balance Sheet of the "Quantum Long Term Equity Fund" of Quantum Mutual Fund as at March 31, 2010 and the Revenue Account for the year ended on that date which we have signed under reference to this report. These financial statements are the responsibility of the Management of the Trustees and Asset Management companies. Our responsibility is to express an opinion on these financial statements based on our audit.

We conducted our audit in accordance with auditing standards generally accepted in India. Those standards require that we plan and perform the audit to obtain reasonable assurance about whether the financial statements are free of material misstatements. An audit includes examining, on a test basis, evidence supporting the amounts and disclosures in the financial statements. An audit also includes assessing the accounting principles used and significant estimates made by the management, as well as evaluating the overall financial statement presentation. We believe that our audit provides a reasonable basis for our opinion.

We report that:

- 1 We have obtained all the information and explanations, which to the best of our knowledge and belief were necessary for the purpose of our audit.
- 2 The Balance Sheet and the Revenue Account dealt with by this report are in agreement with the books of account of the scheme.
- In our opinion, the valuation methods for non-traded securities are fair and reasonable and are in accordance with the guidelines for valuation issued by SEBI, under the regulation.
- In our opinion, the Balance Sheet and the Revenue Account dealt with by this report have been prepared in accordance with the Accounting Policies and Standards as specified in the Ninth Schedule of the SEBI (Mutual Funds) Regulations, 1996 as amended up to date.
- In our opinion, and to the best of our information and according to the explanations given to us, the said financial statements give the information required by the SEBI (Mutual Funds) Regulations, 1996 as applicable and give a true and fair view in conformity with the accounting principles generally accepted in India:
 - i) in the case of the Balance Sheet, of the state of affairs of the Scheme as at March 31, 2010; and
 - ii) in the case of the Revenue Account, of the surplus of the Scheme for the year ended on that date

For HARIBHAKTI & CO.

Chartered Accountants

sd/-

CHETAN DESAI

Partner

Membership No 17000

Firm No 103523w

Place: Mumbai Date: July 23, 2010

QUANTUM LONG-TERM EQUITY FUND BALANCE SHEET AS AT MARCH 31, 2010

	Schedule	March 31, 2010 Amount (Rs)	March 31, 2009 Amount (Rs)
LIABILITIES			
Unit Capital	'A'	267,288,169	244,501,965
Reserves and Surplus	'B'	241,891,075	(16,588,655)
Current Liabilities and Provisions	'C'	1,166,439	567,710
Total		510,345,683	228,481,020
ASSETS			
Investments	'D'	500,980,553	226,732,150
Other Current Assets	'E'	8,905,070	750,603
Deferred Revenue Expenses not written off	'F'	460,060	998,267
Total		510,345,683	228,481,020
Notes forming part of Accounts	'G'		

As per our report of even date attached

For Haribhakti & Co.

Chartered Accountants

sd/-

Chetan Desai Partner

Membership No: 17000

For Quantum Trustee Company Private Limited

Mr. Jagdish Capoor (Chairman)

Mr. Satish Mehta

(Director) sd/-

For Quantum Asset Management **Company Private Limited**

sd/-Mr. Ajit Dayal (Chairman)

sd/-Mr. I.V. Subramaniam (Director)

Mr. Jimmy A. Patel (Chief Executive Officer)

sd/-Mr. Atul Kumar (Fund Manager)

Place: Mumbai Date: July 23, 2010

QUANTUM LONG-TERM EQUITY FUND REVENUE ACCOUNT FOR THE YEAR ENDED MARCH 31, 2010

Schedule	March 31, 2010 Amount (Rs)	March 31, 2009 Amount (Rs)
INCOME		
Dividend	4,968,975	6,068,087
Interest	1,007,715	451,552
Profit on sale / redemption of investments (Other than inter scheme transfer / sale)	55,277,027	-
Load Income	269,885	905,764
Other Income	151	-
Total	61,523,753	7,425,403
EXPENSES AND LOSSES		
Loss on Sale/Redemption of Investments (Other than inter scheme transfer / sale)	9,531,140	34,437,832
Provision for depreciation in Value of Investment.	-	78,692,064
Management fees	4,483,350	3,513,371
Trustee expenses	948,580	935,860
Marketing & Selling Expenses	1,488,264	665,404
Audit fees	209,570	222,336
Custodian fees	200,208	570,796
Registrar & Transfer Agent's fees	1,451,184	1,164,446
Insurance Premium	121,422	93,634
Other operating expenses	1,079,146	582,514
Preliminary Expenses Written Off	538,207	538,209
Less: Excess of Expenditure over permissible limit recovered from AMC	(1,286,023)	-
Total	18,765,048	121,416,466
Net Surplus / (Deficit) for the period	42,758,705	(113,991,063)
APPROPRIATION ACCOUNT FOR THE YEAR ENDED MA	ARCH 31, 2010	
Net Surplus brought forward from previous year	(48,111,565)	65,879,498
Net Surplus / (Deficit) for the period	42,758,705	(113,991,063)
Transferred (to) / from Equalisation Account	5,507,413	-
Net Available Surplus	154,553	(48,111,565)
Less: Unrealised appreciation of previous year written back	-	
Add : Depreciation of previous year written back	78,692,064	-
Net Surplus / (Deficit) carried forward	78,846,617	(48,111,565)
Notes forming parts of Accounts		

As per our report of even date attached

For Quantum Trustee Company Private Limited

For Haribhakti & Co.

Chartered Accountants

sd/-

Chetan Desai

Partner

Membership No: 17000

sd/-**Mr. Jagdish Capoor**

(Chairman)

sd/-**Mr. Satish Mehta**

(Director)

sd/-

sd/-

sd/-Mr. Jimmy A. Patel sd/-**Mr. Atul Kumar**

For Quantum Asset Management Company Private Limited

Mr. Ajit Dayal (Chairman)

Mr. I.V. Subramaniam (Director)

(Chief Executive Officer)

(Fund Manager)

Place : Mumbai Date : July 23, 2010

QUANTUM LONG TERM EQUITY FUND SCHEDULES FORMING PART OF THE BALANCE SHEET AS AT MARCH 31, 2010

	Units	March 31, 2010 Amount (Rs)	Units	March 31, 2009 Amount (Rs)
SCHEDULE 'A'				
UNIT CAPITAL				
(Face Value of Rs. 10 Each)				
Unit Capital (Opening Balance)	24,450,197	244,501,965	29,292,437	292,924,370
Add: Subscription during the period	4,268,729	42,687,290	2,397,916	23,979,159
Less: Redemption during the period	1,990,109	19,901,086	7,240,156	72,401,564
Unit Capital (Closing Balance)	26,728,817	267,288,169	24,450,197	244,501,965
SCHEDULE 'B'				
RESERVES & SURPLUS				
Unit Premium				
Opening Balance		31,522,910		21,405,246
Add/(Less): Net Additions/(Deduction) during the period		15,292,553		10,117,664
Add/(Less): Transferred (to) / from Equalisation Account		(5,507,413)		
Closing Balance		41,308,050		31,522,910
Equalisation Account				
Transferred from / (to) Unit Premium Reserve		5,507,413		-
Add/(Less): Transferred (to) / from Revenue Account		(5,507,413)		
Closing Balance				
Unrealised appreciation in the value of Investments				
Opening Balance		-		21,133,769
Add:Net change during the year Less: Written Back		121,736,408 -		(21,133,769)
Appropriation Account		121,736,408		
Surplus/Deficit carried forward		78,846,617		(48,111,565)
Total Reserves & Surplus SCHEDULE 'C'		241,891,075		(16,588,655)
CURRENT LIABILITIES & PROVISIONS				
Management Fees Payable		474,173		219,394
Trustee Fees Payable		-		20,571
Audit Fees Payable		188,613		197,879
Custody Fees Payable		17,447		32,564
Registrar Fees Payable		140,382		60,983
Redemption Payble (other than Inter Scheme)		166,977		-
Units pending Allotment		-		1,000
TDS Payable		126,931		32,305
STT payable		7,806		-
Other payables		44,110		3,014
Total		1,166,439		567,710

	March 31, 2010 Amount (Rs)	March 31, 2009 Amount (Rs)
SCHEDULE 'D'		
INVESTMENTS		
Equity shares	439,470,352	217,909,128
Equity shares - Rights	-	894,000
Collateralised Borrowing & Lending Obligation	61,510,201	7,929,022
Total	500,980,553	226,732,150
SCHEDULE 'E'		
OTHER CURRENT ASSETS		
Balances with Banks in Current Account including cheques on hand	515,055	577,289
Outstanding and Accrued Income	7,960	-
Subscription Receivable (other than Inter Scheme)	641,800	33,000
Receivable from Quantum Asset Management Company Private Limited for scheme expenses	198,211	121,223
Other Current Assets	29,339	-
Sales Contract outstanding	7,512,705	-
Dividend Receivable	-	19,091
Total	8,905,070	750,603
SCHEDULE 'F'		
DEFFERED REVENUE EXPENDITURE		
(to the extent not written off or adjusted)		
Opening b/f	998,267	1,536,476
Amortised during the period	538,207	538,209
	460,060	998,267

QUANTUM

Profit with Process

QUANTUM MUTUAL FUND

SCHEDULE 'G'

Notes:

1. ORGANISATION

Quantum Long Term Equity Fund ("the Scheme") is an open-ended growth scheme of Quantum Mutual Fund and was launched on February 8, 2006. Quantum Mutual Fund has been sponsored by Quantum Advisors Private Ltd. Quantum Asset Management Company Private Limited incorporated under the Companies Act, 1956 has been appointed as the Asset Management Company. The duration of the scheme is perpetual. The Scheme closed for initial subscription on February 25, 2006 and is currently open for ongoing subscription.

In accordance with SEBI (Mutual Funds) Regulations, 1996 ('the SEBI Regulations'), the Board of Directors of Quantum Trustee Company Private Limited ('the Trustee') has appointed Quantum Asset Management Company Private Limited ('the AMC') to manage the Fund's affairs and operate its Schemes. The investment objective of the Scheme is to achieve long-term capital appreciation by investing primarily in shares of companies that will typically be included in the BSE 200 Index and are in a position to benefit from the anticipated growth and development of the Indian economy and its markets. The Scheme offers its investors a Dividend Plan and Growth Plan (collectively 'the Plans').

2. SIGNIFICANT ACCOUNTING POLICIES

(2.1) BASIS OF ACCOUNTING

The scheme maintains its books of accounts on an accrual basis. These financial statements have been prepared in accordance with the accounting policies and standards specified in the Ninth Schedule of SEBI Regulations and amendments thereto as applicable.

(2.2) INVESTMENTS

Investments are accounted on the trade date. The Scheme uses the average cost method for determining the realized gain or loss on sale of investments. In case of interest bearing securities though investments are accounted on the trade date, interest accrues from the settlement date. However, the effect of all investments traded during the financial year is recorded and reflected in the financial statements for that year. The cost of investments includes cost of acquisition, brokerage, stamp duty and any charge included in broker's brought note.

Rights/Bonus entitlements, if any, are accounted on ex-right/ex-bonus date of the principal stock exchange.

(2.3) PORTFOLIO VALUATION

Investments are stated at market / fair value at the Balance Sheet date / date of determination. The net asset value of the units of the scheme is determined separately for the units issued under the Plans in

valuing the Scheme's investments.

- I. Equity securities listed on a recognized stock exchange are valued at the last quoted closing price on National Stock Exchange of India Limited (NSE) on which the security is traded. If on a particular valuation day a security is not traded on NSE the value at which it is traded on the Bombay Stock Exchange Limited (BSE) is used. If no sale is recorded at that time the last quoted closing price of the NSE is used when it is not more than thirty days prior to the valuation date.
 - Till August 31, 2009 BSE was the primary exchange for valuation of Securities.
- II. Non traded and thinly traded equity securities including those not traded within thirty days prior to valuation date are valued at fair value as determined in good faith by the AMC under a procedure that is approved by the trustee of Quantum Mutual Fund in accordance with the provision contained in the Eight Schedule of the SEBI Regulations read with guidelines for valuation of securities for mutual funds dated September 18, 2000 and amendments thereto, as applicable, issued by the SEBI.
- III. Privately placed equity securities are valued at fair value as determined in good faith by the AMC under a procedure that is approved by the Trustee of Quantum Mutual Fund in accordance with the guidelines for valuation of unlisted equity securities for mutual fund dated May 9, 2002 issued by SEBI.
- IV. Equity Securities awaiting listing are valued at fair value as determined in good faith by AMC under a procedure that is approved by the Trustee of Quantum Mutual Fund.
 - Debt Securities listed on recognized stock exchange are valued at the last quoted closing price on the principal exchange on which the security is traded. If no sale is reported at that time such security is valued at fair value as determined in good faith by the AMC under a procedure that is approved by the Trustee of Quantum Mutual Fund.
- VI. Non traded and thinly traded debt securities are valued at fair value as determined in good faith by the AMC under a procedure that is approved by the Trustee of Quantum Mutual Fund in accordance with the provision contained in the Eight Schedule of the SEBI Regulations, as amended up to date with relevant circulars read with guidelines for valuation of securities for mutual funds dated September 18, 2000 and subsequent amendments thereto, as applicable, issued by SEBI.

- VII. Privately placed debt securities are valued at fair value as determined in good faith by AMC under a procedure that is approved by the Trustee of Quantum Mutual Fund.
- VIII. Money market instruments are valued at cost plus accrued interest, traded money market securities are valued at the yield at which they are traded on the valuation date. If no sale is reported at that time, such security is valued at the last traded price plus accretion of the difference between the face value and the last traded price. Non traded money market instruments are valued at cost plus accrued interest.
- IX. Instruments bought on 'repo' basis are valued at the resale price after deduction of applicable interest upto the date of resale.
- X. There were no investments recognized as Non-performing Assets (NPAs), as on March 31, 2010. An Investment is regarded as non-performing, if the interest and/or principal amount has not been received or remains outstanding for one quarter from the day such income or installment has fallen due.
- XI. The above policies followed by the fund as and when applicable.
- Following the issue of the guidance note on XII. accounting for investment in the financial statements of mutual funds by The Institute of Chartered Accountant of India (pursuant to the Eleventh Schedule of the Regulation and pending further clarification from SEBI) net unrealized appreciation/depreciation in the value of investments is determined separately for each category of investments. Further the change in net unrealized appreciation/ depreciation, if any between the two balance sheet dates/ date of determination is recognized in the Revenue Account. Unrealized appreciation is reduced from the distributable income at the time of distribution of income. At the end of this financial year, the balance in the revenue account including change in the net unrealised appreciation/ depreciation in the value of investments is transferred to Reserve Fund.

(2.4) INVESTMENT INCOME

Interest income is recorded on an accrual basis. In respect of interest bearing instruments income has been accrued on a day to day basis as it is earned. Where fixed income securities are acquired at premium or discount to the redemption value, such premium or discount is amortized on a straight line basis over the period of redemption. Dividend income earned by the scheme has been recognised on the date the share is quoted on an ex-dividend basis. Profit/loss on sale of investment is accounted

for in the year in which the contract for sale is entered into. The cost is calculated on the basis of weighted average cost of investment.

(2.5) EXIT LOAD INCOME

Exit Load collected from the investor is credited to the revenue account.

(2.6) NET ASSET VALUE FOR GROWTH / DIVIDEND PLANS

The net asset value of the units of the scheme is determined separately for units issued under the Growth / Dividend Plans.

For reporting the net asset value for the Plans, daily income earned, including realized and unrealized gain or loss in the value of investments and expenses incurred by the Scheme are allocated to the Plans in proportion to the value of units outstanding.

(2.7) UNIT PREMIUM RESERVE

Upon issue and redemption of units, the net premium or discount to the face value of units is adjusted against the unit premium reserve of the scheme, after an appropriate portion of the issue proceeds and redemption payout is credited or debited respectively to the income equalization reserve.

(2.8) EQUALISATION RESERVE

The purpose of Equalization Account is to maintain per unit distributable surplus so that continuing unit holders' share of distributable surplus remains unchanged on issue or redemption of units. The total distributable surplus (without considering unrealised appreciation) upto the date of issue/ redemption of units have been taken into account for the purpose of ascertaining the amount to be transferred to Equalization Account. The net balance in this account is transferred to the Revenue Account at the end of the year.

(2.9) CUSTODY FEES

Deutsche Bank provides custodial services to the scheme for which it receives custody fees.

(2.10) INVESTMENT MANAGEMENT FEES

The Scheme has paid or provided for investment management fees payable to AMC for managing the Scheme at a percentage of the average daily net asset values recorded by the Scheme, such that the investment manager fees chargeable to the Scheme does not exceeds 1.25% of the average daily net asset values recorded by the Scheme upto Rs.100 crores and 1% of the excess over Rs.100 crores. All costs, charges and expenses incurred by AMC in the administration and execution of the activities of the Scheme, except costs allowed to be charged to the Scheme under the SEBI Regulations and amendments thereto, as applicable, are on their own account for which they receive investment management fees.

QUANTUM MUTUAL FUND

(2.11)TRUSTEE FEES

Pursuant to the Trust Deed dated October 7, 2005 between Quantum Advisors Private Limited (Settlor) and the Trustee and the offer document of the scheme, the Fund is authorized to pay the Trustee a fee, for rendering service as a Trustee of the Fund.

(2.12) REGISTRAR & TRANSFER AGENT FEES

Karvy Computershare Private Limited provides registrar and share transfer services to the scheme for which it receives registrar and share transfer fees.

(2.13) INCOME TAX

No Provision for taxation has been made as the scheme qualifies as recognized mutual fund under section 10(23D) of the Income –Tax Act, 1961.

3. NOTES TO ACCOUNTS

(1) PLANS

The Scheme has two Plans - Growth Plan and Dividend Plan. A combined Balance Sheet and Revenue Account is prepared for the Scheme.

(2) VALUE OF INVESTMENT AS ON MARCH 31, 2010

The Cost and Market Value/ Fair Value of Investment as on March 31, 2010 is given below.

Sr. No.	Securities	Cost (Rs.)	Market Value (Rs.)	Cost (Rs.)	Market Value (Rs.)
		March 31, 2010		Marc	h 31, 2009
1	EQUITY	317,733,944	439,470,351	296,601,195	218,506,591
2	EQUITY-RIGHTS	-	-	894,000	296,540
3	CBLO	61,510,201	61,510,201	7,929,022	7,929,022
	TOTAL	379,244,145	500,980,552	305,424,217	226,732,153

(3) NON PERFORMING INVESTMENTS.

Type of Investment	Carrying Value Amount (Rs)	Market value Amount (Rs)	Provisions
NIL	NIL	NIL	NIL

(4) NAV

Net Asset Value (NAV per unit having a Face Value of Rs. 10/-) as on March 31, 2010

SCHEME	NAV (March 31, 2010)
Growth Plan	19.02
Dividend Plan	19.18

(5) AGGREGATE APPRECIATION AND DEPRECIATION IN THE VALUE OF INVESTMENTS

Aggregate appreciation and depreciation in value of investments as on March 31, 2010 is as follows:

Particulars	March 31, 2010	March 31, 2009
Equity Share		
Unrealised Appreciation	130,231,391.34	9,251,990.79
Unrealised Depreciation	(8,494,983.83)	(87,944,054.92)
Net Unrealised Appreciation Depreciation	121,736,407.51	(78,692,064.13)

(6) AGGREGATE VALUE OF PURCHASE AND SALE OF INVESTMENTS MADE DURING THE YEAR

Purchases (excluding Reverse repos, Call money & Fixed deposits) – Rs 145,931,156.23

- As a percentage of average daily net assets is 36.56 %

Sales / Redemptions (excluding Reverse repos, Call money & Fixed deposits) -Rs.171,438,293.99

As a percentage of average daily net assets 42.95%

(7) INCOME AND EXPENDITURE

The total income and expenditure and these amounts as a percentage of the Scheme's average daily net assets on an annualized basis are provided below:

ANNUAL REPORT 2009-2010

Income (excluding unrealized appreciation & Net off losses on sale of Investments)

- Amount Rs. 51,992,613 /-
- As a percentage of average daily net assets 13.03 %

Expenditure

- Amount Rs.86,95,702/- (Excluding preliminary expenses w/off Rs. 538,207.01)

Recurring expenses – 2.18%*
Preliminary expenses written-off – 0.13%*

Total – 2.31%*

(8) INVESTMENT MANAGEMENT FEES

Investment Management Fees has been computed on the basis of Average Daily Net Assets of the Scheme accrued on a daily basis. Average daily Net Asset is Rs. 399,111,896.45 & fees charged 1.12% Management Fees accrued during the period is Rs. 4,483,350/-

(9) AMORTISATION

Initial Issue Expenses of Rs. 0.27 Crores is being amortised over a period of 5 years.

Opening balance of Initial issue Rs. 998,267.37 expenses

Written off during the year Rs. 538,207.10
Balance carried forward to next Rs. 460,060.27

(10) CONTRACTS PENDING DELIVERY

Sale of securities by the Scheme, the deliveries of which were pending as on March 2010, amounted to Rs. 7,512,705.42 There were no contracts for Purchase pending deliveries as on March 31, 2010.

(11) MOVEMENT IN UNIT CAPITAL

Particulars	2009-10 2008-09			3-09	
Units of Rs 10 each fully paid up	Qty.	Amount	Qty.	Amount	
Growth Plan					
Opening	20,480,834.23	204,808,342.28	19,106,654.63	191,066,546.24	
Issued -during the period	3,296,593.43	32,965,934.34	1,978,849.93	19,788,499.32	
Redeemed during the period	1,589,470.81	1,5894,708.14	604,670.33	6,046,703.28	
Outstanding at end of the period	22,187,956.85	221,879,568.48	20,480,834.23	204,808,342.28	
<u>Dividend Plan</u>					
Opening	3,969,362.25	39,693,622.46	10,185,782.408	101,857,824.08	
Issued -during the period	972,135.54	9,721,355.39	419,065.96	4,190,659.59	
Redeemed during the period	400,637.81	4,006,378.08	6,635,486.12	66,354,861.21	
Outstanding at end of the period	4,540,859.98	45,408,599.77	3,969,362.25	39,693,622.46	
Grand Total					
Opening	24,450,196.48	244,501,964.74	29,292,437.04	292,924,370.32	
Issued -during the period	4,268,728.97	42,687,289.73	2,397,915.89	23,979,158.91	
Redeemed during the period	1,990,108.62	19,901,086.22	7,240,156.45	72,401,564.49	
Outstanding at end of the period	26,728,816.83	267,288,168.25	24,450,196.48	244,501,964.74	

(12) DISCLOSURE UNDER REGULATIONS 25 (8) OF THE SEBI REGULATIONS – PAYMENTS OF FEES TO ASSOCIATE COMPANIES

Quantum Long Term Equity Fund has made payment to Associate companies during the year ended March 31, 2010.

(13) INVESTMENTS IN GROUP COMPANIES

Quantum Long Term Equity Fund has made NIL investment in group companies during the year ended March 31, 2010

(14) ACCOUNTING POLICY

There is no change in the accounting policy during the year ended March 31, 2010

^{*}As a percentage of average daily net assets

(15) LARGE HOLDINGS

Unit holders holding over 25% of the Scheme's NAV is NIL as at the end of the year March 31, 2010

(16) DISCLOSURE UNDER REGULATION 25(11) OF THE SECURITY AND EXCHANGE BOARD OF INDIA (MUTUAL FUNDS) REGULATIONS, 1996 AS AMENDED - NIL

(17) SUPPLEMENTARY INVESTMENT PORTFOLIO INFORMATION AND INDUSTRYWISE CLASSIFICATION

Details of investment portfolio and industry wise classification of the Scheme's investments in each category of investments at March 31, 2010, are presented below. The industry and company exposures are stated as a percentage of the Scheme's net assets as at March 31, 2010, as well as the aggregate investments in each investment category.

Sr.	Name of Instrument	Industry	Quantity	Amount	% to	% to Net
No.	wanie of instrument	Classification	Quantity		Investment	
NO.		Classification		(NS. III Iacs)	category	Asset
	EQUITY & EQUITY RELATED				category	
a)	Listed /Awaiting listing on the Stock					
J.,	Exchange					
1	Housing Development Finance Corp Ltd	Finance	11,718.00	318.40	7.25%	
2	Tata Consultancy Services Ltd.	Software	40,294.00	314.56	7.16%	
3	Infosys Technologies Ltd.	Software	10,614.00	277.66		
4	HDFC Bank Ltd.	Banks	14,257.00	275.66	6.27%	
5	Hindustan UniLever Ltd.	Diversified	95,662.00	229.16	5.21%	
6	Crompton Greaves Ltd.	Industrial	87,206.00	227.56	5.18%	
		Capital Goods				
7	Titan Industries Ltd.	Consumer Non	11,861.00	218.31	4.97%	
		Durables				
8	Oil & Natural Gas Corporation Ltd.	Oil	17,905.00			
9	Bajaj Auto Ltd	Auto	9,630.00			
10	Zee Entertainment Enterprises Ltd	Media &	71,143.00	190.84	4.34%	
		Entertainment				
11	Indian Hotels Co. Ltd.	Hotels	184,667.00	188.82		
12	Container Corporation of India Ltd.	Transportation	14,241.00			
13	Tata Tea Ltd.	Consumer Non	18,450.00	180.60	4.11%	
		Durables				
14	Bharat Petroleum Corporation Ltd.	Petroleum	31,553.00	163.46	3.72%	
		Products				
15	Tata Steel Ltd.	Ferrous Metals	24,898.00		3.58%	
16	ING Vysya Bank Ltd.	Banks	56,293.00			
17	State Bank of India	Banks	7,353.00			
18	Cummins India Ltd.	Industrial	24,029.00	123.34	2.81%	
		Products				
19	Bharti Airtel Ltd.	Telecom -	38,877.00	121.51	2.76%	
20	Decree and I tel	Services	47.550.00	112.00	2.500/	
20	Raymond Ltd.	Textile Products	47,552.00			
21	Trent Ltd	Retailing	12,741.00			
22	3I Infotech Ltd	Software	114,811.00		2.05%	
23	PTC INDIA Ltd	Power	77,247.00			
24	Jet Airways (India) Ltd.	Transportation	11,653.00	55.96		
25	Dr. Reddys Laboratories Ltd.	Pharmaceuticals		53.18		
26	Aventis Pharma Ltd.	Pharmaceuticals	1,037.00	18.69		05.446/
1.3	TOTAL			4394.70	100.00%	86.41%
b)	Cash & Equivalent			645.45		42.000
1	CBLO / Reverse Repo Investments			615.10		12.09%
2	Net Receivable / (Payables)			76.06		1.50%
	TOTAL			691.16		13.59%
	Grand Total			5085.87		100.00%

(18) PRIOR PERIOD COMPARATIVES

Previous year's figures have been regrouped/re-arranged where appropriate.

(19) COPY OF TRUST DEED

On written request, present and prospective unit holders/investors can obtain copy of the Trust Deed, the Annual Report (at a price) and the text of the relevant scheme.

(20) BONUS

No bonus has been declared by the Scheme during the year ended March 31, 2010

(21) BORROWING

The scheme has not made any borrowing during the year ended March 31, 2010

(22) UNDERWRITING

The scheme has not undertaken any underwriting obligation during the year ended March 31, 2010

(23) DERIVATIVES

The scheme has no exposure to derivative products, foreign securities, ADR's and GDR's.

(24) ANNUAL REPORT REQUEST

The unit holders, if they so desire, may request for the annual report of AMC.

(25) SEGMENT REPORTING

As per disclosure requirement under Accounting Standard 17 on 'Segment Reporting' issued by ICAI the scheme operates only in one segment viz. to primarily generate returns, based on schemes' investment objective.

(26) CONTINGENT LIABILITIES

The Contingent Liabilities as on 31st March 2010 is NIL

(27) RELATED PARTY TRANSACTIONS

The scheme has entered into transactions with some of the following related parties. The information required in this regard in accordance with Accounting Standards 18 i.e. Related Party Disclosure issued by the ICAI and Regulation 25(8) of the SEBI Regulation is provided below:

Related party relationships

Name	Description of relationship
Quantum Advisors Private Limited	Sponsor
Quantum Asset Management Company Private Limited	Asse Management Company
Quantum Trustee Company Private Limited	Trustee
Quantum Information Services Private Limited	Associate
Helpyourngo.com India Private Limited	Associate
Equitymaster India Limited	Associate
Equitymaster Agora Research Private Limited	Associate
Personalfn Insurance Services India Limited	Associate
Mymakaan Private Limited	Associate
Menlo Oak Venture Investments	Associate
Primary Real Estate Advisors Private Limited	Associate
Primary Real Estate Advisors Limited, Mauritius	Associate
QIEF Management LLC	Associate
Principal Real Estate Investment Private Limited	Associate
Centre for Monitoring Indian Economy Private Limited	Associate
Geojit Financial Services Limited	Associate
Geojit Credits Private Limited	Associate
Soltrix India Private Limited	Associate
Quantum Equity Advisors Private Limited	Sponsor's subsidiary

Other Schemes of the Fund

Quantum Liquid Fund

Quantum Gold Fund

Quantum Index Fund

Quantum Tax Saving Fund

Quantum Equity Fund of Funds



QUANTUM MUTUAL FUND

Transaction, if any with the above mentioned related parties as defined under accounting standard 18 and Regulation 25(8) of the SEBI Regulation are provided below:

Name of the related party	Nature of transactions	Year ended March 2010	Balance as at March 31, 2010	Year ended March 2009	Balance as at March 31, 2009
Quantum Asset Management	Subscription	-	-	-	-
Company Private Limited	Redemption	-	-	-	-
	Net Assets value of investment at balance sheet date	-	48,127,530.35	-	23,557,692.3
Quantum Asset Management Company Private Limited	Management Fees	4,483,350	474,173	3,513,371	219,394
Quantum Trustee Company Private Limited	Trusteeship Fees (Inclusive of Service Tax)	9,48,580	-	935,860	20,571

Brokerage and commission paid to associates as per SEBI circular SEBI/IMD/CIR No 18/198647/2010 dated March 15, 2010.

a) Brokerage paid to Associates Companies during the last two fiscal years:-

Name of Associate Company	Nature of Association/ Nature of relation	Period covered	Value of transaction (in Rs. Cr. & % of total value of transaction of the fund)		Brokerage (Rs Cr & % of total brokerage paid by the fund)	
HDFC Securities Limited	Associate Broker	April 01, 2008 - March 31, 2009	0.27 Cr.	1.87%	0.001 Cr.	1.85%
HDFC Securities Limited	Associate Broker	April 01, 2009 - March 31, 2010	1.06 Cr.	3.35%	0.002 Cr.	3.35%

b) Commission paid to Associate Companies during the last two fiscal years:-

Name of Associate Company	Nature of Association/ Nature of relation	Period covered	Business given (Rs. Cr. & % of total business received by the fund)	Commission paid (Rs & % of total commission paid by the fund)
Quantum Information	Associate Company	April 01, 2008 -	0.30 cr. & 0.62%	Nil
Services Private Limited		March 31, 2009		
Quantum Information	Associate Company	April 01, 2009 -	0.51 cr. & 1.27%	Nil
Services Private Limited		March 31, 2010		

(28) CASH FLOW STATEMENT

As per applicability norms of Accounting Standard 3 on 'Cash Flow Statement' issued by ICAI, disclosure is not required, as the scheme turnover (revenues) is not exceeding than the applicable norms.

As per our report of even date attached

For Haribhakti & Co.

Chartered Accountants

sd/-

Chetan Desai

Partner

Membership No: 17000

For Quantum Trustee Company Private Limited

Mr. Jagdish Capoor

Mr. Satish Mehta

(Chairman)

(Director)

sd/-

sd/-

Mr. Jimmy A. Patel

sd/-**Mr. Atul Kumar**

For Quantum Asset Management Company Private Limited

Mr. Ajit Dayal (Chairman)

Mr. I.V. Subramaniam (Director)

(Chief Executive Officer)

(Fund Manager)

Place : Mumbai Date : July 23, 2010

HISTORICAL PER UNIT STATISTICS

Sr. No.	Per Unit Particulars (Rupees)	Quantum Long Term Equity Fund As on March 31, 2010	Quantum Long Term Equity Fund As on March 31, 2009	Quantum Long Term Equity Fund As on March 31, 2008
	Face Value	Rs.10/-	Rs.10/-	Rs.10/-
(a)	Net Asset Value			
i)	Growth Plan	19.02	9.31	13.72
ii)	Dividend Plan	19.18	9.39	13.71
(b)	Gross Income broken up into the following components			
i)	income other than profit on sale of investment	0.2337	0.2666	0.24
ii)	income from profit on inter-scheme sales/transfer of investments			
iii)	income from profit on sale of investment to third party	1.7115	-1.4085	2.02
iv)	transfer to revenue account from past years reserve	-	-	-
(c)	Aggregate of expenses, write-off, amortization and charges	0.3253	0.3169	0.35
(d)	Net Unrealised appreciation in value of investments	4.5545	-	0.72
(e)	Net Income per unit (excluding unrealized appreciation)	1.6199	-1.4587	1.91
(f)	i) Highest sale price per unit			
	Growth Plan	19.10	14.81	17.43
	Dividend Plan	19.26	14.80	17.43
	ii) Lowest sale price per unit			
	Growth Plan	9.40	7.98	11.04
	Dividend Plan	9.48	8.04	11.04
	iii) Highest repurchase price per unit			
	Growth Plan	18.34	14.22	16.73
	Dividend Plan	18.49	14.21	16.73
	iv) Lowest repurchase price per unit			
	Growth Plan	9.02	7.66	10.60
	Dividend Plan	9.10	7.72	10.60
	Price earning ratio	N.A	N.A	N.A
(g)	Ratio of expenses to average net assets (excluding unrealized depreciation and amortization of deferred revenue expenditure)	2.18%	2.50%	2.50%
(h)	Ratio of gross income to average daily net assets	13.02%	-0.09%	16.78%

AUDITORS' REPORT

TO

THE BOARD OF TRUSTEES OF **QUANTUM MUTUAL FUND**

We have audited the attached Balance Sheet of the "Quantum Liquid Fund" of Quantum Mutual Fund as at March 31, 2010 and the Revenue Account for the year ended on that date, which we have signed under reference to this report. These financial statements are the responsibility of the Management of the Trustees and Asset Management companies. Our responsibility is to express an opinion on these financial statements based on our audit.

We conducted our audit in accordance with auditing standards generally accepted in India. Those standards require that we plan and perform the audit to obtain reasonable assurance about whether the financial statements are free of material misstatements. An audit includes examining, on a test basis, evidence supporting the amounts and disclosures in the financial statements. An audit also includes assessing the accounting principles used and significant estimates made by the management, as well as evaluating the overall financial statement presentation. We believe that our audit provides a reasonable basis for our opinion.

We report that:

- We have obtained all the information and explanations, which to the best of our knowledge and belief were necessary for the purpose of our audit.
- 2. The Balance Sheet and the Revenue Account dealt with by this report are in agreement with the books of account of the scheme.
- In our opinion, the valuation methods for non-traded securities are fair and reasonable and are in accordance with the 3. guidelines for valuation issued by SEBI, under the regulation.
- In our opinion, the Balance Sheet and the Revenue Account dealt with by this report have been prepared in accordance with 4 the Accounting Policies and Standards as specified in the Ninth Schedule of the SEBI (Mutual Funds) Regulations, 1996 as amended up to date.
- 5. In our opinion, and to the best of our information and according to the explanations given to us, the said financial statements give the information required by the SEBI (Mutual Funds) Regulations, 1996 as applicable and give a true and fair view in conformity with the accounting principles generally accepted in India:
 - in the case of the Balance Sheet, of the state of affairs of the Scheme as at March 31, 2010; and
 - in the case of the Revenue Account, of the surplus of the Scheme for the year ended on that date

For HARIBHAKTI & CO.

Chartered Accountants

sd/-

CHETAN DESAI

Partner

Membership No 17000 Membership No 17000 Firm No 103523w

Place: Mumbai Date: July 23, 2010

QUANTUM LIQUID FUND BALANCE SHEET AS AT MARCH 31, 2010

	Schedule	March 31, 2010 Amount (Rs)	March 31, 2009 Amount (Rs)
LIABILITIES			
Unit Capital	'A'	229,278,414	226,420,385
Reserves and Surplus	'B'	41,220,427	28,546,254
Current Liabilities and Provisions	'C'	182,985	172,655
Total		270,681,826	255,139,294
ASSETS			
Investments	'D'	259,932,827	252,823,823
Deposits	'E'	10,000,000	-
Other Current Assets	'F'	748,999	2,315,471
Total		270,681,826	255,139,294

'G'

Notes forming part of Accounts

QUANTUM

As per our report of even date attached

For Haribhakti & Co.

Chartered Accountants

sd/-

Chetan Desai

Partner

Membership No: 17000

For Quantum Trustee Company Private Limited

sd/-

Mr. Jagdish Capoor (Chairman)

Mr. Satish Mehta

(Director) sd/-

sd/-Mr. I.V. Subramaniam

Mr. Jimmy A. Patel

sd/-**Mr. Arvind Chari**

(Fund Manager)

For Quantum Asset Management Company Private Limited

sd/-**Mr. Ajit Dayal** (Chairman)

(Director)

(Chief Executive Officer)

Place : Mumbai Date : July 23, 2010

QUANTUM LIQUID FUND REVENUE ACCOUNT FOR THE YEAR ENDED MARCH 31, 2010

INCOME Schedule	March 31, 2010 Amount (Rs.)	March 31, 2009 Amount (Rs.)		
Interest	4,930,524	21,405,604		
Accretion of Discount	5,090,064	-		
Profit on sale / redemption of investments (Other than inter-scheme transfer / sale)	27,304	-		
Other Income	3,940			
Total	10,051,832	21,405,604		
EXPENSES AND LOSSES				
Management fees	376,848	417,909		
Trustee expenses	27,576	-		
Audit fees	17,648	29,180		
Custodian fees	71,187	423,736		
Registrar & Transfer Agent's fees	206,982	309,376		
Insurance Premium	62,545	-		
Marketing & Selling Expenses	156,195	-		
Other operating expenses	245,741	240,979		
Less: Excess of Expenditure over permissible limit recovered from AMC	(351,351)	(340,501)		
Total	813,371	1,080,679		
Net Surplus / (Deficit) for the period	9,238,461	20,324,925		
APPROPRIATION ACCOUNT FOR THE YEAR ENDED MARCH 31, 2010				
Net Surplus brought forward from previous year	27,032,131	15,345,600		
Net Surplus / (Deficit) for the period	9,238,461	20,324,925		
Total	36,270,591	35,670,525		
Net Available Surplus				
Transferred (to) / from Equalisation Account	9,553,109	-		
Less: Dividend distributed	(3,584,978)	(6,731,653)		
Less: Tax on Dividend	(1,015,442)	(1,906,741)		
Net Surplus / (Deficit) carried forward	41,223,282	27,032,131		
Notes forming parts of Accounts G				

As per our report of even date attached

For Haribhakti & Co.

Chartered Accountants

sd/-

Chetan Desai

Partner

Membership No: 17000

For Quantum Trustee Company Private Limited

sd/-**Mr. Jagdish Capoor**

Mr. Satish Mehta

(Chairman) (Director)

sd/-

sd/-

sd/-

sd/-Ir Arvind Ch

For Quantum Asset Management Company Private Limited

Mr. Ajit Dayal (Chairman)

Mr. I.V. Subramaniam (Director)

Mr. Jimmy A. Patel (Chief Executive Officer)

Mr. Arvind Chari (Fund Manager)

Place : Mumbai Date : July 23, 2010

QUANTUM LIQUID FUND SCHEDULES FORMING PART OF THE BALANCE SHEET AS AT MARCH 31, 2010

	Units	March 31, 2010 Amount (Rs)	Units	March 31, 2009 Amount (Rs)
SCHEDULE 'A'				
UNIT CAPITAL				
(Face Value of Rs. 10 Each)				
Unit Capital (Opening Balance)	22,642,038.506	226,420,385	18,626,747.500	186,267,475
Add: Subscription during the period	29,764,647.501	297,646,475	41,455,987.506	414,559,875
Less : Redemption during the period	29,478,844.610	294,788,446	37,440,696.500	374,406,965
Unit Capital (Closing Balance)	22,927,841.397	229,278,414	22,642,038.506	226,420,385
SCHEDULE 'B'				
RESERVES & SURPLUS				
Unit Premium				
Opening Balance		1,514,123		1,891,070
Add/(Less): Net Additions/(Deduction) during period	the	8,036,042		(376,947)
Add/(Less) : Transferred (to) / from Equalisat Account	ion	(9,553,109)		
Closing Balance		(2,944)		1,514,123
Equalisation Account				
Transferred from / (to) Unit Premium Reserve		(9,553,109)		-
Add/(Less) : Transferred (to) / from Revenue Account		(9,553,109)		-
Closing Balance				
UNREALISED APPRECIATION IN THE VALUE INVESTMENTS	OF			
Opening Balance		-		-
Add : Net change during the year		89		
Appropriation Account				
Surplus/Deficit carried forward		41,223,282		27,032,131
Total Reserves & Surplus		41,220,427		28,546,254
SCHEDULE 'C'				
CURRENT LIABILITIES & PROVISIONS				
Management Fees Payable		37,617		46,050
Audit Charges Payable		12,905		22,756
Custody Fees Payable		5,877		26,515
Registrar Fees Payable		94,269		18,628
TDS Payable		19,557		8,182
Other Expense Payable		5,808		693
Dividend Tax Payable		6,952		4,831
				45,000
Units pending allotment				45,000

	Units	March 31, 2010 Amount (Rs)	Units N	/Jarch 31, 2009 Amount (Rs)
SCHEDULE 'D'				
INVESTMENTS				
Non convertible debentures		60,000,000		40,000,000
Commercial Paper		-		29,409,984
Certificate of Deposits		198,685,197		137,919,499
Treasury Bill		997,793		-
Collateralised borrowing & lending obligation		249,837		45,494,340
Total		259,932,827	_	252,823,823
SCHEDULE 'E'				
DEPOSITS				
Fixed Deposit with Schedule Banks		10,000,000		-
Total		10,000,000	_	-
SCHEDULE 'F'				
OTHER CURRENT ASSETS				
Balances with Banks in Current Account, including cheques on hand		214,985		1,328,090
Recievable from AMC		130,616		120,706
Interest Receivable		403,398		866,675
Total		748,999	_	2,315,471

QUANTUM

MUTUAL FUND
Profit with Process

SCHEDULE 'G'

Notes:

1. ORGANISATION

Quantum Liquid Fund ("the Scheme") is an open-ended liquid scheme of Quantum Mutual Fund and was launched on April 3, 2006. Quantum Mutual Fund has been Sponsored by Quantum Advisors Private Ltd. Quantum Asset Management Company Private Limited incorporated under the Companies Act, 1956 has been appointed as the Asset Management Company. The duration of the scheme is perpetual. The Scheme closed for initial subscription on April 4, 2006 and opened for ongoing subscription on April 10, 2006.

In accordance with the SEBI (Mutual Funds) Regulations, 1996 ('the SEBI Regulations'), the Board of Directors of Quantum Trustee Company Private Limited ('the Trustee') has appointed Quantum Asset Management Company Private Limited ('the AMC') to manage the Fund's affairs and operate its Schemes. The investment objective of the Scheme is to provide optimal returns with low to moderate levels of risks and high liquidity through judicious investments in money market and debt instruments. The Scheme offers its investors a Growth Plan, Monthly Dividend Payout Plan and Daily Dividend Re-investment Plan (collectively 'the Plans').

2. SIGNIFICANT ACCOUNTING POLICIES

(2.1) BASIS OF ACCOUNTING

The scheme maintains its books of accounts on an accrual basis. These financial statements have been prepared in accordance with the accounting policies and standards specified in the ninth schedule of SEBI Regulations and amendments thereto as applicable.

(2.2) INVESTMENT

Investments are accounted on the trade date. The Scheme uses the average cost method for determining the realized gain or loss on sale of investments. In case of interest bearing securities though investments are accounted on the trade date, interest accrues from the settlement date. However, the effect of all investment traded during the financial year is recorded and reflected in the financial statement for that year. The cost of investment includes cost of acquisition, brokerage, stamp duty and any charge included in broker's brought note.

(2.3) PORTFOLIO VALUATION

Investments are stated at market / fair value at the Balance Sheet date / date of determination. The net asset value of the units of the scheme is determined separately for the units issued under the Plans in valuing the Scheme's investments.

- 1. Debt securities listed on a recognized stock exchange are valued at the last quoted closing price on the principal exchange on which the security is traded. If no sale is reported at that time, such securities are valued at fair value as determined in good faith by the AMC under procedure approved by the Board of Trustee of Quantum Mutual Fund.
- 2. Non-traded and thinly traded debt securities are valued at fair value as determined by AMC under procedure approved by the Board of Trustee of Quantum Mutual Fund in accordance with the guidelines for valuation of securities for mutual funds dated September 18, 2000 and amendments thereto, as applicable, issued by SEBI.
- 3. Privately placed debt securities are valued at fair value as determined in good faith by AMC under procedures approved by the Trustee of Quantum Mutual Fund.
- 4. Money markets instruments are valued at cost plus accrued interest, traded money market security are valued at the yield at which they are traded on the valuation date. If no sale is reported at that time, such security is valued at the last traded price plus accretion of the difference between the face value and the last traded price. Non traded money market instrument are valued at cost plus accrued interest.
- 5. Instruments bought on 'repo' basis are valued at the resale price after deduction of applicable interest up to the date of resale.
- 6. There were no investments recognized as Non-performing Assets (NPAs), as on March 31, 2010. An investment is regarded as non-performing, if the interest and/or principal amount has not been received or remains outstanding for one quarter from the day such income or installment has fallen due.
- 7. The above policies are followed as and when applicable.

Following the issue of the guidance note on accounting for investment in the financial statements of mutual funds by The Institute of Chartered Accountant of India (pursuant to the Eleventh Schedule of the Regulations 1996, and pending further clarification from SEBI) net unrealized appreciation or depreciation in the value of investments is determined separately for each category of investments. Further the change in net unrealized appreciation or depreciation, if any between the two balance sheet dates/

QUANTUM MUTUAL FUND

date of determination is recognized in the Revenue Account. Unrealized appreciation is reduced from the distributable income at the time of distribution of income. At the end of this financial year, the balance in the revenue account including change in the net unrealised appreciation or depreciation in the value of investments is transferred to Reserve Fund,

(2.4) INVESTMENT INCOME

Interest income is recorded on an accrual basis. In respect of interest bearing instruments income has been accrued on a day to day basis as it is earned.

Dividend income is recognized on the ex-dividend date

Where fixed income securities are acquired at premium or discount to the redemption value, such premium or discount is amortized on a straight line basis over the period of redemption.

Profit/loss on sale of investment is accounted for in the year in which the contract for sale is entered into. The cost is calculated on the basis of weighted average cost of investment.

(2.5) NET ASSET VALUE FOR GROWTH / DIVIDEND PLANS

The net asset value of the units of the scheme is determined separately for units issued under the Growth / Dividend Plans.

For reporting the net asset value for the Plans, daily income earned, including realized and unrealized gain or loss in the value of investments and expenses incurred by the Scheme are allocated to the Plans in proportion to the value of units outstanding.

(2.6) UNIT PREMIUM RESERVE

Upon issue and redemption of units, the net premium or discount to the face value of units is adjusted against the unit premium reserve of the scheme, after an appropriate portion of the issue proceeds and redemption payout is credited or debited respectively to the income equalization reserve.

(2.7) EQUALISATION RESERVE

The purpose of Equalization Account is to maintain per unit distributable surplus so that continuing unitholders' share of distributable surplus remains unchanged on issue or redemption of units. The total distributable surplus (without considering unrealised appreciation) upto the date of issue/redemption of units have been taken into account for the purpose of ascertaining the amount to be transferred to Equalization Account. The net

balance in this account is transferred to the Revenue Account at the end of the year.

(2.8) INCOME EQUALIZATION RESERVE

The net distributable income relating to units issued/repurchased is transferred to/from income equalization reserve for determining the net surplus/deficit, transferred from/to unit premium reserve.

(2.9) CUSTODY FEES

Deutsche Bank provides custodial services to the scheme for which it receives custody fees.

(2.10) INVESTMENT MANAGEMENT FEES

The Scheme has paid or provided for investment management fees payable to Quantum Asset Management Company Private Limited for managing the Scheme at a percentage of the average daily net asset values recorded by the Scheme, such that the investment manager fees chargeable to the Scheme does not exceeds 1.25% of the average daily net asset values recorded by the Scheme upto Rs.100 crores and 1% of the excess over Rs.100 crores. All costs, charges and expenses incurred by Quantum Asset Management Company Private Limited in the administration and execution of the activities of the Scheme, except costs allowed to be charged to the Scheme under the Securities and Exchange Board of India (Mutual Fund) Regulation, 1996 and amendments thereto, as applicable, are on their own account for which they receive investment management fees.

(2.11) REGISTRAR & TRANSFER AGENT FEES

Karvy Computershare Private Limited provides registrar and share transfer services to the scheme for which it receives registrar and share transfer fees.

(2.12) INCOME TAX

No Provision for taxation has been made as the scheme qualifies as a recognized mutual fund under section 10(23D) of the Income –Tax Act, 1961.

3. NOTES TO ACCOUNTS

(1) PLANS

The scheme has three Plans: Growth Plan, Daily Dividend Re-Investment Plan and Monthly Dividend Payout Plan. A Combined Balance Sheet and Revenue Account are prepared for the Scheme.

(2) VALUE OF INVESTMENT AS ON MARCH 31, 2010

The Cost and Market Value/Fair Value of Investment as on March 31, 2010 is given below:

SR. NO.	SECURITIES	COST (Rs.)	MARKET VALUE (Rs).	COST (Rs.)	MARKET VALUE (Rs).
		March 31, 2010		March 31, 2009	
1.	Debt and Money Market Instruments	268,967,200.00	269,682,989.98	207,329,483.00	207,329,483.00
2.	Repo/CBLO	249,837.44	249,837.44	45,494,339.80	45,494,339.80
	TOTAL	269,217,037.44	269,932,827.42	252,823,822.80	252,823,822.80

(3) NON PERFORMING INVESTMENTS

Type of Investments Carrying Value Amount (Rs.)		Market value Amount (Rs.)	Provisions	
NIL	NIL	NIL	NIL	

(4) NAV

Net Asset Value (NAV) per unit having a Face Value of Rs. 10/- as on March 31, 2010

SCHEME	NAV (March 31, 2010)
Growth Plan	13.0919
Daily Dividend Reinvestment Plan	10.0000
Monthly Dividend Payout Plan	10.0078

(5) AGGREGATE APPRECIATION AND DEPRECIATION IN THE VALUE OF INVESTMENTS

Aggregate appreciation and depreciation in value of investments is Rs. 89/-

(6) AGGREGATE VALUE OF PURCHASE AND SALE OF INVESTMENTS

Purchases (excluding Reverse repos, Call money & Fixed deposits)

- Rs 2,088,807,650/-

- As a percentage of average daily net assets is 957.03%

Sales / Redemptions (excluding Reverse repos, Call money & Fixed deposits)

- Rs 1,439,933,350/-

- As a percentage of average daily net assets 659.74%

(7) INCOME AND EXPENDITURE

The total income and expenditure and these amounts as a percentage of the Scheme's average daily net assets on an annualized basis are provided below:

Income

- Amount Rs. 10,051,832 /-

 As a percentage of average daily net assets

4.61%

Expenditure

- Amount Rs. 813,371 /-

- As a percentage of average daily net assets

0.37%

(8) INVESTMENT MANAGEMENT FEES

Investment Management Fees has been computed on the basis of Average Daily Net Asset of the Scheme accrued on a daily basis. Average daily Net Asset is Rs. 218,258,868.90 & fees charged 0.17%. Management Fees accrued during the period is Rs. 376,848 /-

(9) CONTRACTS PENDING DELIVERIES

There were no contracts for sale or purchase pending deliveries as on March 31, 2010

(10) MOVEMENT IN UNIT CAPITAL

Particulars	2009-10		2008-09	
Units of Rs 10/- each fully paid up	Qty.	Amount	Qty.	Amount
Growth Plan				
Opening	11,206,735.98	112,067,359.86	11,334,058.29	113,340,582.94
Issued during the year	13,496,355.36	139,463,553.56	28,026,374.24	280,263,742.43
Redeemed during the year	11,823,640.85	118,236,408.48	28,153,696.55	281,536,965.51
Outstanding at end of year	13,329,450.49	133,294,504.94	11,206,735.98	112,067,359.86
Daily Dividend Reinvestment Plan				
Opening	10,151,056.21	101,510,562.09	7,121,729.96	71,217,299.56
Issued during the year	12,038,579.71	120,385,797.10	11,796,356.97	117,963,569.68
Redeemed during the year	13,445,678.18	134,456,781.78	8,767,030.72	87,670,307.15
Outstanding at end of year	8,743,957.74	87,439,577.41	10,151,056.21	101,510,562.09
Monthly Dividend Payout Plan				
Opening	1,284,246.30	12,842,462.95	170,959.23	1,709,592.20
Issued during the year	3,779,712.44	37,797,124.35	1,633,256.30	16,332,562.95
Redeemed during the period	4,209,525.58	42,095,255.84	519,969.23	5,199,692.30
Outstanding at end of period	854,433.14	8,544,331.36	1,284,246.30	12,842,462.95
Grand Total				
Outstanding at the beginning				
opening	22,642,038.49	226,420,384.84	18,626,747.48	186,267,474.70
Issued during the year	29,764,647.50	297,646,475.01	41,455,987.51	414,559,875.10
Redeemed during the period	29,478,844.61	294,788,446.10	37,440,696.50	37,440,696.96
Outstanding at end of period	22,927,841.37	229,278,413.71	22,642,038.49	226,420,384.84

(11) DISCLOSURE UNDER REGULATIONS 25 (8) OF THE SEBI REGULATIONS – PAYMENTS OF FEES TO ASSOCIATE COMPANIES

Quantum Liquid Fund has made NIL payment to Associate companies during the year ended March 31, 2010

(12) INVESTMENTS IN GROUP COMPANIES

Quantum Liquid Fund has made Nil investment in group companies during the year ended March 31, 2010

(13) LARGE HOLDINGS

Unit holders holding over 25% of the Scheme's NAV is NIL as at the end of the year March 31, 2010

(14) DISCLOSURE UNDER REGULATION 25(11) OF THE SECURITIES AND EXCHANGE BOARD OF INDIA (MUTUAL FUNDS) REGULATIONS, 1996 AS AMENDED

Company which has invested	Scheme in which companies have invested more than 5% of the net asset	Scheme which have invested	Asset Type	Aggregate cost of acquisition during the period ended March 31, 2010 (Rs. In Lacs)	Outstanding as at March 31, 2010 at Fair/ Market Value (Rs. In Lacs)
Housing Development Finance Corporation Ltd.	QLF	QLTEF	Equity Shares	87.93	318.40
Housing Development Finance Corporation Ltd.	QLF	QIF	Equity Shares	3.61	5.52
Housing Development Finance Corporation Ltd.	QLF	QTSF	Equity Shares	4.57	8.59

^{*}period prescribe under Regulation 25(11) is the period starting one year before and ending one year after the date of investment made in the Schemes by the Investor Company.

HDFC is the largest home finance company and also the most efficient with perceived benefits from its investments in HDFC AMC, HDFC Standard Life Insurance & HDFC ERGO General Insurance.

The above company is not associated with the sponsor or the AMC.

(15) SUPPLEMENTARY INVESTMENT PORTFOLIO INFORMATION AND INDUSTRYWISE CLASSIFICATION

Details of investment portfolio and industry wise classification of the Scheme's investments in each category of investments at March 31, 2010, are presented below. The industry and company exposures are stated as a percentage of the Scheme's net assets as at March 31, 2010, as well as the aggregate investments in each investment category.

Sr. No.		Name of Investment	Industry Classification	Rating	Market Value (Rs Lakhs)	% to Net Asset	% to Category
(A)		SHORT TERM DEBT INSTRUMENTS (FLOATING)					
		Unlisted/Privately placed instruments			NIL	NIL	NIL
		Total (A)			NIL	NIL	NIL
(B)		SHORT TERM DEBT INSTRUMENTS (FIXED)					
	1	5.10% Kotak Mahindra Prime Ltd NCD (MD 19/04/2010) *	Diversified Financial Services	P1+	300	11.09%	50%
	2	6.5% SREI Equipment Finance Ltd NCD (MD 28/05/2010) *	Diversified Financial Services	PR1+	300	11.09%	50%
		Total (B)			600	22.18%	100%
(C)		MONEY MARKET INSTRUMENTS					
	1	Bank of India CD (MD 07/04/2010) *	Bank	P1+	499.62	18.47%	24.99%
	2	Oriental Bank of Commerce Ltd CD (MD 03/05/2010) *	Bank	P1+	497.64	18.40%	24.89%
	3	Corporation Bank CD (MD 07/06/2010) *	Bank	P1+	495.18	18.31%	24.77%
	4	State Bank of Bikaner & Jaipur CD (MD 21/06/2010) *	Bank	P1+	494.41	18.28%	24.73%
	5	91 Days T-bills (MD 23/04/2010)	Sovereign		9.98	0.37%	0.50%
	6	CBLO/REVERSE REPO *			2.50	0.09%	0.12%
		Total (C)			1999.33	73.92%	100.00%

Sr. No.	Name of Investment	Industry Classification	Rating	Market Value (Rs Lakhs)	% to Net Asset	% to Category
(D)	FIXED DEPOSITS					
	5.65% Yes Bank Ltd FD (MD 29/06/2010) *	Bank		100.00	3.70%	100%
	Total (D)			100.00	3.70%	100%
(E)	NET RECEIVABLES					
	Net Receivable / (Payables)			5.57%	0.21%	
	Total (E)			5.57%	0.21%	
	Grand Total			2704.90	100.00%	

^{*} Denotes Non-Traded Securities.

(16) ACCOUNTING POLICY

There is no change in the accounting policy during the year ended March 31, 2010

(17) PRIOR PERIOD COMPARATIVES

Previous year's figures have been regrouped/re-arranged where appropriate.

(18) COPY OF TRUST DEED

On written request, present and prospective unit holder/investors can obtain copy of the trust Deed, the Annual Report (at a price) and the text of the relevant scheme.

(19) BONUS

No bonus has been declared by the Scheme during the year ended March 31, 2010

(20) INITIAL ISSUE EXPENSES

No initial Issue Expenses were charged to the Quantum Liquid Fund

(21) BORROWING

The scheme has not made any borrowing during the year March 31, 2010

(22) UNDERWRITING

The scheme has not undertaken any underwriting obligation during the year ended March 31, 2010

(23) DERIVATIVES

The scheme has no exposure to derivative products, foreign securities, ADR and GDR.

(24) ANNUAL REPORT REQUEST

The unit holders, if they so desire, may request for the annual report of the AMC.

(25) SEGMENT REPORTING

As per disclosure requirement under Accounting Standard 17 on 'Segment Reporting' issued by ICAI the scheme operates only in one segment viz. to primarily generate returns, based on schemes' investment objective.

(26) CONTINGENT LIABILITIES

The Contingent Liabilities as on 31st March 2010 is NIL

(27) RELATED PARTY TRANSACTIONS

The scheme has entered into transactions with various related parties. The information required in this regard in accordance with Accounting Standards 18 i.e. Related Party Disclosure issued by the ICAI and Regulation 25(8) of the SEBI Regulation is provided below.

Related party relationships

Name	Description of relationship
Quantum Advisors Private Limited	Sponsor
Quantum Asset Management Company Private Limited	Asset Management Company
Quantum Trustee Company Private Limited	Trustee
Quantum Information Services Private Limited	Associate
Helpyourngo.com India Private Limited	Associate
Equitymaster India Limited	Associate
Equitymaster Agora Research Private Limited	Associate
Personalfn Insurance Services India Limited	Associate
Mymakaan Private Limited	Associate
Menlo Oak Venture Investments	Associate
Primary Real Estate Advisors Private Limited	Associate
Primary Real Estate Advisors Limited, Mauritius	Associate
QIEF Management LLC	Associate
Principal Real Estate Investment Private Limited	Associate
Centre for Monitoring Indian Economy Private Limited	Associate
Geojit Financial Services Limited	Associate
Geojit Credits Private Limited	Associate
Soltrix India Private Limited	Associate
Quantum Equity Advisors Private Limited	Sponsor's subsidiary

Other Schemes of the Fund:

Quantum Long Term Equity Fund

Quantum Tax Saving Fund

Quantum Gold Fund

Quantum Equity Fund of Funds

Quantum Index Fund

MUTUAL FUND Profit with Process

QUANTUM MUTUAL FUND

Transaction, if any with the above mentioned related parties as defined under Accounting standard 18 and Regulation 25(8) of the SEBI Regulations are provided below:

Name of the related party	Nature of transactions	Year ended March 2010	Balance as at March 31, 2010	Year ended March 2009	Balance as at March 31, 2009
Quantum Advisors Private	Subscription	34,955,219.82	-	6,450,000.00	-
Limited	Redemption	15,850,000.00	-	17,475,000.00	-
	Net Assets value of investment at balance sheet date	-	19,325,595.00	-	222,362.12
Quantum Asset	Subscription	53,900,000.00	-	93,100,000.00	-
Management Company	Redemption	71,200,000.00	-	92,800,000.00	-
Private Limited	Net Assets value of investment at balance sheet date		60,528,207.00		75,902,401.49
Quantum Long Term	Subscription	-	-	2,500,000.00	-
Equity Fund	Redemption	-	-	6,646,582.57	-
	Net Assets value of investment at balance sheet date		-		-
Quantum Information	Subscription	12,660,662.00	-	28,400,000.00	-
Services Private Limited	Redemption	18,400,000.00	-	15,100,000.00	-
	Net Assets value of investment at balance sheet date		13,178,036.00		18,917,373.45
Equitymaster Agora	Subscription	18,900,000.00	-	14,997,412.40	-
Research Private Ltd.	Redemption	8,100,000.00	-	24,597,412.40	-
	Net Assets value of investment at balance sheet date	-	25,624,833.00	-	14,200,017.65
Primary Real Estate	Subscription	15,359,066.08	-	15,300,000.00	-
Advisors Private Limited	Redemption	15,350,000.00	-	14,400,000.00	-
	Net Assets value of investment at balance sheet date	-	2,421,120.00	-	2,412,053.96
Centre for Monitoring	Subscription	72,500,000.00	-	83,000,000	-
Indian Economy Private	Redemption	35,600,739.81	-	104,000,000	-
Limited	Net Assets value of investment at balance sheet date	-	62,862,701.8	-	25,472,429
Quantum Index Fund	Subscription	110,000.00	-	160,000.00	-
	Redemption	111,373.42	-	160,966.58	-
	Net Assets value of investment at balance sheet date	-	-	-	-
Quantum Gold Fund	Subscription	220,000.00	-	-	-
	Redemption	221,331.37	-	-	-
	Net Assets value of investment at F date	-	-	-	-
Quantum Asset Management Company Private Limited	Management Fees	3,76,848.00	37,617.00	417,909.00	46,050.00
Quantum Trustee Company Private Limited	Trusteeship Fees (inclusive of Service Tax)	27,576.00	-	-	-

Brokerage and commission paid to associates as per SEBI circular SEBI/IMD/CIR No 18/198647/2010 dated March 15, 2010

- a) Brokerage paid to Associates Companies during the last two fiscal years:- Nil
- b) Commission paid to Associate Companies during the last two fiscal years:-

Name of Associate Company	Nature of Association/ Nature of relation	Period covered	Business given (Rs. Cr. & % of total business received by the fund)	Commission paid (Rs & % of total commission paid by the fund)
Quantum Information Services Private Limited	Associate Company	April 01, 2008 - March 31, 2009	1.29 cr. & 2.66%	Nil
Quantum Information Services Private Limited	Associate Company	April 01, 2009 - March 31, 2010	3.49 cr. & 8.61%	Nil

(28) CASH FLOW STATEMENT

As per applicability norms of Accounting Standard 3 on 'Cash Flow Statement' issued by ICAI, disclosure is not required, as the scheme turnover (revenues) is not exceeding than the applicable norms.

QUANTUM

As per our report of even date attached

For Haribhakti & Co.

Chartered Accountants

sd/-

Chetan Desai

Partner

Membership No: 17000

For Quantum Trustee Company Private Limited

sd/-**Mr. Jagdish Capoor**

Mr. Satish Mehta

(Chairman)

(Director)

sd/-

sd/-**Mr. I.V. Subramaniam**

Mr. Jimmy A. Patel

sd/-**Mr. Arvind Chari**

For Quantum Asset Management Company Private Limited

Mr. Ajit Dayal (Chairman)

(Director)

(Chief Executive Officer)

(Fund Manager)

HISTORICAL PER UNIT STATISTICS

Sr. No.	Per Unit Particulars (Rupees)	Quantum Liquid Fund As on March 31, 2010	Quantum Liquid Fund As on March 31, 2009	Quantum Liquid Fund As on March 31, 2008
	Face Value	Rs.10/-	Rs.10/-	Rs.10/-
(a)	Net Asset Value			
	Growth Plan	13.0919	12.5459	11.5205
	Daily Dividend Reinvestment Plan	10.0000	10.0000	10.0000
	Monthly Dividend Payout Plan	10.0078	10.0100	10.0163
(b)	Gross Income broken up into the following components			
(i)	Income other than profit on sale of investment	0.4372	0.9453	0.81
(ii)	Income from profit on sale of investment to third party	0.0012	0.0000	0.13
(iii)	Income from profit on inter-scheme sales/transfer of investment	0.0000	0.0000	0.00
(iv)	Transfer to revenue account from past year's reserve	0.0000	0.0000	0.00
	Gross Income	0.4348	0.9453	0.94
(c)	Aggregate of expenses, write-off, amortization and charges	0.0355	0.0477	0.05
	Total Gross Expenditure	0.0355	0.0477	0.05
(d)	Net Unrealised appreciation in value of investments	-	-	-
(e)	Net Income per unit (excluding unrealized appreciation)	0.4029	0.8977	0.89
(f)	REPURCHASE PRICE			
	Highest			
(I)	Growth Plan	13.0919	12.5459	11.5205
(II)	Daily Dividend Reinvestment Plan	10.0000	10.0000	10.0000
(III)	Monthly Dividend Payout Plan	10.0559	10.0956	10.1034
	Lowest			
(I)	Growth Plan	12.5482	11.5237	10.7002
(II)	Daily Dividend Reinvestment Plan	10.0000	10.0000	10.0000
(III)	Monthly Dividend Payout Plan	10.0000	10.0000	10.0000
	RESALE PRICE			
	Highest			
(I)	Growth Plan	13.0919	12.5459	11.5205
(II)	Daily Dividend Reinvestment Plan	10.0000	10.0000	10.0000
(III)	Monthly Dividend Payout Plan	10.0559	10.0956	10.1034
	Lowest			
(I)	Growth Plan	12.5482	11.5237	10.7002
(II)	Daily Dividend Reinvestment Plan	10.0000	10.0000	10.0000
(III)	Monthly Dividend Payout Plan	10.0000	10.0000	10.0000
(g)	Ratio of expenses to average daily net assets (excluding	0.37%	0.50%	0.45%
	Unrealized depreciation and amortization of deferred revenue Expenditure)			
(h)	Ratio of gross income to average daily net assets	4.61%	10.00%	7.96%

AUDITORS' REPORT

TO

THE BOARD OF TRUSTEES OF

QUANTUM MUTUAL FUND

We have audited the attached Balance Sheet of the "Quantum Gold Fund" of Quantum Mutual Fund as at March 31, 2010 and the Revenue Account for the year ended on that date, which we have signed under reference to this report. These financial statements are the responsibility of the Management of the Trustees and Asset Management companies. Our responsibility is to express an opinion on these financial statements based on our audit.

We conducted our audit in accordance with auditing standards generally accepted in India. Those standards require that we plan and perform the audit to obtain reasonable assurance about whether the financial statements are free of material misstatements. An audit includes examining, on a test basis, evidence supporting the amounts and disclosures in the financial statements. An audit also includes assessing the accounting principles used and significant estimates made by the management, as well as evaluating the overall financial statement presentation. We believe that our audit provides a reasonable basis for our opinion.

We report that:

- 1. We have obtained all the information and explanations, which to the best of our knowledge and belief were necessary for the purpose of our audit.
- 2. The Balance Sheet and the Revenue Account dealt with by this report are in agreement with the books of account of the scheme.
- 3. In our opinion, the valuation methods for non-traded securities are fair and reasonable and are in accordance with the guidelines for valuation issued by SEBI, under the regulation.
- 4. In our opinion, the Balance Sheet and the Revenue Account dealt with by this report have been prepared in accordance with the Accounting Policies and Standards as specified in the Ninth Schedule of the SEBI (Mutual Funds) Regulations, 1996 as amended up to date.
- 5. In our opinion, and to the best of our information and according to the explanations given to us, the said financial statements give the information required by the SEBI (Mutual Funds) Regulations, 1996 as applicable and give a true and fair view in conformity with the accounting principles generally accepted in India:
 - i) in the case of the Balance Sheet, of the state of affairs of the Scheme as at March 31, 2010; and
 - ii) in the case of the Revenue Account, of the deficit of the Scheme for the year ended on that date

For HARIBHAKTI & CO.

Chartered Accountants

sd/-

CHETAN DESAI

Partner

Membership No 17000 Firm No 103523w

Profit with Proces

QUANTUM GOLD FUND BALANCE SHEET AS AT MARCH 31, 2010

	Schedule	March 31, 2010 Amount (Rs)	March 31, 2009 Amount (Rs)
LIABILITIES			
Unit Capital	'A'	20,894,900	10,649,700
Reserves and Surplus	'B'	146,536,193	68,940,348
Current Liabilities and Provisions	'C'	118,696	27,992
Total		167,549,789	79,618,040
ASSETS			
Investments	'D'	167,179,056	79,594,746
Other Current Assets	'E'	370,733	23,294
Total		167,549,789	79,618,040
Notes forming part of Accounts	'F'		

As per our report of even date attached

For Haribhakti & Co.

Chartered Accountants

sd/-

Chetan Desai

Partner

Membership No: 17000

For Quantum Trustee Company Private Limited

For Quantum Asset Management

Company Private Limited

sd/-Mr. Ajit Dayal (Chairman)

Mr. Jagdish Capoor

(Chairman)

sd/-Mr. I.V. Subramaniam

(Director)

Mr. Satish Mehta

(Director)

sd/-

Mr. Jimmy A. Patel

sd/-Mr. Chirag Mehta

(Chief Executive Officer) (Fund Manager)

QUANTUM GOLD FUND REVENUE ACCOUNT FOR THE YEAR ENDED MARCH 31, 2010

Schedule	March 31, 2010 Amount (Rs)	March 31, 2009 Amount (Rs)
INCOME		
Interest	426	199
Profit on sale / redemption of investments (Other than inter-scheme transfer / sale)	466,942	793,739
Total	467,368	793,938
EXPENSES AND LOSSES	=======================================	
Management Fees	597,874	310,297
Custody Fees	75,573	55,671
Trusteeship Fees	82,724	61,894
Marketing & Selling Expenses	186,540	126,183
Audit Fees	35,848	13,526
Registrar & Transfer Agent's fees	56,392	29,100
Insurance Premium	108,247	105,208
Other operating expenses	139,603	86,596
Less : Excess of Expenditure over permissible limit recovered from AMC	(86,926)	(167,880)
Total	1,195,875	620,595
Net Surplus / (Deficit) for the period	(728,507)	173,343
APPROPRIATION ACCOUNT FOR THE PERIOD ENDED M	ARCH 31, 2010	
Net Surplus brought forward from previous year	386,095	212,752
Net Surplus / (Deficit) for the period	(728,507)	173,343
Transferred (to) / from Equalisation Account	426,793	-
Net Surplus / (Deficit) carried forward	84,381	386,095
Notes forming parts of Associate		

Notes forming parts of Accounts

As per our report of even date attached

For Haribhakti & Co.

Chartered Accountants

sd/-

Chetan Desai

Partner

Membership No: 17000

sd/-

Mr. Jagdish Capoor

sd/-Mr. Satish Mehta

(Director)

For Quantum Trustee Company Private Limited

(Chairman)

sd/-

For Quantum Asset Management **Company Private Limited**

sd/-Mr. Ajit Dayal (Chairman)

sd/-Mr. I.V. Subramaniam (Director)

Mr. Jimmy A. Patel (Chief Executive Officer)

sd/-Mr. Chirag Mehta (Fund Manager)

SCHEDULES FORMING PART OF THE BALANCE SHEET AS AT MARCH 31, 2010

SCHEDULE 'AC Water			March 31, 2010		March 31, 2009
UNIT CAPITAL (Face Value of Rs. 100/- each)		Units	Amount (Rs)	Units	Amount (Rs)
Face Value of Rs. 100/- each)					
Dirt Capital Copening Balance 106,497 10,494,700 61,061 61,061,000 106,495 10,645,200 54,360 55,43,600 61,651 55,43,600 61,651 61,061,000 61,000					
Add : Subscription during the period 106,452 (best : Redemption during the period 4,000 (best : A00000 (best : A000000 (best : A0000000 (best : A0000000 (best : A00000000000000000000000000000000000		106.497	10.649.700	61 061	6 106 100
Unit Capital (Closing Balance) 208,949 20,894,900 106,497 10,649,700 SCHEDULE 'B' RESERVES & SURPLUS SURPLUS SURPLUS 30,200,739 30,200,739 30,200,739 Add/(Less): Tansferred (to/ / from Equalisation Account 70,365,800 21,604,890 21,604,890 Add/(Less): Transferred (to/ / from Equalisation Account 121,744,636 51,805,629 1,604,890 21,604,890 30,200,739 - - - -1,604,890 - - - -1,604,890 - - - -1,604,890 - <t< td=""><td></td><td></td><td></td><td></td><td></td></t<>					
SCHEDULE 'B' RESERVES & SURPLUS Unit Premium	Less: Redemption during the period	4,000	400,000	10,000	1,000,000
RESERVES & SURPLUS Unit Premium 30,200,739 Opening Balance \$1,805,629 30,200,739 Add/(Less): Net Additions/(Deduction) during the period 4026,793 21,604,890 Add/(Less): Transferred (to) / from Equalisation Account 121,744,636 \$1,805,629 Equalisation Account 426,793 - Transferred from / (to) Unit Premium Reserve 426,793 - Add/(Less): Transferred to / (from) Revenue Account (426,793) - Closing Balance 16,748,624 388,513 - Add: Net change during the year 16,748,624 388,513 - Add: Net change during the year 16,748,624 388,513 36,095 - </td <td>Unit Capital (Closing Balance)</td> <td>208,949</td> <td>20,894,900</td> <td>106,497</td> <td>10,649,700</td>	Unit Capital (Closing Balance)	208,949	20,894,900	106,497	10,649,700
Unit Premium 51,805,629 30,200,739 Add/(Less): Net Additions/(Deduction) during the period 70,365,800 21,604,890 Add/(Less): Transferred (to) / from Equalisation Account (426,793) 5. Closing Balance 121,744,636 51,805,629 Equalisation Account 426,793 - Transferred from / (to) Unit Premium Reserve 426,793 - Add/(Less): Transferred to / (from) Revenue Account (426,793) - Closing Balance - - - Add: Net change during the year 16,748,624 388,513 388,513 Add: Net change during the year 7,958,552 16,360,111 16,748,624 388,513 Appropriation Account 34,481 386,095 16,748,624 388,513 386,095 161,748,624 388,513 386,095 161,748,624 388,513 386,095 161,748,624 388,513 386,095 161,748,624 388,513 386,095 161,748,624 388,513 386,095 161,748,624 388,513 386,095 161,748,624 388,513 386,095 161,748,624	SCHEDULE 'B'				
Opening Balance \$1,805,629 30,200,739 Add/(Less): Net Additions/(Deduction) during the period 70,365,800 21,604,890 Add/(Less): Transferred (to) / from Equalisation Account (426,793) - Closing Balance 426,793 - Equalisation Account (426,793) - Transferred from / (to) Unit Premium Reserve 426,793 - Add/(Less): Transferred to / (from) Revenue Account (426,793) - Closing Balance - - - Opening Balance 16,748,624 388,513 Add: Net change during the year 16,748,624 388,513 Add: Net change during the year 16,748,624 388,513 Appropriation Account 24,707,176 16,748,624 Appropriation Account 384,381 386,095 Surplus/Deficit carried forward 84,381 386,095 Total Reserves & Surplus 146,536,193 68,940,348 SCHEDULE 'C' CURRENT LIABILITIES & PROVISIONS 255 Audif Fees Payable 9,005 255 Audif Fees Payable					
Add/(Less) : Net Additions/(Deduction) during the period Add/(Less) : Transferred (to) / from Equalisation Account 4(26,793) 21,604,890 Closing Balance 121,744,636 51,805,629 Equalisation Account 426,793 - Transferred from / (to) Unit Premium Reserve 426,793 - Add/(Less): Transferred to / (from) Revenue Account (426,793) - Closing Balance - - Unrealised Appreciation in the value of Investments - - Opening Balance 16,748,624 388,513 Add: Net change during the year 7,958,552 16,360,111 Appropriation Account 84,381 386,095 State Reserves & Surplus 84,381 386,095 State Reserves & Surplus 146,536,193 68,940,348 SCHEDULE 'C' - - CURRENT LUABILITIES & PROVISIONS 265 4,041,763 1,1873 Audit Fees Payable 70,085 265 2,749 Cuts ofly Fees Payable 9,039 8,917 1,681 1,681 1,1873 Rejstrar Fees Payable 14,0					
Add/(Less): Transferred (to) / from Equalisation Account Closing Balance Equalisation Account Transferred from / (to) Unit Premium Reserve Add/(Less): Transferred to / (from) Revenue Account Closing Balance Closing Balance Unrealised Appreciation in the value of Investments Opening Balance Add: Net change during the year Add: Net change during the					
Closing Balance 121,744,636 51,805,629 Equalisation Account					21,604,890
Equalisation Account 426,793				-	51 905 620
Transferred from / (to) Unit Premium Reserve 426,793 - Add/(Less): Transferred to / (from) Revenue Account (426,793) - Closing Balance - - Opening Balance 16,748,624 388,513 Add: Net change during the year 24,707,176 16,748,624 Appropriation Account 24,707,176 16,748,624 Surplus/Deficit carried forward 84,381 386,095 Total Reserves & Surplus 146,536,193 68,940,348 SCHEDULE 'C' SCHEDULE 'C' SCHEDULE 'C' CURRENT LIABILITIES & PROVISIONS 265 Management Fees Payable 70,085 265 Audit Fees Payable 19,854 11,873 Custody Fees Payable 6,615 2,749 Other Expense Payable 14,103 1,881 Payable to Quantum Asset Management Company Private - 1,103 Instead 118,696 27,992 SCHEDULE 'D' 1 79,474,776 Total 167,179,056 79,474,776 GOLD 167,179,056 79,594,746 </td <td></td> <td></td> <td>121,744,030</td> <td>-</td> <td>31,003,023</td>			121,744,030	-	31,003,023
Closing Balance			426,793		-
Unrealised Appreciation in the value of Investments Opening Balance 16,748,624 388,513 Add: Net change during the year 24,707,176 16,748,624 Appropriation Account 24,707,176 16,748,624 Surplus/Deficit carried forward 84,381 386,095 Total Reserves & Surplus 146,536,193 68,940,348 SCHEDULE 'C' CURRENT LIABILITIES & PROVISIONS 70,085 265 Addit Fees Payable 70,085 265 Audit Fees Payable 19,854 11,873 Custody Fees Payable 8,039 8,917 Registrar Fees Payable 6,615 2,749 Other Expense Payable 14,103 1,881 Payable to Quantum Asset Management Company Private 1 1,404 Limited 118,696 27,992 SCHEDULE 'D' INVESTMENTS 167,179,056 79,474,776 Collateralised Borrowing & Lending Obligation 167,179,056 79,594,746 SCHEDULE 'E' 119,970 70 Total 167,179,0	Add/(Less): Transferred to / (from) Revenue Account		(426,793)		-
Opening Balance 16,748,624 388,513 Add: Net change during the year 7,958,552 16,360,111 Appropriation Account 24,707,176 16,748,624 Surplus/Deficit carried forward 84,381 386,095 Total Reserves & Surplus 146,536,193 68,940,348 SCHEDULE 'C' CURRENT LIABILITIES & PROVISIONS Management Fees Payable 70,085 265 Audit Fees Payable 19,854 11,873 Custody Fees Payable 8,039 8,917 Registrar Fees Payable 6,615 2,749 Other Expense Payable 6,615 2,749 Other Expense Payable 14,103 1,881 Payable to Quantum Asset Management Company Private - 1,103 Imited 118,696 27,992 SCHEDULE 'D' 18,696 27,992 SCHEDULE 'D' 167,179,056 79,474,776 Collateralised Borrowing & Lending Obligation - 119,970 Total 167,179,056 79,594,746 SCHEDULE 'E' <th< td=""><td>Closing Balance</td><td></td><td></td><td>_</td><td>-</td></th<>	Closing Balance			_	-
Add: Net change during the year 7,958,552 16,360,111 Appropriation Account 24,707,176 16,748,624 Surplus/Deficit carried forward 84,381 386,995 Total Reserves & Surplus 146,536,193 68,940,348 SCHEDULE 'C' CURRENT LIABILITIES & PROVISIONS Management Fees Payable 70,085 265 Audit Fees Payable 19,854 11,873 Custody Fees Payable 8,039 8,917 Registrar Fees Payable 6,615 2,749 Other Expense Payable 6,615 2,749 Other Expense Payable 14,103 1,681 DS Payable 14,103 1,681 Payable to Quantum Asset Management Company Private - 1,404 Limited 2 27,992 SCHEDULE 'D' 18,696 27,992 SCHEDULE 'D' 79,474,776 79,474,776 Collateralised Borrowing & Lending Obligation 167,179,056 79,594,746 SCHEDULE 'E' 79,594,746 79,594,746 SCHEDULE 'E' <	Unrealised Appreciation in the value of Investments			_	
Appropriation Account 16,748,624 16,748,624 380,095 360,095 368,940,348 380,095 368,940,348 380,095 368,940,348 380,095 368,940,348 380,095 368,940,348 380,095 368,940,348 380,095 368,940,348 380,095 368,940,348 380,095 38			16,748,624		388,513
Appropriation Account 84,381 386,095 Total Reserves & Surplus 146,536,193 68,940,348 SCHEDULE 'C' CURRENT LIABILITIES & PROVISIONS Management Fees Payable 70,085 265 Audit Fees Payable 19,854 11,873 Custody Fees Payable 8,039 8,917 Registrar Fees Payable 6,615 2,749 Other Expense Payable 6,615 2,749 Other Expense Payable 14,103 1,681 Payable to Quantum Asset Management Company Private 14,103 1,681 Limited 118,696 27,992 SCHEDULE 'D' 118,696 27,992 SCHEDULE 'D' 100 79,474,776 Collateralised Borrowing & Lending Obligation 167,179,056 79,474,776 Collateralised Borrowing & Lending Obligation 167,179,056 79,594,746 SCHEDULE 'E' 70 79,594,746 SCHEDULE 'E' 20 20 OTHER CURRENT ASSETS 20 20 Balances with Banks in Current Account, includ	Add: Net change during the year				16,360,111
Surplus/Deficit carried forward 84,381 386,095 Total Reserves & Surplus 146,536,193 68,940,348 SCHEDULE 'C' CURRENT LIABILITIES & PROVISIONS Management Fees Payable 70,085 265 Audit Fees Payable 19,854 11,873 Custody Fees Payable 8,039 8,917 Registrar Fees Payable 6,615 2,749 Other Expense Payable 14,103 1,681 Payable to Quantum Asset Management Company Private 14,103 1,681 Payable to Quantum Asset Management Company Private 118,696 27,992 SCHEDULE 'D' 100 100 79,474,776 Collateralised Borrowing & Lending Obligation 167,179,056 79,474,776 Collateralised Borrowing & Lending Obligation 167,179,056 79,594,746 SCHEDULE 'E' 70 79,594,746 SCHEDULE 'B' 20 79,594,746 SCHEDULE 'B' 20 79,594,746 SCHEDULE 'B' 20 79,594,746 SCHEDULE 'B' 20 79,594,746			24,707,176	_	16,748,624
Total Reserves & Surplus 146,536,193 68,940,348 SCHEDULE 'C' CURRENT LIABILITIES & PROVISIONS Management Fees Payable 70,085 265 Audit Fees Payable 19,854 11,873 Custody Fees Payable 8,039 8,917 Registrar Fees Payable 6,615 2,749 Other Expense Payable 14,103 1,681 Payable to Quantum Asset Management Company Private - 1,404 Limited 27,992 SCHEDULE 'D' INVESTMENTS 3 79,474,776 GOLD 167,179,056 79,474,776 Collateralised Borrowing & Lending Obligation - 119,970 Total 167,179,056 79,594,746 SCHEDULE 'E' OTHER CURRENT ASSETS Balances with Banks in Current Account, including cheques on hand 132,041 23,279 Receiveable from AMC 53,269 - Other Current Assets 185,423 - Interest Receivable 15			04.204		206.005
SCHEDULE 'C' CURRENT LIABILITIES & PROVISIONS Management Fees Payable 70,085 265 Audit Fees Payable 19,854 11,873 Custody Fees Payable 8,039 8,917 Registrar Fees Payable 6,615 2,749 Other Expense Payable - 1,103 TDS Payable 14,103 1,681 Payable to Quantum Asset Management Company Private - 1,404 Limited 118,696 27,992 SCHEDULE 'D' 118,696 27,992 SCHEDULE 'D' 167,179,056 79,474,776 Collateralised Borrowing & Lending Obligation - 119,970 Total 167,179,056 79,594,746 SCHEDULE 'E' 79,594,746 SC				-	
CURRENT LIABILITIES & PROVISIONS Management Fees Payable 70,085 265 Audit Fees Payable 19,854 11,873 Custody Fees Payable 8,039 8,917 Registrar Fees Payable 6,615 2,749 Other Expense Payable - 1,103 TDS Payable 14,103 1,681 Payable to Quantum Asset Management Company Private - 1,404 Limited 118,696 27,992 SCHEDULE 'D' 167,179,056 79,474,776 Collateralised Borrowing & Lending Obligation - 119,970 Total 167,179,056 79,594,746 SCHEDULE 'E' 79,594			140,530,193	-	68,940,348
Audit Fees Payable 19,854 11,873 Custody Fees Payable 8,039 8,917 Registrar Fees Payable 6,615 2,749 Other Expense Payable - 1,103 1,681 DS Payable 14,103 1,681 Payable to Quantum Asset Management Company Private - 1,404 Limited - 118,696 27,992 SCHEDULE 'D' 167,179,056 79,474,776 79,474,776 Collateralised Borrowing & Lending Obligation - 119,970 79,594,746 SCHEDULE 'E' - 167,179,056 79,594,746 SCHEDULE 'E' - 132,041 23,279 Thand - 132,041 23,279 Balances with Banks in Current Account, including cheques on hand - 132,041 23,279 Recievable from AMC 53,269 - - Other Current Assets 185,423 - Interest Receivable - 15					
Audit Fees Payable 19,854 11,873 Custody Fees Payable 8,039 8,917 Registrar Fees Payable 6,615 2,749 Other Expense Payable - 1,103 1,681 DS Payable 14,103 1,681 Payable to Quantum Asset Management Company Private - 1,404 Limited - 118,696 27,992 SCHEDULE 'D' 167,179,056 79,474,776 79,474,776 Collateralised Borrowing & Lending Obligation - 119,970 79,594,746 SCHEDULE 'E' - 167,179,056 79,594,746 SCHEDULE 'E' - 132,041 23,279 Thand - 132,041 23,279 Balances with Banks in Current Account, including cheques on hand - 132,041 23,279 Recievable from AMC 53,269 - - Other Current Assets 185,423 - Interest Receivable - 15	Management Fees Pavable		70.085		265
Custody Fees Payable 8,039 8,917 Registrar Fees Payable 6,615 2,749 Other Expense Payable - 1,103 TDS Payable 14,103 1,681 Payable to Quantum Asset Management Company Private - 1,404 Limited - 1,404 SCHEDULE 'D' INVESTMENTS - 79,474,776 GOLD 167,179,056 79,474,776 Collateralised Borrowing & Lending Obligation - 119,970 Total 167,179,056 79,594,746 SCHEDULE 'E' - 79,594,746 SCHEDULE 'E' - 32,279 OTHER CURRENT ASSETS 8 23,279 Balances with Banks in Current Account, including cheques on hand 132,041 23,279 Recievable from AMC 53,269 - Other Current Assets 185,423 - Interest Receivable - 15					
Other Expense Payable TDS Payable Payable to Quantum Asset Management Company Private Limited Total					
TDS Payable Payable to Quantum Asset Management Company Private Limited Total Total SCHEDULE 'D' INVESTMENTS GOLD Collateralised Borrowing & Lending Obligation Total SCHEDULE 'E' OTHER CURRENT ASSETS Balances with Banks in Current Account, including cheques on hand Recievable from AMC Other Current Assets Interest Receivable 14,103 1,681 1,681 1,681 1,681 1,681 1,681 1,681 1,681 1,681 1,681 1,681 1,681 1,681 1,681 1,681 1,681 1,681 1,681 1,702 1,681 1			6,615		
Payable to Quantum Asset Management Company Private Limited Total SCHEDULE 'D' INVESTMENTS GOLD Collateralised Borrowing & Lending Obligation Total SCHEDULE 'E' OTHER CURRENT ASSETS Balances with Banks in Current Account, including cheques on hand Recievable from AMC Other Current Assets Interest Receivable - 1,404 118,696 27,992 167,179,056 79,474,776 79,474,776 79,594,746			-		
Limited Total 118,696 27,992 SCHEDULE 'D' INVESTMENTS GOLD 167,179,056 79,474,776 Collateralised Borrowing & Lending Obligation 119,970 Total 167,179,056 79,594,746 SCHEDULE 'E' OTHER CURRENT ASSETS Balances with Banks in Current Account, including cheques on hand Recievable from AMC 53,269 Other Current Assets Interest Receivable 15			14,103		
SCHEDULE 'D' INVESTMENTS GOLD Collateralised Borrowing & Lending Obligation Total SCHEDULE 'E' OTHER CURRENT ASSETS Balances with Banks in Current Account, including cheques on hand Recievable from AMC Other Current Assets Interest Receivable SCHEDULE 'D' 167,179,056 79,474,776 79,594,746 79,594	· · · · · · · · · · · · · · · · · · ·		_		1,404
INVESTMENTS GOLD GOLD Collateralised Borrowing & Lending Obligation Total Total Total TOTHER CURRENT ASSETS Balances with Banks in Current Account, including cheques on hand Recievable from AMC Other Current Assets Interest Receivable Total	Total		118,696	_	27,992
GOLD Collateralised Borrowing & Lending Obligation Total Total TOTAL SCHEDULE 'E' OTHER CURRENT ASSETS Balances with Banks in Current Account, including cheques on hand Recievable from AMC Other Current Assets Interest Receivable TOTAL 167,179,056 T9,594,746 T	SCHEDULE 'D'			-	
Collateralised Borrowing & Lending Obligation Total SCHEDULE 'E' OTHER CURRENT ASSETS Balances with Banks in Current Account, including cheques on hand Recievable from AMC Other Current Assets Interest Receivable - 119,970 79,594,746					
Total 167,179,056 79,594,746 SCHEDULE 'E' OTHER CURRENT ASSETS Balances with Banks in Current Account, including cheques on hand Recievable from AMC 53,269 Other Current Assets 185,423 Interest Receivable 15			167,179,056		
SCHEDULE 'E' OTHER CURRENT ASSETS Balances with Banks in Current Account, including cheques on hand Recievable from AMC Other Current Assets Interest Receivable SCHEDULE 'E' 132,041 23,279 53,269 - 185,423 - 15				_	
OTHER CURRENT ASSETSBalances with Banks in Current Account, including cheques on hand132,04123,279Recievable from AMC53,269-Other Current Assets185,423-Interest Receivable-15			167,179,056		79,594,746
Balances with Banks in Current Account, including cheques on hand Recievable from AMC Other Current Assets Interest Receivable Balances with Banks in Current Account, including cheques on 132,041 23,279 53,269 - 185,423 - 15					
hand 53,269 - Recievable from AMC 53,269 - Other Current Assets 185,423 - Interest Receivable - 15			422.044		22.270
Recievable from AMC 53,269 - Other Current Assets 185,423 - Interest Receivable - 15			132,041		23,279
Other Current Assets 185,423 - Interest Receivable - 15			53 260		_
Interest Receivable					-
Total 370,733 23,294			-		15
	Total		370,733	-	23,294

SCHEDULE 'F'

Notes:

1. ORGANISATION

Quantum Gold Fund ("the Scheme") is an open-ended exchange traded Scheme of Quantum Mutual Fund and was launched on January 24, 2008. Quantum Mutual Fund has been sponsored by Quantum Advisors Private Ltd. Quantum Asset Management Company Private Limited incorporated under the Companies Act, 1956 has been appointed as Asset Management Company. The duration of the scheme is perpetual. The Scheme closed for initial subscription on February 8, 2008, and was listed on the NSE on February 28, 2008.

In accordance with the SEBI (Mutual Funds) Regulations, 1996 ('the SEBI Regulations'), the Board of Directors of Quantum Trustee Company Private Limited ('the Trustee') has appointed as the Quantum Asset Management Company Private Limited ('the AMC') to manage the Fund's affairs and operate its Schemes. The Investment Objective of the Scheme is to generate returns that are in line with the performance of gold and gold related instruments subject to tracking errors. However, investment in gold related instruments will be made if and when SEBI permits mutual funds to invest, in gold related instruments. The Scheme is designed to provide returns that before expenses, closely correspond to the returns provided by gold. The Scheme offers its investors the Growth Plan.

2. SIGNIFICANT ACCOUNTING POLICIES

(2.1) BASIS OF ACCOUNTING

The scheme maintains its books of account on an accrual basis. These financial statement have been prepared in accordance with the accounting policies and standards specified in the ninth schedule of SEBI Regulations and amendments thereto as applicable.

(2.2) INVESTMENTS

(2.2.a) Gold

The cost of gold includes cost of acquisition, CIF premium, VAT, Custom Duty, Stamp Duty & Octroi Charges.

On receipt of refund of VAT in future, the carrying value is adjusted accordingly.

(2.2.b) Others

Investments are accounted on the trade date. The Scheme uses the average cost method for determining the realized gain or loss in sale of investment. In case of interest/discount bearing securities though investments are accounted on the trade date, interest /discount accrues from the settlement date.

(2.3) PORTFOLIO VALUATION

Investments are stated at market / fair value at the Balance Sheet date / date of determination.

 The Fund values its investments in gold in accordance with the valuation norms specified under The SEBI (Fourth Amendment) Regulations 2006, notified by the Government vide gazette dated December 27, 2006 (No. F No. SEBI/LAD/DOP/82534/2006) The Broad Valuation Norms are detailed below:

The Gold held by the Fund is valued at the AM fixing price of London Bullion Market Association (LBMA) in US dollars per troy ounce for gold having a fineness of 995.0 parts per thousand, subject to the following:

- adjustment for conversion to metric measures as per standard conversion rates;
- adjustment for conversion of US dollars into Indian rupees as per the RBI reference rate declared by the Foreign Exchange Dealers Association of India (FEDAI); and
- addition of i) transportation and other (c) charges that may be normally incurred in bringing such gold from London to the place where it is actually stored on behalf of mutual fund; and ii) notional customs duty and other applicable taxes and levies that are normally incurred to bring the gold from London to the place where it is actually stored on behalf of mutual fund; provided that the adjustment under clause (c) above is made on the basis of the notional premium that is usually charged for delivery of gold to the place where it is actually stored on behalf of the mutual fund; Provided further that where the gold held by the Fund has a greater fineness, the relevant LBMA prices of AM fixing is taken as the reference price under this clause. In case the gold acquired by the Fund is not in the form of standard bars, it is assayed and converted into standard bars which comply with the good delivery norms of the LBMA and thereafter valued in terms of this clause.

The Fund values its investments in debt and money market instruments according to the Valuation Norms as specified in the Eighth Schedule of the Regulations, or such guidelines/recommendations as may be specified by SEBI/AMFI from time to time.

- II. Money market instrument are valued at cost plus accrued interest, traded money market securities are valued at the yield at which they are traded on the valuation date. If no sale is reported at that time, such security is valued at the last traded price plus accretion of the difference between the face value and the last traded price. Non traded money market instruments are valued at cost plus accrued interest.
- III. Instruments bought on 'repo' basis are valued at the resale price after deduction of applicable interest upto the date of resale.

Following theissue of the guidance note on accounting for investment in the financial statements of mutual funds by The Institute of Chartered Accountant of India (pursuant to the Eleventh Schedule of the Regulation 1996 and pending further clarification from SEBI) net unrealized appreciation/depreciation

QUANTUM MUTUAL FUND

in the value of investments is determined separately for each category of investments. Further the change in net unrealized appreciation/depreciation, if any between the two balance sheet dates/ date of determination is recognized in the Revenue Account. Unrealized appreciation is reduced from the distributable income at the time of distribution of income. At the end of this financial year, the balance in the revenue account including change in the net unrealised appreciation/depreciation in the value of investments is transferred to Reserve Fund.

(2.4) INVESTMENT INCOME

Interest income is recorded on an accrual basis. Where fixed income securities are acquired at premium or discount to the redemption value, such premium or discount is amortized on a straight line basis over the period of redemption. In respect of interest bearing instruments income has been accrued on a day to day basis as it is earned.

(2.5) NET ASSET VALUE FOR GROWTH PLAN

For reporting the net asset value for the scheme daily income earned, including realized and unrealized gain or loss in the value of investments and expenses incurred by the Scheme are considered.

(2.6) UNIT PREMIUM RESERVE

Upon issue and redemption of units, the net premium or discount to the face value of units is adjusted against the unit premium reserve of the scheme, after an appropriate portion of the issue proceeds and redemption payout is credited or debited respectively to the income equalization reserve.

(2.7) EQUALISATION RESERVE

The purpose of Equalization Account is to maintain per unit distributable surplus so that continuing unitholders' share of distributable surplus remains unchanged on issue or redemption of units. The total distributable surplus (without considering unrealised appreciation) upto the date of issue/redemption of units have been taken into account for the purpose of ascertaining the amount to

be transferred to Equalization Account. The net balance in this account is transferred to the Revenue Account at the end of the year.

(2.8) CUSTODY FEES

Deutsche Bank provides custodial services to the scheme for which it receives custody fees.

(2.9) INVESTMENT MANAGEMENT FEES

The Scheme has paid or provided for investment management fees payable to AMC for managing the Scheme at a percentage of the average daily net asset values recorded by the Scheme, such that the investment manager fees chargeable to the Scheme does not exceeds 1.25% of the average daily net asset values recorded by the Scheme upto Rs.100 crores and 1% of the excess over Rs.100 crores. All costs, charges and expenses incurred by Quantum Asset Management Company Private Limited in the administration and execution of the activities of the Scheme, except costs allowed to be charged to the Scheme under the Securities and Exchange Board of India (Mutual Fund) Regulation, 1996 and amendments thereto, as applicable, are on their own account for which they receive investment management fees.

(2.10) TRUSTEE FEES

Pursuant to the Trust Deed dated October 7, 2005 between Quantum Advisors Private Limited (Settlor) and Quantum Trustee Company Private Limited (Trustee) and the offer document of the scheme, the Fund is authorized to pay the Trustee a fee, for rendering service as a Trustee of the Fund.

(2.11) REGISTRAR & TRANSFER AGENT FEES

Deutsche Investors Services Pvt. Ltd. provides registrar and share transfer services to the scheme for which it receives registrar and share transfer fees.

(2.12) INCOME TAX

No Provision for taxation has been made as the schemes qualify as recognized mutual fund under section 10(23D) of the Income –Tax Act, 1961.

3. NOTES TO ACCOUNTS

(1) PLANS

The scheme has one Plan: Growth Plan.

(2) VALUE OF INVESTMENT AS ON MARCH 31, 2010

The Cost and Market Value/Fair Value of Investment as on March 31, 2010 is given below.

SR. NO.	SECURITIES	COST (Rs.)	MARKET VALUE (Rs.)	,	MARKET VALUE (Rs.)
		March 31, 2010		March 3	1, 2009
1.	Gold	142,471,879.43	167,179,055.79	62,726,151.60	79,474,775.73
2.	CBLO/Reverse Repo	-	-	119,970.42	119,970.42
	TOTAL	142,471,879.43	167,179,055.79	62,846,122.02	79,594,746.15

(3) NON PERFORMING INVESTMENTS

Type of Investments	Carrying Value Amount (Rs.)	Market value Amount (Rs.)		
NIL	NIL	NIL	NIL	

(4) NAV

Net Asset Value (NAV) per unit having a face value of Rs. 100/- as on March 31, 2010.

SCHEME	NAV (March 31, 2010)	NAV (March 31, 2009)
Growth Plan	801.3012	747.3455

(5) AGGREGATE APPRECIATION AND DEPRECIATION IN THE VALUE OF INVESTMENTS

Aggregate appreciation and depreciation in value of investments is as follows:

Particulars	March 31, 2010 (Rs.)	March 31, 2009 (Rs.)	
GOLD			
Unrealised Appreciation	24,707,176.36	16,748,624.13	
Unrealised Depreciation	-	-	
Net Unrealised Appreciation	24,707,176.36	16,748,624.13	

(6) AGGREGATE VALUE OF PURCHASE AND SALE OF INVESTMENTS

Purchases (excluding Reverse repos, Call money & Fixed deposits) – Rs 81,564,828

- As a percentage of average daily net assets is 68.20 %

Sales / Redemptions (excluding Reverse repos, Call money & Fixed deposits) - Rs 30,99,486

- As a percentage of average daily net assets 2.59 %

(7) INCOME AND EXPENDITURE

The total income and expenditure and these amounts as a percentage of the Scheme's average daily net assets on an annualized basis are provided below:

Income (excluding unrealized appreciation)

- Amount Rs. 467,368.00
- As a percentage of average daily net assets 0.39 %

Expenditure

- Amount Rs. 11,95,875.00
- As a percentage of average daily net assets 1.00 %

(8) INVESTMENT MANAGEMENT FEES

Investment Management Fees has been computed on the basis of Average Daily Net Asset of the Scheme accrued on a daily basis. Average daily Net Asset is Rs. 119,599,215.43 & fees charged 0.50%, Management Fees accrued during the period ended March 31, 2010 is Rs. 597,874/-

(9) CONTRACTS ENDING DELIVERIES

There were no contracts for sale or purchase pending deliveries as on March 31, 2010.

(10) MOVEMENT IN UNIT CAPITAL

Particulars	2009-10		2008-09	
Units of Rs 100/- each fully paid up	Units	Amount	Units	Amount
Growth Plan				
Opening	106,497	10,649,700	61,061	6,106,100
Issued	-	-	-	-
-New Fund Offer	-	-	-	-
-During the period	106,452	10,645,200	55,436	5,543,600
Redeemed during the period	4,000	400,000	10,000	1,000,000
Outstanding, at the end of the period	208,949	20,894,900	106,497	10,649,700

QUANTUM MUTUAL FUND

(11) DISCLOSURE UNDER REGULATIONS 25 (8) OF THE SEBI REGULATIONS – PAYMENTS OF FEES TO ASSOCIATE COMPANIES

Quantum Gold Fund has made NIL payment to Associate companies during the year ended March 31, 2010

(12) INVESTMENTS IN GROUP COMPANIES

Quantum Gold Fund has made NIL investment in group companies during the year ended March 31, 2010

(13) LARGE HOLDINGS

Unit holders holding over 25% of the Scheme of NAV is NIL as at the end of the year March 31, 2010

(14) DISCLOSURE UNDER REGULATION 25(11) OF THE SECURITY AND EXCHANGE BOARD OF INDIA (MUTUAL FUNDS) REGULATIONS, 1996 AS AMENDED - NIL

(15) SUPPLEMENTARY INVESTMENT PORTFOLIO INFORMATION AND INDUSTRYWISE CLASSIFICATION

Details of investment portfolio and industry wise classification of the Scheme's investments in each category of investments at March 31, 2010, are presented below. The industry and company exposures are stated as a percentage of the Scheme's net assets as at March 31, 2010, as well as the aggregate investments in each investment category.

Sr. No.	Name of Investment	Quantity	Market Value (Rs. in Lakhs)	% To Net Assets
	GOLD			
a)	GOLD 995 1KG BAR	101	1671.79	99.85%
	TOTAL	101	1671.79	99.85%
b)	Cash & Equivalent			
	1 CBLO / Reverse Repo Investments		-	-
	2 Net Receivable / (Payables)		2.52	0.15%
	TOTAL		2.52	0.15%
	Grand Total		1674.31	100%

(16) INITIAL ISSUE EXPENSES

No initial Issue Expenses were charged to the Quantum Gold Fund.

(17) BORROWING

The scheme has not made any borrowing during the period March 31, 2010.

(18) DERIVATIVES

The scheme has no exposure to derivative products, foreign securities, ADR's and GDR's.

(19) TRUST DEED

On written request, present and prospective unit holder/investors can obtain copy of the Trust Deed, the Annual Report (at a price) and the text of the relevant scheme.

(20) BONUS

No bonus has been declared by the Scheme during the period ended March 31, 2010.

(21) ANNUAL REPORT REQUEST

The unit holders, if they so desire, may request for the annual report of the AMC.

(22) UNDERWRITING

The scheme has not undertaken any underwriting obligation during the period March 31, 2010.

(23) PRIOR PERIOD COMPARATIVES

Previous year's figures have been regrouped /re-arranged where appropriate.

(24) SEGMENT REPORTING

As per disclosure requirement under Accounting Standard 17 on 'Segment Reporting' issued by ICAI the scheme operates only in one segment viz. to primarily generate returns, based on schemes' investment objective.

(25) CONTINGENT LIABILITIES

The Contingent Liabilities as on March 31, 2010 is Nil.

(26) Temporary Funding from the AMC, as and when required for cash component which is paid to the investors is not considered as borrowings. This is repaid on a priority on generation of liquidity in scheme. No such amount is outstanding as on balance sheet date.

(27) RELATED PARTY TRANSACTIONS

The scheme has entered into transactions with various related parties. The information required in this regard in accordance with Accounting Standards 18 i.e. Related Party Disclosure issued by the ICAI and Regulation 25(8) of the SEBI Regulations is provided below.

Related party relationships

Name	Description of relationship
Quantum Advisors Private Limited	Sponsor
Quantum Asset Management Company Private Limited	Asset Management Company
Quantum Trustee Company Private Limited	Trustee
Quantum Information Services Private Limited	Associate
Helpyourngo.com India Private Limited	Associate
Equitymaster India Limited	Associate
Equitymaster Agora Research Private Limited	Associate
Personalfn Insurance Services India Limited	Associate
Mymakaan Private Limited	Associate
Menlo Oak Venture Investments	Associate
Primary Real Estate Advisors Private Limited	Associate
Primary Real Estate Advisors Limited, Mauritius	Associate
QIEF Management LLC	Associate
Principal Real Estate Investment Private Limited	Associate
Centre for Monitoring Indian Economy Private Limited	Associate
Geojit Financial Services Limited	Associate
Geojit Credits Private Limited	Associate
Soltrix India Private Limited	Associate
Quantum Equity Advisors Private Limited	Sponsor's subsidiary

Other Schemes of the Fund

Quantum Long Term Equity Fund

Quantum Liquid Fund

Quantum Index Fund

Quantum Tax Saving Fund

Quantum Equity Fund of Funds

Transaction, if any with the above mentioned related parties as defined under Accounting Standard 18 and Regulation 25(8) of the SEBI Regulations are provided below:

Name of the related party	Nature of transactions	Year ended March 2010	Bal as at Mar 31, 2010	Year ended March 2009	Bal as at Mar 31, 2009
Quantum Advisors	Subscription	10,774,964.90	-	2,941,142.16	-
Private Limited	Redemption	12,350,422.68	-	386,216.96	-
	Net Assets value of investment at balance sheet date	-	1,855,813.58	-	3,307,751.18
Quantum Asset Management Company Private Limited	Management Fees	597,873.68	70,084.74	310,296.56	265.04
Quantum Trustee Company Private Limited	Trusteeship Fees (inclusive of Service Tax)	82,724.00	-	61,893.82	-

Brokerage and commission paid to associates as per SEBI circular SEBI/IMD/CIR No 18/198647/2010 dated March 15, 2010.

- Brokerage paid to Associates Companies during the last two fiscal years:-- Nil
- Commission paid to Associate Companies during the last two fiscal years:- Nil

(28) CASH FLOW STATEMENT

As per applicability norms of Accounting Standard 3 on 'Cash Flow Statement' issued by ICAI, disclosure is not required, as the scheme turnover (revenues) is not exceeding than the applicable norms.

As per our report of even date attached

For Haribhakti & Co.

Chartered Accountants

sd/-

Chetan Desai

Partner

Membership No: 17000

For Quantum Trustee Company Private Limited

Mr. Jagdish Capoor (Chairman)

Mr. Satish Mehta

(Director) sd/-

sd/-

sd/-Mr. I.V. Subramaniam

Mr. Jimmy A. Patel

sd/-Mr. Chirag Mehta

For Quantum Asset Management **Company Private Limited**

Mr. Ajit Dayal (Chairman)

(Director)

(Chief Executive Officer)

(Fund Manager)

HISTORICAL PER UNIT STATISTICS

Sr. No.	Particulars	Quantum Gold Fund As on March 31, 2010	Quantum Gold Fund As on March 31, 2009	Quantum Gold Fund As on March 31, 2008
(a)	Net Assets Value, per unit - Growth Option	801.3012	795.9004	604.4464
(b)	Gross Income per-unit broken up into the following components			
(i)	income other than profit on sale of investment, per unit	0.0020	0.0019	0.5825
(ii)	income from profit on inter scheme sales / transfer of investment per unit	-	-	-
(iii)	income from profit on sale of investment to third party, per unit	2.2347	7.4532	3.5130
(iv)	transfer to revenue account from past years' reserve, per unit	-	-	-
(c)	Aggregate of expenses, write off, amortisation and charges, per-unit	5.7233	5.8273	0.6113
(d)	Net unrealized appreciation in value of investments	38.0885	157.2685	6.3627
(e)	Net Income per unit (excluding unrealized appreciation)	(3.4866)	1.6278	3.4842
(i)	Highest sale price per unit	896.9495	788.9388	672.4143
(ii)	Lowest sale price per unit	692.4474	542.8786	592.8748
(f)	Ratio of expenses to average daily net assets by % (Excluding unrealized depreciation and amortization of deferred revenue expenditure)	1.00%	1.00%	1.00%
(g)	Ratio of income to Average daily net assets by % (exclusive of unrealized appreciation)	0.39%	1.28%	6.70%

Profit with Process

AUDITORS' REPORT

TO

THE BOARD OF TRUSTEES OF

QUANTUM MUTUAL FUND

We have audited the attached Balance Sheet of the "Quantum Index Fund" of Quantum Mutual Fund as at March 31, 2010 and the Revenue Account for the year ended on that date, which we have signed under reference to this report. These financial statements are the responsibility of the Management of the Trustees and Asset Management companies. Our responsibility is to express an opinion on these financial statements based on our audit.

We conducted our audit in accordance with auditing standards generally accepted in India. Those standards require that we plan and perform the audit to obtain reasonable assurance about whether the financial statements are free of material misstatements. An audit includes examining, on a test basis, evidence supporting the amounts and disclosures in the financial statements. An audit also includes assessing the accounting principles used and significant estimates made by the management, as well as evaluating the overall financial statement presentation. We believe that our audit provides a reasonable basis for our opinion.

We report that:

- 1. We have obtained all the information and explanations, which to the best of our knowledge and belief were necessary for the purpose of our audit.
- 2. The Balance Sheet and the Revenue Account dealt with by this report are in agreement with the books of account of the scheme.
- 3. In our opinion, the valuation methods for non-traded securities are fair and reasonable and are in accordance with the guidelines for valuation issued by SEBI, under the regulation.
- 4. In our opinion, the Balance Sheet and the Revenue Account dealt with by this report have been prepared in accordance with the Accounting Policies and Standards as specified in the Ninth Schedule of the SEBI (Mutual Funds) Regulations, 1996 as amended up to date.
- 5. In our opinion, and to the best of our information and according to the explanations given to us, the said financial statements give the information required by the SEBI (Mutual Funds) Regulations, 1996 as applicable and give a true and fair view in conformity with the accounting principles generally accepted in India:
 - i) in the case of the Balance Sheet, of the state of affairs of the Scheme as at March 31, 2010; and
 - ii) in the case of the Revenue Account, of the surplus of the Scheme for the year ended on that date

For HARIBHAKTI & CO.

Chartered Accountants

sd/-

CHETAN DESAI

Partner Pership No. 17000

Firm No 102522W

QUANTUM INDEX FUND BALANCE SHEET AS AT MARCH 31, 2010

	Schedule	March 31, 2010 Amount (Rs)	March 31, 2009 Amount (Rs)
LIABILITIES			
Unit Capital	'A'	231,460	371,460
Reserves and Surplus	'B'	11,954,876	10,942,330
Current Liabilities and Provisions	'C'	15,195	16,880
Total		12,201,531	11,330,670
ASSETS			
Investments	'D'	12,184,468	11,199,771
Other Current Assets	'E'	17,063	130,899
Total		12,201,531	11,330,670
Notes forming part of Accounts	'F'		

QUANTUM

As per our report of even date attached

For Haribhakti & Co.

Chartered Accountants

sd/-

Chetan Desai

Partner

Membership No: 17000

For Quantum Trustee Company Private Limited

sd/-

(Director)

Mr. Jagdish Capoor (Chairman)

Mr. Satish Mehta

(Director)

For Quantum Asset Management Mr. Company Private Limited (Cha

sd/-**Mr. Ajit Dayal** (Chairman) sd/-**Mr. I.V. Subramaniam**

Mr. Jimmy A. Patel (Chief Executive Officer)

sd/-**Mr. Hitendra Parekh** (Fund Manager)

QUANTUM INDEX FUND REVENUE ACCOUNT FOR THE YEAR ENDED MARCH 31, 2010

	•	
Schedule	March 31, 2010 Amount (Rs)	March 31, 2009 Amount (Rs)
INCOME	Amount (N3)	Amount (ns)
Dividend	134,948	157,677
Interest	13-1,5-10	33,150
Profit on sale / redemption of investments (Other than inter-scheme transfer /	1,620,861	35,933
sale)	1,020,001	33,333
Other Income	362	81
Total	1,756,171	226,841
EXPENSES AND LOSSES		
Loss on sale / redemption of investments (Other than inter-scheme transfers /	507,607	586,810
sale)	ŕ	ŕ
Management Fees	30,951	23,637
Trusteeship Fees	22,060	9,632
Marketing & Selling Expenses	41,758	15,742
Audit Fees	11,030	11,030
Custodian Fees	26,038	50,172
Registrar & Transfer Agent's Fees	5,451	4,307
Other Operating Expenses	4,870	375,362
Unrealised depreciation in the value of investments	-	3,415,647
Insurance Premium	2,920	-
Less: Excess of Expenditure over permissible limit recovered from AMC	(52,112)	(418,926)
Total	600,573	4,073,413
Net Surplus / (Deficit) for the period	1,155,598	(3,846,572)
APPROPRIATION ACCOUNT FOR THE PERIOD ENDED MARG	CH 31, 2010	
Net Surplus brought forward from previous year	(3,846,572)	_
Net Surplus / (Deficit) for the period	1,155,598	(3,846,572)
Add: Depreciation of previous year written back	3,415,646	-
Transferred (to) / from Equalisation Account	(4,651)	
Net Surplus / (Deficit) carried forward	720,021	(3,846,572)
Notes forming parts of Accounts		
Total forming parts of Accounts		

As per our report of even date attached

For Haribhakti & Co.

Chartered Accountants

sd/-

Chetan Desai

Partner

Membership No: 17000

For Quantum Trustee Company Private Limited

sd/-Mr. Jagdish Capoor

Mr. Satish Mehta

(Chairman) (Director)

sd/-

sd/-

sd/-

sd/-**Mr. Hitendra Parekh**

For Quantum Asset Management Company Private Limited

Mr. Ajit Dayal (Chairman)

Mr. I.V. Subramaniam (Director)

Mr. Jimmy A. Patel (Chief Executive Officer)

(Fund Manager)

SCHEDULES FORMING PART OF THE BALANCE SHEET AS AT MARCH 31, 2010

	Units	March 31, 2010 Amount (Rs)	Units	March 31, 2009 Amount (Rs)
SCHEDULE 'A'				
UNIT CAPITAL				
(Face Value of Rs. 10 Each)				
Unit Capital (Opening Balance)	37,146.00	371,460.00	-	- 201 460
Add: Subscription during new fund offer period		-	39 146	391,460
Add: Subscription during the period Less: Redemption during the period	14 000	140,000	2 000	20,000
Unit Capital (Closing Balance)	23,146	231,460	37,146	371,460
SCHEDULE 'B'			=======================================	
RESERVES & SURPLUS				
Unit Premium				
Opening Balance		14,788,902		-
Add/(Less): Net Additions/(Deduction) during the period		(6,283,837)		14,788,902
Add/(Less) : Transferred to / (from) Equalisation Account		4,651	_	<u>-</u>
Closing Balance		8,509,716	=	14,788,902
Equalisation Account				
Transferred to / (from) unit premium reserve		(4,651)		-
Add/(Less): Transferred to / (from) revenue account		4,651	_	<u> </u>
Unrealised appreciation in the value of Investments			=	
Opening Balance		_		_
Add: Net change during the year		2,725,139		_
		2,723,133		
Appropriation Account Surplus/Deficit carried forward		720,021		(3,846,572)
Total Reserves & Surplus		11,954,876	-	10,942,330
SCHEDULE 'C'		=======================================	=	10,542,550
CURRENT LIABILITIES & PROVISIONS				
Management Fees Payable		2,533		2,444
Audit Charges Payable		9,927		9,894
Custody Fees Payable		333		2,628
Registrar Fees Payable		441		344
TDS Payable		1,961		1,217
Other Expense Payable			_	353
Total		15,195	=	16,880
SCHEDULE 'D'				
INVESTMENTS				44 400 774
Equity shares		12,184,468	UD-	11,199,771
Total V A		=======================================		11,199,771
SCHEDULE 'E'				
OTHER CURRENT ASSETS Balances with Banks in Current Account, including		7,611		120.050
cheques on hand		7,011		120,050
Recievable from Quantum Asset Management Company		7,429		8,769
Private Limited		-,-20		.,
Other Current Assets		188		-
Dividend Receivable		1,835		2,080
		47.063	-	430.000
		17,063	=	130,899

QUANTUM MUTUAL FUND

SCHEDULE 'F'

Notes:

1. ORGANISATION

Quantum Index Fund ("the Scheme") is an open-ended exchange traded Scheme of Quantum Mutual Fund and was launched on June 09, 2008. Quantum Mutual Fund has been sponsored by Quantum Advisors Private Ltd. Quantum Asset Management Company Private Limited incorporated under the Companies Act, 1956 has been appointed as Asset Management Company. The duration of the scheme is perpetual. The Scheme closed for initial subscription on June 20, 2008, and was listed on the NSE on July 10, 2008.

In accordance with the SEBI (Mutual Funds) Regulations, 1996 ('the SEBI Regulations'), the Board of Directors of Quantum Trustee Company Private Limited ('the Trustee') has appointed Quantum Asset Management Company Private Limited ('the AMC') to manage the Fund's affairs and operate its Schemes. The investment objective of the scheme is to invest in stocks of companies comprising S&P CNX Nifty Index and endeavour to achieve return equivalent to the Nifty by "passive" investment. The scheme is managed by replicating the Index in the same weightage as in the S&P CNX Nifty-Index with the intention of minimizing the performance differences between the scheme and the S&P CNX- Nifty Index in capital terms, subject to market liquidity, costs of trading, management expenses and other factors which may cause tracking

2. SIGNIFICANT ACCOUNTING POLICIES

(2.1) BASIS OF ACCOUNTING

The scheme maintains its books of account on an accrual basis. These financial statement have been prepared in accordance with the accounting policies and standards specified in the ninth schedule of SEBI Regulations and amendments thereto as applicable.

(2.2) INVESTMENTS

Investments are accounted on the trade date. The Scheme uses the average cost method for determining the realized gain or loss in sale of investment. In case of interest bearing securities though investments are accounted on the trade date, interest accrues from the settlement date. However, the effect of all investment traded during the financial year is recorded and reflected in the financial statement for that year. The cost of investment includes cost of acquisition, brokerage, stamp duty and any charge included in broker's brought note.

Rights/Bonus entitlements, if any, are accounted on ex-right/ex-bonus date of the principal stock exchange.

(2.3) PORTFOLIO VALUATION

Investments are stated at market / fair value at the

Balance Sheet date / date of determination. The net asset value of the units of the scheme is determined separately for the units issued under the Plans in valuing the Scheme's investments.

- I. Equity securities listed on a recognized stock exchange are valued at the last quoted closing price on National Stock Exchange of India Limited (NSE) on which the security is traded. If on a particular valuation day a security is not traded on NSE the value at which it is traded on the Bombay Stock Exchange Limited (BSE) is used. If no sale is recorded at that time the last quoted closing price of the NSE is used when it is not more than thirty days prior to the valuation date.
- II. Non traded and thinly traded equity securities including those not traded within thirty days prior to valuation date are valued at fair value as determined in good faith by the AMC under a procedure that is approved by the trustee of Quantum Mutual Fund in accordance with the provision contained in the Eight Schedule of the SEBI Regulations read with guidelines for valuation of securities for mutual funds dated September 18, 2000 and amendments thereto, as applicable, issued by the Securities and Exchange Board of India (SEBI)
 - Privately placed equity securities are valued at fair value as determined in good faith by AMC under a procedure that is approved by the Trustee of Quantum Mutual Fund in accordance with the guidelines for valuation of unlisted equity securities for mutual fund dated May 9, 2002 issued by SEBI.
- IV. Equity Securities awaiting listing are valued at fair value as determined in good faith by AMC under a procedure that is approved by the Trustee of Quantum Mutual Fund.
- V. Debt Securities listed on recognized stock exchange are valued at the last quoted closing price on the principal exchange on which the security is traded. If no sale is reported at that time such security is valued at fair value as determined in good faith by AMC under a procedure that is approved by the Trustee of Quantum Mutual Fund.
 - Non traded and thinly traded debt securities are valued at fair value as determined in good faith by AMC under a procedure that is approved by the Trustee of Quantum Mutual Fund in accordance with the provision contained in the Eight Schedule of the SEBI (MF) regulations 1996, as amended up to date with relevant circulars read with guidelines for valuation of securities for mutual funds dated September 18, 2000 and subsequent

amendments thereto, as applicable, issued by SERI

- VII. Privately placed debt securities are valued at fair value as determined in good faith by AMC under a procedure that is approved by the Trustee of Quantum Mutual Fund.
- VIII. Money market instruments are valued at cost plus accrued interest, traded money market securities are valued at the yield at which they are traded on the valuation date. If no sale is reported at that time, such security is valued at the last traded price plus accretion of the difference between the face value and the last traded price. Non traded money market instruments are valued at cost plus accrued interest.
- IX. Instruments bought on 'repo' basis are valued at the resale price after deduction of applicable interest upto the date of resale.
- X. There were no investments recognized as Non-performing Assets (NPAs), as on March 31, 2010. An Investment is regarded as non-performing, if the interest and/or principal amount has not been received or remains outstanding for one quarter from the day such income or installment has fallen due.
- XI. The above policies followed by the fund as and when applicable.
- XII. Following the issue of the guidance note on accounting for investment in the financial statements of mutual funds by The Institute of Chartered Accountant of India (pursuant to the Eleventh Schedule of the Regulation 1996, and pending further clarification from SEBI) net unrealized appreciation/ depreciation in the value of investments is determined separately for each category of investments. Further the change in net unrealized appreciation/depreciation, if any between the two balance sheet dates/ date of determination is recognized in the Revenue Account. Unrealized appreciation is reduced from the distributable income at the time of distribution of income. At the end of this financial year, the balance in the revenue account including change in the net unrealised appreciation/depreciation in the value of investments is transferred to Reserve Fund.

(2.4) INVESTMENT INCOME

Interest income is recorded on an accrual basis. In respect of interest bearing instruments income has been accrued on a day to day basis as it is earned. Where fixed income securities are acquired at

premium or discount to the redemption value, such premium or discount is amortized on a straight line basis over the period of redemption. Dividend income earned by the scheme has been recognised on the date the share is quoted on an ex-dividend basis. Profit/loss on sale of investment is accounted for in the year in which the contract for sale is entered into. The cost is calculated on the basis of weighted average cost of investment.

(2.5) NET ASSET VALUE FOR GROWTH PLAN

For reporting the net asset value for the scheme daily income earned, including realized and unrealized gain or loss in the value of investments and expenses incurred by the Scheme are considered.

(2.6) UNIT PREMIUM RESERVE

Upon issue and redemption of units, the net premium or discount to the face value of units is adjusted against the unit premium reserve of the scheme, after an appropriate portion of the issue proceeds and redemption payout is credited or debited respectively to the income equalization reserve.

(2.7) EQUALISATION RESERVE

The purpose of Equalization Account is to maintain per unit distributable surplus so that continuing unitholders' share of distributable surplus remains unchanged on issue or redemption of units. The total distributable surplus (without considering unrealised appreciation) upto the date of issue/ redemption of units have been taken into account for the purpose of ascertaining the amount to be transferred to Equalization Account. The net balance in this account is transferred to the Revenue Account at the end of the year.

(2.8) CUSTODY FEES

Deutsche Bank provides custodial services to the scheme for which it receives custody fees.

(2.9) INVESTMENT MANAGEMENT FEES

The Scheme has paid or provided for investment management fees payable to AMC for managing the Scheme at a percentage of the average daily net asset values recorded by the Scheme, such that the investment manager fees chargeable to the Scheme does not exceeds 0.75% of the average daily net asset values recorded by the Scheme. All costs, charges and expenses incurred by AMC in the administration and execution of the activities of the Scheme, except costs allowed to be charged to the Scheme under the Securities and Exchange Board of India (Mutual Fund) Regulation, 1996 and amendments thereto, as applicable, are on their own account for which they receive investment manager fees.

QUANTUM MUTUAL FUND

(2.10) TRUSTEE FEES

Pursuant to the Trust Deed dated October 7, 2005 between Quantum Advisors Private Limited (Settlor) and Quantum Trustee Company Private Limited (Trustee) and the offer document of the scheme, the Fund is authorized to pay the Trustee a fee, for rendering service as a Trustee of the Fund.

(2.11) REGISTRAR & TRANSFER AGENT FEES

Deutsche Investors Services Pvt. Ltd. provides registrar and share transfer services to the scheme for which it receives registrar and share transfer fees.

(2.12) INCOME TAX

No Provision for taxation has been made as the schemes qualify as recognized mutual fund under section 10(23D) of the Income –Tax Act, 1961.

3. NOTES TO ACCOUNTS

(1) PLANS

The scheme has one Plan: Growth Plan.

(2) VALUE OF INVESTMENT AS ON MARCH 31, 2010

The Cost and Market Value/Fair Value of Investment as on March 31, 2010 is given below.

SR. NO.	SECURITIES	COST (Rs.)	MARKET VALUE (Rs.)	COST (Rs.)	MARKET VALUE (Rs.)
		March 31, 2010		March 31, 2009	
1.	Equity	9,459,329.41	12,184,468.45	14,615,416.79	11,199,770.50
	TOTAL	9,459,329.41	12,184,468.45	14,615,416.79	11,199,770.50

(3) NON PERFORMING INVESTMENTS

Type of Investments	Carrying Value Amount (Rs.)	Market value Amount (Rs.)	Provisions
NIL	NIL	NIL	NIL

(4) NAV

Net Asset Value (NAV) per unit having a Face Value of Rs. 10/- as on March 31, 2010

SCHEME	NAV (March 31, 2010)	NAV (March 31, 2009)
Growth Plan	526.4986	304.5763

(5) AGGREGATE APPRECIATION AND DEPRECIATION IN THE VALUE OF INVESTMENTS

Aggregate appreciation and depreciation in value of investments as on March 31, 2010 is as follows:

Particulars	March 31, 2010 (Rs.)	March 31, 2009 (Rs.)
Appreciation	3,101,701.15	413,872.67
Depreciation	376,562.11	3,829,518.96
Net Appreciation / Depreciation	2,725,139.04	(3,415,646.29)

(6) AGGREGATE VALUE OF PURCHASE AND SALE OF INVESTMENTS

Purchases (excluding Reverse repos, Call money & Fixed deposits) – Rs 4,115,852.99

As a percentage of average daily net assets is 33.18 %

Sales / Redemptions (excluding Reverse repos, Call money & Fixed deposits) - Rs 10,380,032.24

As a percentage of average daily net assets 83.69 %

(7) INCOME AND EXPENDITURE

The total income and expenditure and these amounts as a percentage of the Scheme's average daily net assets on an annualized basis are provided below:

Income (excluding unrealized appreciation & Net off losses on sale of Investments)

- Amount Rs. 1,248,564.00/-
- As a percentage of average daily net assets 10.07 %

Expenditure

- Amount Rs. 92,965.00
- As a percentage of average daily net assets 0.75 %

(8) INVESTMENT MANAGEMENT FEES

Investment Management Fees has been computed on the basis of Average Daily Net Asset of the Scheme accrued on a daily basis. Average daily Net Asset is Rs. 12,402,865.23 & fees charged 0.25%, Management Fees accrued during the period ended March 31, 2010 is Rs. 30,951 /-.

(9) CONTRACTS ENDING DELIVERIES

There were no contracts for sale or purchase pending deliveries as on March 31, 2010.

(10) MOVEMENT IN UNIT CAPITAL

Particulars	2009-10		2008-09		
Units of Rs 10/- each fully paid up	Units	Amount	Units	Amount	
Growth Plan					
Opening	37,146	391,460	-	-	
Issued					
-New Fund Offer	-	-	39,146	391,460	
-During the period	-	-	-	-	
Redeemed during the period	14,000	140,000	2,000	20,000	
Outstanding, end of period	23,146	231,460	37,146	371,460	

(11) DISCLOSURE UNDER REGULATIONS 25 (8) OF THE SEBI REGULATIONS – PAYMENTS OF FEES TO ASSOCIATE COMPANIES

Quantum Index Fund has made Nil payment to Associate companies during the year ended March 31, 2010

(12) INVESTMENTS IN GROUP COMPANIES

Quantum Index Fund has made NIL investment in group companies during the year ended March 31, 2010

(13) ACCOUNTING POLICY

There is no change in the accounting policy during the year ended March 31, 2010

(14) LARGE HOLDINGS

Unit holders holding over 25% of the NAV of the Scheme is NIL as at the end of the year March 31, 2010

(15) DISCLOSURE UNDER REGULATION 25(11) OF THE SECURITY AND EXCHANGE BOARD OF INDIA (MUTUAL FUNDS) REGULATIONS, 1996 AS AMENDED - NIL

(16) SUPPLEMENTARY INVESTMENT PORTFOLIO INFORMATION AND INDUSTRYWISE CLASSIFICATION

Details of investment portfolio and industry wise classification of the Scheme's investments in each category of investments at March 31, 2010, are presented below. The industry and company exposures are stated as a percentage of the Scheme's net assets as at March 31, 2010, as well as the aggregate investments in each investment category.

Sr. No.		Name of the Instrument	Industry Classification	Quantity	Market value Amount (Rs. in Lacs)	% to Investment Category	% of Net Assets
IVO.		Equity & Equity related	Classification	Quantity	Lacsy	Category	Assets
a)		Listed/ awaiting listing on Stock Exchange					
	1	Reliance Industries Ltd.	Petroleum Products	1,408	15.13	12.41%	
	2	Infosys Technologies Ltd.	Software	384	10.05	8.24%	
	3	ICICI Bank Ltd.	Banks	893	8.51	6.98%	
	4	Larsen & Toubro Ltd.	Construction Project	480	7.83	6.42%	
	5	Housing Development Finance Cor Ltd	Finance	203	5.52	4.53%	
	6	ITC LTD	Consumer Non Durables	2,058	5.41	4.44%	
	7	HDFC Bank Ltd.	Banks	277	5.36	4.40%	
	8	State Bank of India	Banks	206	4.28	3.51%	
	9	Tata Consultancy Services Ltd.	Software	402	3.14	2.58%	
	10	Tata Steel Ltd.	Ferrous Metals	481	3.04	2.50%	
	11	Bharti Airtel Ltd.	Telecom – Services	971	3.03	2.49%	
	12	Bharat Heavy Electricals Ltd.	Industrial Capital Goods	126	3.01	2.47%	
	13	Oil & Natural Gas Corporation Ltd.	Oil	272	2.99	2.45%	
	14	Sterlite Industries Ltd.	Non - Ferrous Metals	321	2.73	2.24%	
	15	Axis Bank Ltd	Banks	197	2.30	1.89%	
	16	Jindal Steel & Power Ltd.	Ferrous Metals	309	2.17	1.78%	
	17	Hindustan UniLever Ltd.	Diversified	830	1.99	1.63%	
	18	Tata Power Co. Ltd.	Power	131	1.80	1.48%	
	19	Mahindra & Mahindra Ltd.	Auto	324	1.75	1.44%	
	20	Wipro Ltd.	Software	238	1.68	1.38%	
	21	Tata Motors Ltd.	Auto	214	1.62	1.33%	
	22	Hindalco Industries Ltd.	Non - Ferrous Metals	867	1.57	1.29%	
	23	Grasim Industries Ltd.	Cement	54	1.52	1.25%	
	24	Maruti Suzuki India Ltd.	Auto	105	1.49	1.22%	
	25	GAIL (India) Ltd.	Gas	359	1.47	1.21%	
	26	NTPC Ltd.	Power	693	1.44	1.18%	
	27	Hero Honda Motors Ltd.	Auto	71	1.38	1.13%	
	28	Jaiprakash Associates Ltd.	Cement	903	1.35	1.11%	
	29	Cipla Ltd.	Pharmaceuticals	398	1.35	1.11%	
	30	Infrastructure Development Finance Company Ltd.	Finance	753	1.21	0.99%	
	31	Steel Authority of India Ltd.	Ferrous Metals	469	1.18	0.97%	
	32	Reliance Infrastructure Ltd	Power	112	1.12	0.92%	
	33	Punjab National Bank	Banks	107	1.08	0.89%	

Sr. No.		Name of the Instrument	Industry Classification	Quantity	Market value Amount (Rs. in Lacs)	% to Investment Category	% of Net Assets
	34	Sun Pharmaceutical Industries Ltd.	Pharmaceuticals	59	1.06	0.87%	
	35	CAIRN INDIA Ltd	Oil	342	1.05	0.86%	
	36	Reliance Communications Ltd	Telecom – Services	531	0.90	0.74%	
	37	DLF Ltd	Construction	291	0.90	0.74%	
	38	Siemens Ltd.	Industrial Capital Goods	120	0.89	0.73%	
	39	Idea Cellular Ltd	Telecom - Services	1,240	0.81	0.67%	
	40	Unitech Ltd.	Construction	1,082	0.80	0.65%	
	41	Ambuja Cements Ltd	Cement	652	0.78	0.64%	
	42	ACC Ltd	Cement	81	0.77	0.63%	
	43	Reliance Capital Ltd.	Finance	91	0.69	0.56%	
	44	ABB Ltd	Industrial Capital Goods	80	0.66	0.54%	
	45	HCL Technologies Ltd.	Software	169	0.61	0.50%	
	46	Ranbaxy Laboratories Ltd.	Pharmaceuticals	122	0.58	0.48%	
	47	Bharat Petroleum Corporation Ltd.	Petroleum Products	103	0.53	0.44%	
	48	Power Grid Corporation Ltd.	Power	457	0.49	0.40%	
	49	Reliance Power Ltd	Power	284	0.42	0.35%	
	50	Suzlon Energy Ltd.	Industrial Capital Goods	566	0.41	0.33%	
		Total			121.84	100.00%	99.98%
b)		Cash & Equivalent					
	1	Net Receivables/ (Payables)			0.02		0.02%
		Total			0.02		0.02%
		GRAND TOTAL			121.86		100.00%

(17) INITIAL ISSUE EXPENSES

No initial Issue Expenses were charged to the Quantum Index Fund

(18) BORROWING

The scheme has not made any borrowing during the period March 31, 2010

(19) DERIVATIVES

The scheme has no exposure to derivative products, foreign securities, ADR's and GDR's.

(20) TRUST DEED

On written request, present and prospective unit holder/investors can obtain copy of the Trust Deed, the Annual Report (at a price) and the text of the relevant scheme.

(21) BONUS

No bonus has been declared by the Scheme during the period ended March 31, 2010.

(22) ANNUAL REPORT REQUEST

The unit holders, if they so desire, may request for the annual report of the AMC.

(23) UNDERWRITING

The scheme has not undertaken any underwriting obligation during the period March 31, 2010

(24) PRIOR PERIOD COMPARATIVES

Previous year's figures have been regrouped/re-arranged where appropriate.

(25) SEGMENT REPORTING

As per disclosure requirement under Accounting Standard 17 on 'Segment Reporting' issued by ICAI the scheme operates only in one segment viz. to primarily generate returns, based on schemes' investment objective.

(26) CONTINGENT LIABILITIES

The Contingent Liabilities as on March 31, 2010 is Nil

(27) RELATED PARTY TRANSACTIONS

The scheme has entered into transactions with various related parties. The information required in this regard in accordance with Accounting Standards 18 i.e. Related Party Disclosure issued by the ICAI and Regulation 25(8) of the SEBI Regulation is provided below.

Related party relationships

Name	Description of relationship
Quantum Advisors Private Limited	Sponsor
Quantum Asset Management Co Private Limited	Asset Management Company
Quantum Trustee Company Private Limited	Trustee
Quantum Information Services Private Limited	Associate
Helpyourngo.com India Private Limited	Associate
Equitymaster India Limited	Associate
Equitymaster Agora Research Private Limited	Associate
Personalfn Insurance Services India Limited	Associate
Mymakaan Private Limited	Associate
Menlo Oak Venture Investments	Associate
Primary Real Estate Advisors Private Limited	Associate
Primary Real Estate Advisors Limited, Mauritius	Associate
QIEF Management LLC	Associate
Principal Real Estate Investment Private Limited	Associate
Centre for Monitoring Indian Economy Private Limited	Associate
Geojit Financial Services Limited	Associate
Geojit Credits Private Limited	Associate
Soltrix India Private Limited	Associate
Quantum Equity Advisors Private Limited	Sponsor's Subsidiary

Other Schemes of the Fund

Quantum Long Term Equity Fund

Quantum Liquid Fund

Quantum Gold Fund

Quantum Tax Saving Fund

Quantum Equity Fund of Funds

QUANTUM MUTUAL FUND

Transaction, if any with the above mentioned related parties as defined under Accounting Standard 18 and Regulation 25(8) of the SEBI Regulation are provided below:

Name of the related party	Nature of transactions	Year ended March 2010	Bal as at Mar 31, 2010	Year ended March 2009	Bal as at Mar 31, 2009
Quantum Asset Management Company Private Limited	Management Fees	30,950.50	2,533.43	23,636.75	2,443.75
Quantum Trustee Company Private Limited	Trusteeship Fees (Inclusive of Service tax)	22,060.00	-	9,631.54	-
Quantum Advisors Private Limited	Subscriptions	5,696,664.28	-	3,271,134.07	-
Quantum Advisors Private Limited	Redemptions	7,578,983.71	860,298.71	1,207,853.50	1,657,504.22

Brokerage and commission paid to associates as per SEBI circular SEBI/IMD/CIR No 18/198647/2010 dated March 15, 2010.

- a) Brokerage paid to Associates Companies during the last two fiscal years:-- Nil
- b) Commission paid to Associate Companies during the last two fiscal years:- Nil

(28) CASH FLOW STATEMENT

As per applicability norms of Accounting Standard 3 on 'Cash Flow Statement' issued by ICAI, disclosure is not required, as the scheme turnover (revenues) is not exceeding than the applicable norms.

QUANTUM

As per our report of even date attached

For Haribhakti & Co.

Chartered Accountants

sd/-

Chetan Desai

Partner

Membership No: 17000

sd/-

/_

sd/-

Mr. Satish Mehta

For Quantum Trustee Company Private Limited

Mr. Jagdish Capoor (Chairman)

(Director) sd/-

sd/-

sd/-**Mr. I.V. Subramaniam**

Mr. Jimmy A. Patel

sd/-**Mr. Hitendra Parekh**

For Quantum Asset Management Company Private Limited

Mr. Ajit Dayal (Chairman)

(Director)

(Chief Executive Officer)

(Fund Manager)

HISTORICAL PER UNIT STATISTICS

No.		Particulars	Quantum Index Fund	Quantum Index Fund
			As on March 31, 2010	As on March 31, 2009
(a)		Net Assets Value, per unit	526.4986	304.5763
(b)		Gross Income per-unit broken up into the following components		
	(i)	income other than profit on sale of investment, per unit	5.8459	5.1394
	(ii)	income from profit on inter scheme sales / transfer of investment per unit	-	-
	(iii)	income from profit on sale of investment to third party, per unit	48.0970	0.9674
	(iv)	transfer to revenue account from past years' reserve, per unit	-	-
(c)		Aggregate of expenses, write off, amortisation and charges, per-unit	4.0165	1.9102
(d)		Net unrealized appreciation in value of investments	117.7369	-
(e)		Net Income per unit (excluding unrealized appreciation)	49.9264	4.1966
	i)	Highest sale price per unit	531.9083	463.4156
	ii)	Lowest sale price per unit	308.5061	253.8507
(f)		Ratio of expenses to average daily net assets by % (Excluding unrealized depreciation and amortization of deferred revenue expenditure)	0.75	0.54
(g)		Ratio of income to Average daily net assets by % (exclusive of unrealized appreciation)	10.07	1.74

QUANTUM

Profit with Process

AUDITORS' REPORT

TO

THE BOARD OF TRUSTEES OF

QUANTUM MUTUAL FUND

We have audited the attached Balance Sheet of the "Quantum Tax Saving Fund" of Quantum Mutual Fund as at March 31, 2010 and the Revenue Account for the year ended on that date, which we have signed under reference to this report. These financial statements are the responsibility of the Management of the Trustees and Asset Management companies. Our responsibility is to express an opinion on these financial statements based on our audit.

We conducted our audit in accordance with auditing standards generally accepted in India. Those standards require that we plan and perform the audit to obtain reasonable assurance about whether the financial statements are free of material misstatements. An audit includes examining, on a test basis, evidence supporting the amounts and disclosures in the financial statements. An audit also includes assessing the accounting principles used and significant estimates made by the management, as well as evaluating the overall financial statement presentation. We believe that our audit provides a reasonable basis for our opinion.

We report that:

- 1. We have obtained all the information and explanations, which to the best of our knowledge and belief were necessary for the purpose of our audit.
- 2. The Balance Sheet and the Revenue Account dealt with by this report are in agreement with the books of account of the scheme.
- 3. In our opinion, the valuation methods for non-traded securities are fair and reasonable and are in accordance with the guidelines for valuation issued by SEBI, under the regulation.
- 4. In our opinion, the Balance Sheet and the Revenue Account dealt with by this report have been prepared in accordance with the Accounting Policies and Standards as specified in the Ninth Schedule of the SEBI (Mutual Funds) Regulations, 1996 as amended up to date.
- 5. In our opinion, and to the best of our information and according to the explanations given to us, the said financial statements give the information required by the SEBI (Mutual Funds) Regulations, 1996 as applicable and give a true and fair view in conformity with the accounting principles generally accepted in India:
 - i) in the case of the Balance Sheet, of the state of affairs of the Scheme as at March 31, 2010; and
 - ii) in the case of the Revenue Account, of the surplus of the Scheme for the year ended on that date

For HARIBHAKTI & CO.

Chartered Accountants

sd/-

CHETAN DESAI

Partner
Membership No 17000

Firm No 103523w

Profit with P

QUANTUM TAX SAVING FUND BALANCE SHEET AS AT MARCH 31, 2010

	Schedule	March 31, 2010 Amount (Rs)	March 31, 2009 Amount (Rs)
LIABILITIES			
Unit Capital	'A'	8,595,277	4,764,198
Reserves and Surplus	'B'	7,799,103	(11,302)
Current Liabilities and	Provisions 'C'	81,925	172,939
Total		16,476,305	4,925,835
ASSETS			
Investments	'D'	15,701,755	3,657,707
Other Current Assets	'E'	774,550	1,268,128
Total		16,476,305	4,925,835

QUANTUM

As per our report of even date attached

Notes forming part of Accounts

For Haribhakti & Co.

Chartered Accountants

sd/-

Chetan Desai Partner

Membership No: 17000

For Quantum Trustee Company Private Limited

Mr. Jagdish Capoor

(Chairman)

(Di

(Director) sd/-

Mr. Satish Mehta

For Quantum Asset Management Company Private Limited

sd/-**Mr. Ajit Dayal** (Chairman) sd/-**Mr. I.V. Subramaniam** (Director)

Mr. Jimmy A. Patel (Chief Executive Officer)

sd/-**Mr. Atul Kumar** (Fund Manager)

QUANTUM TAX SAVING FUND REVENUE ACCOUNT FOR THE YEAR ENDED MARCH 31, 2010

Schedule	March 31, 2010 Amount (Rs)	March 31, 2009 Amount (Rs)			
INCOME					
Dividend	110,268	7,585			
Interest	26,569	4,056			
Profit on sale / redemption of investments (Other than inter-scheme transfer / sale)	1,135,842	-			
Total	1,272,679	11,641			
EXPENSES AND LOSSES					
Management Fees	124,327	8,738			
Trusteeship Fees	22,060	514			
Marketing & Selling Expenses	46,847	-			
Audit Fees	11,030	5,515			
Custodian Fees	59,547	18,636			
Registrar & Transfer Agent's fees	42,603	13,921			
Insurance Premium	3,801	-			
Other operating expenses	80,897	2,223			
Less: Excess of Expenditure over permissible limit recovered from AMC	(142,459)	(32,072)			
Total	248,653	17,475			
Net Surplus / (Deficit) for the period	1,024,026	(5,834)			
APPROPRIATION ACCOUNT FOR THE YEAR ENDED MARCH 31, 2010					
Net Surplus brought forward from previous year	(5,834)	-			
Net Surplus / (Deficit) for the period	1,024,026	(5,834)			
Transferred (to) / from Equalisation Account	479,301	-			
Net Surplus / (Deficit) carried forward	1,497,493	(5,834)			
Notes forming parts of Accounts					

QUANTUM

As per our report of even date attached

For Haribhakti & Co.

Chartered Accountants

sd/-

Chetan Desai

Partner

Membership No: 17000

sd/-

Mr. Jagdish Capoor

sd/-**Mr. Satish Mehta**

(Director)

For Quantum Trustee Company Private Limited

(Chairman)

sd/-

For Quantum Asset Management Mr. Company Private Limited (Ch.

Mr. Ajit Dayal (Chairman)

sd/-**Mr. I.V. Subramaniam** (Director)

Mr. Jimmy A. Patel (Chief Executive Officer)

sd/-**Mr. Atul Kumar** (Fund Manager)

SCHEDULES FORMING PART OF THE BALANCE SHEET AS AT MARCH 31, 2010

	Units	March 31, 2010 Amount (Rs)	Units	March 31, 2009 Amount (Rs)
SCHEDULE 'A'				
UNIT CAPITAL				
(Face Value of Rs. 10 Each)	4 76 420	4.764.400		
Unit Capital (Opening Balance) Add : Subscription during initial Offer period	4,76,420	4,764,198	- 180,501	1,805,010
Add: Subscription during the period	3,83,108	3,831,079	295,919	2,959,188
Unit Capital (Closing Balance)	8,59,528	8,595,277	4,76,420	4,764,198
SCHEDULE 'B'			=	
RESERVES & SURPLUS				
Unit Premium		(07.000)		
Opening Balance Add/(Less): Net Additions/(Deduction) during the period		(87,890) 2,679,501		(87,890)
Add/(Less): Transferred (to) / from Equalisation Account		(479,301)		-
Closing Balance		2,112,310	_	(87,890)
Equalisation Account		470 204	_	
Transferred from / (to) Unit Premium Reserve Add/(Less): Transferred to / (from) Revenue Account		479,301 (479,301)		_
		(47.5,501)	_	
Closing Balance	ITC		_	-
UNREALISED APPRECIATION IN THE VALUE OF INVESTMEN	115			
Opening Balance		82,422 4,106,878		92.422
Add: Net change during the year			_	82,422
Appropriation Account		4,189,300	_	82,422
Surplus/Deficit carried forward		1,497,493		(5,834)
Total Reserves & Surplus		7,799,103	_	(11,302)
SCHEDULE 'C'			_	
CURRENT LIABILITIES & PROVISIONS				
Purchase contract outstanding				1,47,318
Management Fees Payable Audit Fees Payable		15,854 9,927		3,898 4,947
Custody Fees Payable		3,937		8,499
Registrar Fees Payable		37,674		446
Other Expense Payable		6,150		190
TDS Payable Units Pending allotment		8,383		641 7000
Total		81,925	_	1,72,939
SCHEDULE 'D'		01,323	=	1,72,333
INVESTMENTS				
Equity Shares		13,203,374		2,707,942
Collateralised Borrowing & Lending Obligation		2,498,381		9,49,765
Total		15,701,755		3,657,707
SCHEDULE 'E'				
OTHER CURRENT ASSETS		444.240		000.404
Balances with Banks in Current Account, including cheques on hand		111,340		900,191
Subscription Receivable (Other than Inter Scheme)		538,554		355,000
Recievable from Quantum Asset Management Co Pvt Ltd for		113,292		12,557
Scheme exp		40.007		
Sales Contract Outstanding Dividend / Interest Receivable		10,807 324		- 380
Prepaid Expense		233		-
Total		774,550	-	1,268,128
		,550	=	.,_30,.20

SCHEDULE 'F'

Notes:

1. ORGANISATION

Quantum Tax Saving Fund ("the Scheme") is an openended Equity Linked Savings Scheme of Quantum Mutual Fund and was launched on December 10, 2008. Quantum Mutual Fund has been sponsored by Quantum Advisors Private Ltd. Quantum Asset Management Company Private Limited incorporated under the Companies Act, 1956 has been appointed as Asset Management Company. The duration of the scheme is perpetual. The Scheme closed for initial subscription on December 13, 2008, and is currently open for ongoing subscription.

In accordance with the SEBI (Mutual Funds) Regulations, 1996 ('the SEBI Regulations'), the Board of Directors of Quantum Trustee Company Private Limited ('the Trustee') has appointed Quantum Asset Management Company Private Limited ('the AMC') to manage the Fund's affairs and operate its Schemes. The investment objective of the scheme is to achieve long-term capital appreciation by investing primarily in shares of companies that will typically be included in the BSE 200 Index and are in a position to benefit from the anticipated growth and development of the Indian economy and its markets. The Scheme offers its investors a Dividend Plan and Growth Plan (collectively 'the Plans').

2. SIGNIFICANT ACCOUNTING POLICIES

(2.1) BASIS OF ACCOUNTING

The scheme maintains its books of account on an accrual basis. These financial statements have been prepared in accordance with the accounting policies and standards specified in the ninth schedule of SEBI Regulations and amendments thereto as applicable.

(2.2) INVESTMENTS

Investments are accounted on the trade date. The Scheme uses the average cost method for determining the realized gain or loss in sale of investment. In case of interest bearing securities though investments are accounted on the trade date, interest accrues from the settlement date. However, the effect of all investments traded during the financial year is recorded and reflected in the financial statement for that year. The cost of investment includes cost of acquisition, brokerage, stamp duty and any charge included in broker's brought note.

Rights/Bonus entitlements, if any, are accounted on ex-right/ex-bonus date of the principal stock exchange.

(2.3) PORTFOLIO VALUATION

Investments are stated at market / fair value at the Balance Sheet date / date of determination. The net

asset value of the units of the scheme is determined separately for the units issued under the Plans in valuing the Scheme's investments.

- I. Equity securities listed on a recognized stock exchange are valued at the last quoted closing price on National Stock Exchange of India Limited (NSE) on which the security is traded. If on a particular valuation day a security is not traded on NSE the value at which it is traded on the Bombay Stock Exchange Limited (BSE) is used. If no sale is recorded at that time the last quoted closing price of the NSE is used when it is not more than thirty days prior to the valuation date.
 - Till 31st August, 2009 BSE was the primary exchange for valuation of Securities.
- II. Non traded and thinly traded equity securities including those not traded within thirty days prior to valuation date are valued at fair value as determined in good faith by AMC under a procedure that is approved by the trustee of Quantum Mutual Fund in accordance with the provision contained in the Eight Schedule of the SEBI Regulations read with guidelines for valuation of securities for mutual funds dated September 18, 2000 and amendments thereto, as applicable, issued by the Securities and Exchange Board of India (SEBI)
- III. Privately placed equity securities are valued at fair value as determined in good faith by AMC under a procedure that is approved by the Trustee of Quantum Mutual Fund in accordance with the guidelines for valuation of unlisted equity securities for mutual fund dated May 9, 2002 issued by SEBI.
- IV. Equity Securities awaiting listing are valued at fair value as determined in good faith by AMC under a procedure that is approved by the Trustee of Quantum Mutual Fund.
- V. Debt Securities listed on recognized stock exchange are valued at the last quoted closing price on the principal exchange on which the security is traded. If no sale is reported at that time such security is valued at fair value as determined in good faith by AMC under a procedure that is approved by the Trustee of Quantum Mutual Fund.
- VI. Non traded and thinly traded debt securities are valued at fair value as determined in good faith by the AMC under a procedure that is approved by the Trustee of Quantum Mutual Fund in accordance with the provision contained in the Eight Schedule of the SEBI (MF) regulations 1996, as amended up to date with relevant circulars read with guidelines

QUANTUM MUTUAL FUND

for valuation of securities for mutual funds dated September 18, 2000 and subsequent amendments thereto, as applicable, issued by SEBI.

- VII. Privately placed debt securities are valued at fair value as determined in good faith by AMC under a procedure that is approved by the Trustee of Quantum Mutual Fund.
- VIII. Money market instruments are valued at cost plus accrued interest, traded money market securities are valued at the yield at which they are traded on the valuation date. If no sale is reported at that time, such security is valued at the last traded price plus accretion of the difference between the face value and the last traded price. Non traded money market instruments are valued at cost plus accrued interest.
- IX. Instruments bought on 'repo' basis are valued at the resale price after deduction of applicable interest upto the date of resale.
- X. There were no investments recognized as Non-performing Assets (NPAs), as on March 31, 2010. An Investment is regarded as non-performing, if the interest and/or principal amount has not been received or remains outstanding for one quarter from the day such income or installment has fallen due.
- XI. The above policies followed by the fund as and when applicable.
- XII. Following the issue of the guidance note on accounting for investment in the financial statements of mutual funds by The Institute of Chartered Accountant of India (pursuant to the Eleventh Schedule of the Regulation 1996 and pending further clarification from SEBI) net unrealized appreciation/ depreciation in the value of investments is determined separately for each category of investments. Further the change in net unrealized appreciation/depreciation, any between the two balance sheet dates/ date of determination is recognized in the Revenue Account. Unrealized appreciation is reduced from the distributable income at the time of distribution of income. At the end of this financial year, the balance in the revenue account including change in the net unrealised appreciation/depreciation in the value of investments is transferred to Reserve Fund.

(2.4) INVESTMENT INCOME

Interest income is recorded on an accrual basis. In respect of interest bearing instruments income has been accrued on a day to day basis as it is earned. Where fixed income securities are acquired at premium or discount to the redemption value, such premium or discount is amortized on a straight

line basis over the period of redemption. Dividend income earned by the scheme has been recognised on the date the share is quoted on an ex-dividend basis. Profit/loss on sale of investment is accounted for in the year in which the contract for sale is entered into. The cost is calculated on the basis of weighted average cost of investment.

(2.5) NET ASSET VALUE FOR GROWTH / DIVIDEND PLAN

The net asset value of the units of the scheme is determined separately for units issued under the Growth / Dividend Plans.

For reporting the net asset value for the Plans, daily income earned, including realized and unrealized gain or loss in the value of investments and expenses incurred by the Scheme are allocated to the Plans in proportion to the value of units outstanding.

(2.6) UNIT PREMIUM RESERVE

Upon issue and redemption of units, the net premium or discount to the face value of units is adjusted against the unit premium reserve of the scheme, after an appropriate portion of the issue proceeds and redemption payout is credited or debited respectively to the income equalization reserve.

(2.7) EQUALISATION RESERVE

The purpose of Equalization Account is to maintain per unit distributable surplus so that continuing unitholders' share of distributable surplus remains unchanged on issue or redemption of units. The total distributable surplus (without considering unrealised appreciation) upto the date of issue/redemption of units have been taken into account for the purpose of ascertaining the amount to be transferred to Equalization Account. The net balance in this account is transferred to the Revenue Account at the end of the year.

(2.8) CUSTODY FEES

Deutsche Bank provides custodial services to the scheme for which it receives custody fees.

(2.9) INVESTMENT MANAGEMENT FEES

The Scheme has paid or provided for investment management fees payable to Quantum Asset Management Company Private Limited for managing the Scheme at a percentage of the average daily net asset values recorded by the Scheme, such that the investment manager fees chargeable to the Scheme does not exceeds 1.25% of the average daily net asset values recorded by the Scheme upto Rs.100 crores and 1% of the excess over Rs.100 crores. All costs, charges and expenses incurred by Quantum Asset Management Company Private Limited in the administration and execution of the activities of the Scheme, except costs allowed to be charged to the Scheme under the SEBI Regulations and

amendments thereto, as applicable, are on their own account for which they receive investment manager fees.

(2.10)TRUSTEE FEES

Pursuant to the Trust Deed dated October 7, 2005 between Quantum Advisors Private Limited (Settlor) and Quantum Trustee Company Private Limited (Trustee) and the offer document of the scheme, the Fund is authorized to pay the Trustee a fee, for rendering service as a Trustee of the Fund.

(2.11) REGISTRAR & TRANSFER AGENT FEES

Karvy Computershare Private Limited provides registrar and share transfer services to the scheme for which it receives registrar and share transfer fees.

(2.12) INCOME TAX

No Provision for taxation has been made as the schemes qualify as recognized mutual fund under section 10(23D) of the Income –Tax Act, 1961.

3. NOTES TO ACCOUNTS

(1) PLANS

The Scheme has two Plans - Growth Plan and Dividend Plan. A combined Balance Sheet and Revenue Account is prepared for the Scheme.

(2) VALUE OF INVESTMENT AS ON MARCH 31, 2010

The Cost and Market Value/Fair Value of Investment as on March 31, 2010 is given below.

SR. NO.	SECURITIES	COST (Rs.)	MARKET VALUE (Rs.)	COST (Rs.)	MARKET VALUE (Rs.)
		March 3	31, 2010	March 3	1, 2009
1.	Equity	9,014,074.52	13,203,374.15	2,625,520.28	2,707,942.10
2.	CBLO/ Reverse Repo	2,498,381.18	2,498,381.18	949,765.81	949,765.81
	TOTAL	11,512,455.70	15,701,755.33	3,575,286.09	3,657,707.91

(3) NON PERFORMING INVESTMENTS

Type of Investments	Carrying Value Amount (Rs.)		
NIL	NIL	NIL	NIL

(4) NAV

Net Asset Value (NAV) per unit having a face value of Rs. 10/- as on March 31, 2010.

SCHEME	NAV (March 31,2010	NAV (March 31, 2009
Growth Plan	19.076	9.979
Dividend Plan	19.070	9.972

(5) AGGREGATE APPRECIATION AND DEPRECIATION IN THE VALUE OF INVESTMENTS

Aggregate appreciation and depreciation in value of investments as on March 31, 2010 is as follows:

Particulars	March 31, 2010 (Rs.)	March 31, 2009 (Rs.)
Equity		
Appreciation	4,268,938.09	177,871.96
Depreciation	79,638.46	95,450.14
Net Appreciation	4,189,299.63	82,421.82

(6) AGGREGATE VALUE OF PURCHASE AND SALE OF INVESTMENTS

Purchases (excluding Reverse repos, Call money & Fixed deposits) – Rs. 8,134,790.03

- As a percentage of average daily net assets is 81.79 %
 Sales / Redemptions (excluding Reverse repos, Call money & Fixed deposits) Rs. 2,882,078.39
- As a percentage of average daily net assets is 28.98 %

(7) INCOME AND EXPENDITURE

The total income and expenditure and these amounts as a percentage of the Scheme's average daily net assets on an annualized basis are provided below:

Income (excluding unrealized appreciation)

- Amount Rs. 1,272,679.00
- As a percentage of average daily net assets 12.80%

Expenditure

- Amount Rs. 248,652.00
- As a percentage of average daily net assets 2.50%

(8) INVESTMENT MANAGEMENT FEES

Investment Management Fees has been computed on the basis of Average Daily Net Asset of the Scheme accrued on a daily basis. Average daily Net Asset is Rs. 9,945,791.08 & fees charged 1.25% Management Fees accrued during the period is Rs. 124,327 /-.

(9) CONTRACTS PENDING DELIVERIES

Sale of securities by the Scheme, the deliveries of which were pending as on March 2010, amounted to Rs. 10,807 There were no contracts for Purchase pending deliveries as on March 31, 2010.

(10) MOVEMENT IN UNIT CAPITAL

Particulars	2009-	10	2008-09		
Units of Rs 10/- each fully paid up	Units	Amount	Units	Amount	
Growth Plan					
Opening	312,062.856	3,120,629	-	-	
Issued	-	-	-	-	
-New Fund Offer	-	-	103,000.961	1,030,010	
-During the period	246,791.105	2,467,911	209,061.895	2,090,619	
Redeemed during the period	-	-	-	-	
Outstanding, end of period	558,853.961	5,588,540	312,062.856	3,120,629	
Dividend Plan					
Opening	164,356.978	1,643,570	-	-	
Issued	-	-	-	-	
-New Fund Offer	-	- 1	77,500.080	775,001	
-During the period	136,316.791	1,363,168	86,856.898	868,569	
Redeemed during the period	-	_	-	-	
Outstanding, end of period	300,673.769	3,006,738	164,356.978	1,643,570	
Grand Total					
Opening	476,419.834	4,764,198	-	-	
Issued	-	-	-	-	
-New Fund Offer		-	180,501.041	1,805,010	
-During the period	383,107.896	3,83,1079	295,918.793	2,959,188	
Redeemed during the period	-	-	-	-	
Outstanding, end of period	859,527.730	8,595,277	476,419.834	4,764,198	

(11) DISCLOSURE UNDER REGULATIONS 25 (8) OF THE SEBI REGULATIONS – PAYMENTS OF FEES TO ASSOCIATE COMPANIES

Quantum Tax Saving Fund has made payment to Associate companies during the year ended March 31, 2010

(12) INVESTMENTS IN GROUP COMPANIES

Quantum Tax Saving Fund has made NIL investment in group companies during the year ended March 31, 2010

(13) ACCOUNTING POLICY

There is no change in the accounting policy during the year ended March 31, 2010

(14) LARGE HOLDINGS

Unit holders holding over 25% of the Scheme of NAV is NIL as at the end of the year March 31, 2010

(15) DISCLOSURE UNDER REGULATION 25(11) OF THE SECURITY AND EXCHANGE BOARD OF INDIA (MUTUAL FUNDS) REGULATIONS, 1996 AS AMENDED - NIL

(16) SUPPLEMENTARY INVESTMENT PORTFOLIO INFORMATION AND INDUSTRYWISE CLASSIFICATION

Details of investment portfolio and industry wise classification of the Scheme's investments in each category of investments at March 31, 2010, are presented below. The industry and company exposures are stated as a percentage of the Scheme's net assets as at March 31, 2010, as well as the aggregate investments in each investment category.

Sr. No.		Name of the Instrument	Industry Classification	Quantity	Market value Amount (Rs. Lakhs)	% to Investment Category	% of Net Assets
		Equity & Equity related					
a)		Listed/ awaiting listing on Stock Exchange					
	1	Housing Development Finance Cor Ltd	FINANCE	316.00	8.59	6.50%	
	2	Tata Consultancy Services Ltd.	SOFTWARE	1,048.00	8.18	6.20%	
	3	HDFC Bank Ltd.	BANKS	411.00	7.95	6.02%	
	4	Infosys Technologies Ltd.	SOFTWARE	298.00	7.80	5.90%	
	5	Titan Industries Ltd.	CONSUMER NON DURABLES	402.00	7.40	5.60%	
	6	Bajaj Auto Ltd	AUTO	361.00	7.27	5.51%	
	7	Zee Entertainment Enterprises Ltd	MEDIA & ENTERTAINMENT	2,442.00	6.55	4.96%	
	8	Oil & Natural Gas Corporation Ltd.	OIL	567.00	6.23	4.72%	
	9	Container Corporation of India Ltd.	TRANSPORTATION	468.00	6.17	4.67%	
	10	Hindustan UniLever Ltd.	DIVERSIFIED	2,432.00	5.83	4.41%	
	11	Crompton Greaves Ltd.	INDUSTRIAL CAPITAL GOODS	2,066.00	5.39	4.08%	
	12	Indian Hotels Co Ltd.	HOTELS	5,270.00	5.39	4.08%	
	13	Tata Tea Ltd.	CONSUMER NON DURABLES	539.00	5.28	4.00%	
	14	Tata Steel Ltd.	FERROUS METALS	827.00	5.23	3.96%	
	15	Bharat Petroleum Corporation Ltd.	PETROLEUM PRODUCTS	884.00	4.58	3.47%	
	16	ING Vysya Bank Ltd.	BANKS	1,624.00	4.49	3.40%	
	17	State Bank of India	BANKS	215.00	4.47	3.38%	
	18	PTC INDIA Ltd.	POWER	3,904.00	4.37	3.31%	
	19	Raymond Ltd.	TEXTILE PRODUCTS	1,592.00	3.81	2.89%	
	20	Bharti Airtel Ltd.	TELECOM - SERVICES	1,073.00	3.35	2.54%	
	21	Cummins India Ltd.	INDUSTRIAL PRODUCTS	619.00	3.18	2.41%	
	22	Aventis Pharma Ltd.	PHARMACEUTICALS	143.00	2.58	1.95%	
	23	3i Infotech Ltd.	SOFTWARE	3,174.00	2.49	1.89%	
	24	Trent Ltd.	RETAILING	304.00	2.44	1.85%	
	25	Jet Airways (India) Ltd.	TRANSPORTATION	321.00	1.54	1.17%	
	26	Dr. Reddys Laboratories Ltd.	PHARMACEUTICALS	117.00	1.49	1.13%	
		Total			132.03	100.00%	81.33%
b)	1	Cash & Equivalent					
		CBLO/Reverse Repo Investment			24.98		15.39%
	2	Net Receivables/ (Payables)			5.33		3.28%
		Total			30.31		18.67%
		GRAND TOTAL			162.34		100.00%

(17) INITIAL ISSUE EXPENSES

No initial Issue Expenses were charged to the Quantum Tax Saving Fund

(18) BORROWING

The scheme has not made any borrowing during the period March 31, 2010

(19) DERIVATIVES

The scheme has no exposure to derivative products, foreign securities, ADR's and GDR's.

(20) TRUST DEED

On written request, present and prospective unit holder/investors can obtain copy of the Trust Deed, the Annual Report (at a price) and the text of the relevant scheme.

(21) BONUS

No bonus has been declared by the Scheme during the period ended March 31, 2010

(22) ANNUAL REPORT REQUEST

The unit holders, if they so desire, may request for the annual report of the AMC.

(23) UNDERWRITING

The scheme has not undertaken any underwriting obligation during the period March 31, 2010

(24) PRIOR PERIOD COMPARATIVES

Previous year's figures have been regrouped /re-arranged where appropriate.

(25) SEGMENT REPORTING

As per disclosure requirement under Accounting Standard 17 on 'Segment Reporting' issued by ICAI the scheme operates only in one segment viz. to primarily generate returns, based on schemes' investment objective.

(26) CONTINGENT LIABILITIES

The Contingent Liabilities as on 31st March 2010 is NIL

(27) RELATED PARTY TRANSACTIONS

The scheme has entered into transactions with various related parties. The information required in this regard in accordance with Accounting Standards 18 i.e. Related Party Disclosure issued by the ICAI and Regulation 25(8) of the SEBI Regulation is provided below.

Related party relationships

Name	Description of relationship
Quantum Advisors Private Limited	Sponsor
Quantum Asset Management Co Private Limited	Asset Management Company
Quantum Trustee Company Private Limited	Trustee
Quantum Information Services Private Limited	Associate
Helpyourngo.com India Private Limited	Associate
Equitymaster India Limited	Associate
Equitymaster Agora Research Private Limited	Associate
Personalfn Insurance Services India Limited	Associate
Mymakaan Private Limited	Associate
Menlo Oak Venture Investments	Associate
Primary Real Estate Advisors Private Limited	Associate
Primary Real Estate Advisors Limited, Mauritius	Associate
QIEF Management LLC	Associate
Principal Real Estate Investment Private Limited	Associate
Centre for Monitoring Indian Economy Private Limited	Associate
Geojit Financial Services Limited	Associate
Geojit Credits Private Limited	Associate
Soltrix India Private Limited	Associate
Quantum Equity Advisors Private Limited	Sponsor's subsidiary

Other Schemes of the Fund

Quantum Long Term Equity Fund

Quantum Liquid Fund

Quantum Gold Fund

Quantum Index Fund

Quantum Equity Fund of Funds

Transaction, if any with the above mentioned related parties as defined under Accounting Standard 18 and Regulation 25(8) of the SEBI Regulation are provided below:

Name of the related party	Nature of transactions	Year ended March 2010	Bal as at Mar 31, 2010	Year ended March 2009	Bal as at Mar 31, 2009
Quantum Asset Management Company Private Limited	Management Fees	124,326.25	15,853.49	8,737.99	3,898.09
Quantum Trustee Company Private Limited	Trusteeship Fees (inclusive of Service Tax)	22,060.00		514.84	

Brokerage and commission paid to associates as per SEBI circular SEBI/IMD/CIR No 18/198647/2010 dated March 15, 2010.

a) Brokerage paid to Associates Companies during the last two fiscal years:-

Name of Associate Company	Nature of Association/ Nature of relation	Period covered	Value of tr (in Rs. Cr. & value of tr of the	% of total ransaction	(Rs Cr & brokerag	erage % of total ge paid by fund)
HDFC Securities Limited	Associate Broker	April 01, 2008 - March 31, 2009	Nil	Nil	Nil	Nil
HDFC Securities Limited	Associate Broker	April 01, 2009 - March 31, 2010	0.01 Cr.	1.24%	@	1.22%

b) Commission paid to Associate Companies during the last two fiscal years:-

Name of Associate Company	Nature of Association/ Nature of relation	Period covered	Business given (Rs. Cr. & % of total business received by the fund)	Commission paid (Rs & % of total commission paid by the fund)
Quantum Information	Associate Company	April 01, 2008 -	0.11 Cr. & 0.23%	Nil
Services Private Limited		March 31, 2009		
Quantum Information	Associate Company	April 01, 2009 -	@ & 0.01%	Nil
Services Private Limited		March 31, 2010		

[@] Figures less than 0.01 crores

(28) CASH FLOW STATEMENT

As per applicability norms of Accounting Standard 3 on 'Cash Flow Statement' issued by ICAI, disclosure is not required, as the scheme turnover (revenues) are not exceeding the applicable norms.

As per our report of even date attached

For Haribhakti & Co.

Chartered Accountants

sd/-**Chetan Desai**

Partner

Membership No: 17000

sd/-

(Director)

Mr. Jagdish Capoor (Chairman)

Mr. Satish Mehta

(Director)

sd/-

For Quantum Trustee Company Private Limited

For Quantum Asset Management

Company Private Limited

Mr. Ajit Dayal (Chairman)

sd/-**Mr. I.V. Subramaniam** sd/-**Mr. Jimmy A. Patel** (Chief Executive Officer) sd/-**Mr. Atul Kumar** (Fund Manager)

Place : Mumbai Date : July 23, 2010

HISTORICAL PER UNIT STATISTICS

Sr. No.		Particulars	Quantum Tax Saving Fund As on March 31, 2010	Quantum Tax Saving Fund As on March 31, 2009
		Face Value	Rs. 10/-	Rs. 10/-
(a)	Net .	Assets Value, per unit		
	i)	Growth Plan	19.076	9.979
	ii)	Dividend Plan	19.070	9.972
(b)		s Income per-unit broken up into the following ponents		
	(i)	income other than profit on sale of investment, per unit	0.1592	0.0244
	(ii)	income from profit on inter scheme sales / transfer of investment per unit	-	-
	(iii)	income from profit on sale of investment to third party, per unit	1.3215	-
	(iv)	transfer to revenue account from past years' reserve, per unit	-	-
(c)		regate of expenses, write off, amortisation and ges, per-unit	0.2893	0.0367
(d)	Net	unrealized appreciation in value of investments	4.7781	0.1730
(e)	Net	Income per unit (excluding unrealized appreciation)	1.1914	(0.0122)
(f)	i)	Highest sale price per unit		
		Growth Plan	19.145	10.371
		Dividend Plan	19.139	10.371
	ii)	Lowest sale price per unit		
		Growth Plan	10.060	9.086
		Dividend Plan	10.053	9.086
	iii)	Highest repurchase price per unit		
		Growth Plan	19.145	10.371
		Dividend Plan	19.139	10.371
	iv)	Lowest repurchase price per unit		_
		Growth Plan	10.060	9.086
		Dividend Plan	10.053	9.086
(g)	(Exc	o of expenses to average daily net assets by % luding unrealized depreciation and amortization of erred revenue expenditure)	2.50%	0.68%
(h)		o of income to Average daily net assets by % lusive of unrealized appreciation)	12.80%	0.45%

AUDITORS' REPORT

TO

THE BOARD OF TRUSTEES OF

QUANTUM MUTUAL FUND

We have audited the attached Balance Sheet of the "Quantum Equity Fund of Funds" of Quantum Mutual Fund as at March 31, 2010 and the Revenue Account for the period ended on that date, which we have signed under reference to this report. These financial statements are the responsibility of the Management of the Trustees and Asset Management companies. Our responsibility is to express an opinion on these financial statements based on our audit.

We conducted our audit in accordance with auditing standards generally accepted in India. Those standards require that we plan and perform the audit to obtain reasonable assurance about whether the financial statements are free of material misstatements. An audit includes examining, on a test basis, evidence supporting the amounts and disclosures in the financial statements. An audit also includes assessing the accounting principles used and significant estimates made by the management, as well as evaluating the overall financial statement presentation. We believe that our audit provides a reasonable basis for our opinion.

We report that:

- 1. We have obtained all the information and explanations, which to the best of our knowledge and belief were necessary for the purpose of our audit.
- 2. The Balance Sheet and the Revenue Account dealt with by this report are in agreement with the books of account of the scheme.
- 3. In our opinion, the valuation methods for non-traded securities are fair and reasonable and are in accordance with the guidelines for valuation issued by SEBI, under the regulation.
- 4. In our opinion, the Balance Sheet and the Revenue Account dealt with by this report have been prepared in accordance with the Accounting Policies and Standards as specified in the Ninth Schedule of the SEBI (Mutual Funds) Regulations, 1996 as amended up to date.
- 5. In our opinion, and to the best of our information and according to the explanations given to us, the said financial statements give the information required by the SEBI (Mutual Funds) Regulations, 1996 as applicable and give a true and fair view in conformity with the accounting principles generally accepted in India:
 - i) in the case of the Balance Sheet, of the state of affairs of the Scheme as at March 31, 2010; and
 - ii) in the case of the Revenue Account, of the surplus of the Scheme for the period ended on that date

For HARIBHAKTI & CO.

Chartered Accountants

sd/-

CHETAN DESAI

Partner Membership No 17000

Firm No 103523w

Place: Mumbai Date: July 23, 2010

QUANTUM EQUITY FUND OF FUNDS BALANCE SHEET AS AT MARCH 31, 2010

		Schedule	March 31, 2010 Amount (Rs)
LIABILITIES			
Unit Capital		'A'	10,087,980
Reserves and Surplus		'B'	2,660,043
Current Liabilities and	Provisions	'C'	46,157
Total			12,794,180
ASSETS			
Investments		'D'	12,647,446
Other Current Assets		'E'	146,734
Total			12,794,180
Notes forming part of	Accounts	'F'	

QUANTUM

As per our report of even date attached

For Haribhakti & Co.

Chartered Accountants

sd/-

Chetan Desai

Partner

Membership No: 17000

For Quantum Trustee Company Private Limited

Mr. Jagdish Capoor

(Chairman)

(Director)

oor

Mr. Satish Mehta

(Director) sd/-

For Quantum Asset Management Company Private Limited

sd/-**Mr. Ajit Dayal** (Chairman) sd/-Mr. I.V. Subramaniam

Mr. Jimmy A. Patel (Chief Executive Officer)

sd/-**Mr. Arvind Chari** (Fund Manager)

Place : Mumbai Date : July 23, 2010

QUANTUM EQUITY FUND OF FUNDS REVENUE ACCOUNT FOR THE YEAR ENDED MARCH 31, 2010

Schedule	March 31, 2010 Amount (Rs)
INCOME	
Interest	12,102
Profit on sale / redemption of investments (Other than inter-scheme transfer / sale)	125,305
Load Income	11,639
Total	149,046
EXPENSES AND LOSSES	
Management Fees	33,576
Marketing & Selling Expenses	9,164
Audit Fees	11,030
Registrar & Transfer Agent's fees	27,519
Other operating expenses	38,680
Insurance Premium	3,014
Less: Excess of Expenditure over permissible limit recovered from AMC	(72,619)
Total	50,364
Net Surplus / (Deficit) for the period	98,682
APPROPRIATION ACCOUNT FOR THE PERIOD ENDED MARCH 31, 2010	
Net Surplus brought forward from previous year	-
Net Surplus / (Deficit) for the period	98,682
Transferred (to) / from Equalisation Account	19,926
Net Surplus / (Deficit) carried forward	118,608
Notes forming parts of Accounts F	

As per our report of even date attached

For Haribhakti & Co.

Chartered Accountants

sd/-

Chetan Desai

Partner

Membership No: 17000

For Quantum Trustee Company Private Limited

sd/-**Mr. Jagdish Capoor**

(Chairman)

sd/-**Mr. Satish Mehta**

(Director) sd/-

For Quantum Asset Management M

sd/-**Mr. Ajit Dayal** (Chairman) sd/-**Mr. I.V. Subramaniam** (Director)

Mr. Jimmy A. Patel (Chief Executive Officer)

sd/-**Mr. Arvind Chari** (Fund Manager)

Place : Mumbai Date : July 23, 2010

Company Private Limited

SCHEDULES FORMING PART OF THE BALANCE SHEET AS AT MARCH 31, 2010

ι	Jnits	March 31, 2010 Amount (Rs)
SCHEDULE 'A'		7 6 (1.0)
UNIT CAPITAL		
(Face Value of Rs. 10 Each)		
Unit Capital (Opening Balance)	-	-
Add: Subscription during new fund offer period 585	,425	5,854,249
Add: Subscription during the period 494	1,249	4,942,490
Less: Redemption during the period70),876	708,759
Unit Capital (Closing Balance) 1,008	,798	10,087,980
SCHEDULE 'B'		
RESERVES & SURPLUS		
Unit Premium		
Opening Balance		-
Add/(Less): Net Additions/(Deduction) during the period		771,631
Less: Transferred (to) / from Equalisation Account		(19,926)
Closing Balance		751,705
Equalisation Account		
Transferred from / (to) Unit Premium Reserve		19,926
Less: Transferred to / (from) Revenue Account	_	(19,926)
Closing Balance	_	
Unrealised appreciation in the value of Investments		
Opening Balance		-
Add: Net change during the year		1,789,730
	_	1,789,730
Appropriation Account		
Surplus/Deficit carried forward	_	118,608
Total Reserves & Surplus	_	2,660,043
SCHEDULE 'C'		
CURRENT LIABILITIES & PROVISIONS		
Management Fees Payable		5,176
Audit Fees Payable		9,927
Registrar Fees Payable		25,498
Other Expense Payable		720
TDS Payable		4,836
Total	_	46,157
SCHEDULE 'D'		
SCHEDULE 'D' INVESTMENTS		
Mutual Fund Units		11,947,901
Collateralised Borrowing & Lending Obligation		699,545
Total		12,647,446
SCHEDULE 'E'		
OTHER CURRENT ASSETS Balances with Banks in Current Account, including cheques on hand		86,172
Recievable from AMC		60,471
Interest Receivable		91
Total	-	146,734
iotai	=	1+0,734

SCHEDULE 'F'

Notes:

1. ORGANISATION

Quantum Equity Fund of Funds ("the Scheme") is an openended Equity Fund of Funds Scheme of Quantum Mutual Fund and was launched on June 26, 2009. Quantum Mutual Fund has been sponsored by Quantum Advisors Private Ltd. Quantum Asset Management Company Private Limited incorporated under the Companies Act, 1956 has been appointed as an Asset Management Company. The duration of the scheme is perpetual. The Scheme closed for initial subscription on July 13, 2009, and is currently open for ongoing subscription.

In accordance with the SEBI (Mutual Funds) Regulations, 1996 ('the SEBI Regulations'), the Board of Directors of Quantum Trustee Company Private Limited ('the Trustee') has appointed Quantum Asset Management Company Private Limited ('the AMC') to manage the Fund's affairs and operate its Schemes. The investment objective of the scheme is to generate long-term capital appreciation by investing in a portfolio of open-ended diversified equity schemes of mutual funds registered with SEBI. There can be no assurance of positive returns from following the stated investment strategy. The Scheme offers its investors a Dividend Plan and Growth Plan (collectively 'the Plans').

2. SIGNIFICANT ACCOUNTING POLICIES

(2.1) BASIS OF ACCOUNTING

The scheme maintains its books of accounts on an accrual basis. These financial statement have been prepared in accordance with the accounting policies and standards specified in the ninth schedule of SEBI Regulations and amendments thereto as applicable.

(2.2) INVESTMENTS

Investments are accounted on the trade date. The Scheme uses the average cost method for determining the realized gain or loss on sale of investments. In case of interest bearing securities though investments are accounted on the trade date, interest accrues from the settlement date. However, the effect of all investments traded during the financial year is recorded and reflected in the financial statements for that year. The cost of investments includes cost of acquisition, brokerage, stamp duty and any charge included in broker's brought note.

(2.3) PORTFOLIO VALUATION

- Investments in Mutual Funds are valued at the last declared net assets value (NAV) per unit.
- II. Instruments bought on 'repo' basis are valued at the resale price after deduction of applicable interest upto the date of resale.
- III. Following the issue of the guidance note on accounting for investment in the financial statements of mutual funds by The Institute of Chartered Accountant of India (pursuant to the Eleventh Schedule of the Regulation 1996 and pending further clarification from SEBI) net unrealized appreciation/depreciation in the value of investments is

determined separately for each category of investments. Further the change in net unrealized appreciation/depreciation, if any between the two balance sheet dates/date of determination is recognized in the Revenue Account. Unrealized appreciation is reduced from the distributable income at the time of distribution of income. At the end of this financial year, the balance in the revenue account including change in the net unrealised appreciation/depreciation in the value of investments is transferred to Reserve Fund

(2.4) INVESTMENT INCOME

Interest income is recorded on an accrual basis. In respect of interest bearing instruments income has been accrued on a day to day basis as it is earned. Where fixed income securities are acquired at premium or discount to the redemption value, such premium or discount is amortized on a straight line basis over the period of redemption. Dividend income earned by the scheme has been recognised on the date the share is quoted on an ex-dividend basis. Profit/loss on sale of investment is accounted for in the year in which the contract for sale is entered into. The cost is calculated on the basis of weighted average cost of investment.

(2.5) EXIT LOAD INCOME

Exit Load collected from the investor is credited to the revenue account.

(2,6) NET ASSET VALUE FOR GROWTH / DIVIDEND PLANS

The net asset value of the units of the scheme is determined separately for units issued under the Growth / Dividend Plans.

For reporting the net asset value for the Plans, daily income earned, including realized and unrealized gain or loss in the value of investments and expenses incurred by the Scheme are allocated to the Plans in proportion to the value of units outstanding.

(2.7) UNIT PREMIUM RESERVE

Upon issue and redemption of units, the net premium or discount to the face value of units is adjusted against the unit premium reserve of the scheme, after an appropriate portion of the issue proceeds and redemption payout is credited or debited respectively to the income equalization reserve.

(2.8) EQUALISATION RESERVE

The purpose of Equalization Account is to maintain per unit distributable surplus so that continuing unitholders' share of distributable surplus remains unchanged on issue or redemption of units. The total distributable surplus (without considering unrealised appreciation) upto the date of issue/redemption of units have been taken into account for the purpose of ascertaining the amount to be transferred to Equalization Account. The net balance in this account is transferred to the Revenue Account at the end of the year.

(2.9) INVESTMENT MANAGEMENT FEES

The Scheme has paid or provided for investment management fees payable to the AMC for managing the Scheme at a percentage of the average daily net asset values recorded by the Scheme, such that the investment manager fees chargeable to the Scheme does not exceeds 0.75% of the average daily net asset values recorded by the Scheme. All costs, charges and expenses incurred by AMC in the administration and execution of the activities of the Scheme, except costs allowed to be charged to the Scheme under the Securities and Exchange Board of India (Mutual Fund) Regulation, 1996 and amendments thereto, as applicable, are on their own account for which they receive investment management fees

(2.10) TRUSTEE FEES

Pursuant to the Trust Deed dated October 7, 2005 between Quantum Advisors Private Limited (Settlor) and Quantum Trustee Company Private Limited (Trustee) and the offer document of the scheme, the Fund is authorized to pay the Trustee a fee, for rendering service as a Trustee of the Fund

(2.11) REGISTRAR & TRANSFER AGENT FEES

Karvy Computershare Private Limited provides registrar and share transfer services to the scheme for which it receives registrar and share transfer fees.

(2.12) INCOME TAX

No Provision for taxation has been made as the schemes qualify as recognized mutual fund under section 10(23D) of the Income –Tax Act, 1961.

3. NOTES TO ACCOUNTS

(1) PLANS

The Scheme has two Plans - Growth Plan and Dividend Plan. A combined Balance Sheet and Revenue Account is prepared for the Scheme.

(2) VALUE OF INVESTMENT AS ON MARCH 31, 2010

The Cost and Market Value/Fair Value of Investment as on March 31, 2010 is given below.

SR. NO.	CECTIBILIES		MARKET VALUE (Rs.)	
NO.		March 31, 2010		
1.	Mutual Fund Units	10,158,170.29	11,947,901.88	
2.	CBLO/Reverse Repo	699,544.82	699,544.82	
	TOTAL	10,857,715.11	12,647,446.70	

(3) NON PERFORMING INVESTMENTS

Type of Investments	Carrying Value Amount (Rs.)	Market value Amount (Rs.)	Provisions
NIL	NIL	NIL	NIL

(4) NAV

Net Asset Value (NAV) per unit having a Face Value of Rs. 10 as on March 31, 2010

SCHEME	March NAV (March 31, 2008)
Growth Plan	12.6360
Dividend Plan	12.6380

(5) AGGREGATE APPRECIATION AND DEPRECIATION IN THE VALUE OF INVESTMENTS

Aggregate appreciation and depreciation in value of investments as on March 31, 2010 is as follows:

Particulars	March 31, 2010 (Rs.)
Mutual Fund Units	
Appreciation	1,789,730
Depreciation	-
Net Appreciation/ Depreciation	1,789,730

(6) AGGREGATE VALUE OF PURCHASE AND SALE OF INVESTMENTS

Purchases (excluding Reverse repos, Call money & Fixed deposits) - Rs. 11,212,000/-

- As a percentage of average daily net assets is 116.31 %
 Sales / Redemptions (excluding Reverse repos, Call money & Fixed deposits) Rs. 1,182,532/-
- As a percentage of average daily net assets is 12.27%

(7) INCOME AND EXPENDITURE

The total income and expenditure and these amounts as a percentage of the Scheme's average daily net assets on an annualized basis are provided below:

Income (excluding unrealized appreciation)

- Amount Rs. 149,046.00
- As a percentage of average daily net assets 1.55 %

Expenditure

- Amount Rs. 50,364.00
- As a percentage of average daily net assets 0.52 %

(8) INVESTMENT MANAGEMENT FEES

Investment Management Fees has been computed on the basis of Average Daily Net Asset of the Scheme accrued on a daily basis. Average daily Net Asset is Rs. 9,639,592.94 & fees charged 0.35%, Management Fees accrued during the period is Rs. 33,576 /-.

(9) CONTRACTS PENDING DELIVERIES

There were no contracts for sale or purchase pending deliveries as on March 31, 2010.

(10) MOVEMENT IN UNIT CAPITAL

Particulars	2009)-10
	Units	Amount
Units of Rs 10/- each fully paid up		
Growth Plan		
Opening	-	-
Issued	-	-
- New Fund Offer	497,550.45	4,975,504.50
- During the period	343,145.78	3,431,457.80
Redeemed during the period	58,830.86	588,308.60
Outstanding, end of period	781,865.37	7,818,653.70
Dividend Plan		
Opening		
Issued		
-New Fund Offer	87,874.48	878,744.80
-During the period	151,103.27	1,511,032.70
Redeemed during the period	12,045.05	120,450.50
Outstanding, end of period	226,932.70	2,269,327.00
Grand Total		
Opening		
Issued		
- New Fund Offer	585,424.93	5,854,249.30
-During the period	494,249.05	4,942,490.50
Redeemed during the period	70,875.91	708,759.10
Outstanding, end of period	1,008,798.07	10,087,980.70

QUANTUM MUTUAL FUND

(11) DISCLOSURE UNDER REGULATIONS 25 (8) OF THE SEBI REGULATIONS – PAYMENTS OF FEES TO ASSOCIATE COMPANIES

Quantum Equity Fund of Funds has made NIL payment to Associate companies during the year ended March 31, 2010

(12) INVESTMENTS IN GROUP COMPANIES

Quantum Equity Fund of Funds has made NIL investment in group companies during the year ended March 31, 2010

(13) ACCOUNTING POLICY

There is no change in the accounting policy during the year ended March 31, 2010

(14) LARGE HOLDINGS

Unit holders holding over 25% of the Scheme of NAV is NIL as at the end of the year March 31, 2010

(15) DISCLOSURE UNDER REGULATION 25(11) OF THE SECURITY AND EXCHANGE BOARD OF INDIA (MUTUAL FUNDS) REGULATIONS, 1996 AS AMENDED - NIL

(16) SUPPLEMENTARY INVESTMENT PORTFOLIO INFORMATION AND INDUSTRYWISE CLASSIFICATION

Details of investment portfolio and industry wise classification of the Scheme's investments in each category of investments at March 31, 2010, are presented below. The industry and company exposures are stated as a percentage of the Scheme's net assets as at March 31, 2010, as well as the aggregate investments in each investment category.

Sr.		Name of the Instrument	Industry	Quantity	Market	% to	% of
No.			Classification		value Amount	Inv. Category	Net Assets
					(Rs. Lakhs)		
	Equity	y & Equity related					
a)		Mutual Fund					
	1	HDFC Equity Fund – Growth	Mutual Fund	10,148.68	23.98	20.07%	
	2	DSP BlackRock Equity Fund - Regular Plan – Growth	Mutual Fund	157,967.09	23.32	19.52%	
	3	HDFC Top 200 Fund – Growth	Mutual Fund	12,083.70	22.20	18.58%	
	4	SBI Magnum Multiplier Plus Scheme - 93 –Growth	Mutual Fund	29,185.99	21.95	18.37%	
	5	HSBC Equity Fund – Growth	Mutual Fund	21,066.57	20.08	16.81%	
	6	Sundaram BNP Paribas Select Focus-Growth	Mutual Fund	9,478.05	7.94	6.65%	
		Total			119.47	100.00%	93.72%
b)	Cash	& Equivalent					
	1	CBLO/Reverse Repo Investment			7.00		5.49%
	2	Net Receivables/ (Payables)			1.01		0.79%
		Total			8.01		6.28%
		GRAND TOTAL			127.48		100.00%

(17) INITIAL ISSUE EXPENSES

No initial Issue Expenses were charged to Quantum Equity Fund of Funds

(18) BORROWING

The scheme has not made any borrowing during the period March 31, 2010

(19) DERIVATIVES

The scheme has no exposure to derivative products, foreign securities, ADR's and GDR's.

(20) TRUST DEED

On written request, present and prospective unit holder/investors can obtain copy of the Trust Deed, the Annual Report (at a price) and the text of the relevant scheme.

(21) BONUS

No bonus has been declared by the Scheme during the period ended March 31, 2010

(22) ANNUAL REPORT REQUEST

The unit holders, if they so desire, may request for the Annual Report of the AMC.

(23) UNDERWRITING

The scheme has not undertaken any underwriting obligation during the period March 31, 2010

(24) PRIOR PERIOD COMPARATIVES

As this is the first financial statement of the scheme since the date of its launch, there are no prior period comparisons.

(25) SEGMENT REPORTING

As per disclosure requirement under Accounting Standard 17 on 'Segment Reporting' issued by ICAI the scheme operates only in one segment viz. to primarily generate returns, based on schemes' investment objective.

(26) CONTINGENT LIABILITIES

The Contingent Liabilities as on 31st March 2010 is NIL

(27) RELATED PARTY TRANSACTIONS

The scheme has entered into transactions with various related parties. The information required in this regard in accordance with Accounting Standard 18 i.e. Related Party Disclosure issued by the ICAI and Regulation 25(8) of the SEBI Regulation is provided below.

Related party relationships

Name	Description of relationship
Quantum Advisors Private Limited	Sponsor
Quantum Asset Management Co Private Limited	Asset Management Company
Quantum Trustee Company Private Limited	Trustee
Quantum Information Services Private Limited	Associate
Helpyourngo.com India Private Limited	Associate
Equitymaster India Limited	Associate
Equitymaster Agora Research Private Limited	Associate
Personalfn Insurance Services India Limited	Associate
Mymakaan Private Limited	Associate
Menlo Oak Venture Investments	Associate
Primary Real Estate Advisors Private Limited	Associate
Primary Real Estate Advisors Limited, Mauritius	Associate
QIEF Management LLC	Associate
Principal Real Estate Investment Private Limited	Associate
Centre for Monitoring Indian Economy Private Limited	Associate
Geojit Financial Services Limited	Associate
Geojit Credits Private Limited	Associate
Soltrix India Private Limited	Associate
Quantum Equity Advisors Private Limited	Sponsor's subsidiary

Other Schemes of the Fund

Quantum Long Term Equity Fund

Quantum Liquid Fund

Quantum Gold Fund

Quantum Index Fund

Quantum Tax Saving Fund

Transaction, if any with the above mentioned related parties as defined under Accounting Standard 18 and Regulation 25(8) of the SEBI Regulation are provided below:

Name of the related party	Nature of transactions	Year ended March 2010	Balance as at March 31, 2010		Balance as at March 31, 2009
Quantum Asset Management Company Private Limited	Management Fees	33,576.00	5,176.00	-	-

Brokerage and commission paid to associates as per SEBI circular SEBI/IMD/CIR No 18 / 198647 /2010 dated March 15, 2010.

- a) Brokerage paid to Associates Companies during the last two fiscal years:- Nil
- b) Commission paid to Associate Companies during the last two fiscal years:-

Name of Associate Company	Nature of Association/ Nature of relation	Period covered	Business given (Rs. Cr. & % of total business received by the fund)	Commission paid (Rs & % of total commission paid by the fund)
Quantum Information Services Private Limited	Associate Company	July 20, 2009 - March 31, 2010	0.03 cr. & 0.09%	Nil

(28) CASH FLOW STATEMENT

As per applicability norms of Accounting Standard 3 on 'Cash Flow Statement' issued by ICAI, disclosure is not required, as the scheme turnover (revenues) is not exceeding than the applicable norms.

QUANTUM

As per our report of even date attached

For Haribhakti & Co.

Chartered Accountants

sd/-

Chetan Desai

Partner

Membership No: 17000

For Quantum Trustee Company Private Limited

sd/-Mr. Jagdish Capoor

Mr. Satish Mehta

(Chairman)

(Director)

sd/-

sd/-Mr. I.V. Subramaniam

Mr. Jimmy A. Patel

sd/-**Mr. Arvind Chari**

For Quantum Asset Management Company Private Limited

Mr. Ajit Dayal (Chairman)

(Director)

(Chief Executive Officer)

(Fund Manager)

Place : Mumbai Date : July 23, 2010

HISTORICAL PER UNIT STATISTICS

Sr. No.		Particulars	Quantum Equity Fund of Funds As on March 31, 2010
		Face Value	Rs. 10/-
(a)		Net Assets Value, per unit	
	(i)	Growth Plan	12.636
	(ii)	Dividend Plan	12.638
(b)		Gross Income per-unit broken up into the following components	
	(i)	income other than profit on sale of investment, per unit	0.0120
	(ii)	income from profit on inter scheme sales / transfer of investment per unit	-
	(iii)	income from profit on sale of investment to third party, per unit	0.1242
	(iv)	transfer to revenue account from past years' reserve, per unit	-
(c)		Aggregate of expenses, write off, amortisation and charges, per-unit	0.0499
(d)		Net unrealized appreciation in value of investments	1.7741
(e)		Net Income per unit (excluding unrealized appreciation)	0.0863
(f)	(i)	Highest sale price per unit	
		Growth Plan	12.794
		Dividend Plan	12.795
	ii)	Lowest sale price per unit	
		Growth Plan	10.292
		Dividend Plan	10.292
	iii)	Highest repurchase price per unit	
		Growth Plan	12.600
		Dividend Plan	12.600
	iv)	Lowest repurchase price per unit	
		Growth Plan	10.140
		Dividend Plan	10.140
(g)		Ratio of expenses to average daily net assets by % (Excluding unrealized depreciation and amortization of deferred revenue expenditure)	0.52%
(h)		Ratio of income to Average daily net assets by % (excluding of unrealized appreciation)	1.55%

MUTUAL FUND Profit with Process

NOTES

NOTES

NOTES

The difference between...

Nervously following TV channels v/s

Believing in your investments

Worrying about market swings

Investing for the long term



So, are you an investor in the stock markets or are you an investor in the

Quantum Long Term Equity Fund

Begin Investing for as low as Rs. 100/- per day through Daily SIP

TO KNOW MORE

SMS <QUANTUM>

56677

Toll Free (BSNL): 1800-22-3863 Call: 022-6144-7800

Email: Info@QuantumAMC.com



Investment Objective: Quantum Long -Term Equity Fund's (QLTEF) investment objective is to achieve long-term capital appreciation by investing primarily in shares of companies that will typically be included in the BSE 200 index and are in a position to benefit from the anticipated growth and development of the Indian economy and its markets. Asset Allocation: QLTEF will primarily invest in Equity and Equity related securities, but may invest in money market instruments and liquid schemes of mutual funds to meet liquidity needs. Terms of Issue: QLTEF is an open-ended Equity Scheme offering Growth and Dividend Options. The units can be subscribed/redeemed at the applicable NAV, subject to applicable load on all business days. Entry Load: N.A. Exit Load: On repurchase/redemption/switchout within 6 months of allotment-4%, after 6 months but within 12 months of allotment-3%, after 12 months but within 18 months of allotment-2%, after 18 months but within 24 months of allotment-1%, after 24 months of allotment-Nil. Risk Factors: All Mutual Funds and securities investments are subject to market risks including uncertainty of dividend distributions and the NAV of the schemes may go up or down depending upon the factors and forces affecting securities markets and there is no assurance or guarantee that the objectives of the scheme will be achieved. Quantum Long – Term Equity Fund, only the name of the scheme and does not in any manner indicate either the quality of the Scheme, its future prospects or returns. Scheme specific risk: Equity and Equity related instruments are by nature volatile and prone to price fluctuations due to both macro and micro factors. The Investor may lose money over short or long period due to fluctuation in Scheme's NAV in response to factors such as economic and political developments, changes in interest rates and market movement and over longer periods during market downturns. Trading volumes, settlement periods and transfer procedures may restrict the liquidity of these investments of the QLTEF. Statutory Details: Quantum Mutual Fund (the Fund) has been constituted as a Trust under the Indian Trusts Act, 1882. Sponsors: Quantum Advisors Private Limited. (liability of Sponsor limited to Rs. 1,00,000/-) Trustee: Quantum Trustee Company Private Limited. Investment Manager: Quantum Asset Management Company Private Limited (AMC). The Sponsor, Trustee and the Investment Manager are incorporated under the Companies Act, 1956. The past performance of the Sponsor / AMC/ Fund has no bearing on the expected performance of the scheme. Mutual Funds investments are subject to market risks. Please read the Scheme Information Document(s) / Key Information Memorandum(s) / Statement of Additional Information / Addendas carefully before investing. Scheme Information Document(s) /Key Information Memorandum(s)/ Statement of Additional Information can be obtained at any of our Investor Service Centers or at the office of the AMC at 505, Regent Chambers, 5th Floor, Nariman Point, Mumbai – 400 021 or on AMC website www.QuantumAMC.Com/www.QuantumMF.com

FUND RADAR

Mutual Fund Insight

Magazine by Value Research

Not only does it perform, it is also inexpensive

Quantum Long-Term Equity has set a fine precedence by reducing its expense ratio

Quantum Long Term Equity just got more attractive. On the one hand, its performance has impressed. On the other, its expense ratio has just fallen. Starting June 1, 2010 Quantum Long Term Equity Fund's expense ratio has been reduced from 2.05 per cent to 1.5 per cent.

Unlike other fund houses, Quantum Mutual Fund refused to walk the beaten path right from its inception. It is the only fund house that has refused to pay distributor commissions, ever. This asset management company (AMC) never subscribed to the new fund offer (NFO) mania and has a limited, but well thought out, product range. Little wonder that it is one of the smallest players around. Since the management is of the firm view that funds should be bought and not sold, it relies solely on performance. And that has been good.

Quantum Long Term Equity has a 5-star rating from Value Research. In 2007,the fund dipped in comparative performance because it refused to chase stocks when valuations went insane. The fund house believes in buying good businesses at the right price and refrains from needlessly churning its portfolios. Over the long run, it stands vindicated (see: Impressive Numbers). "We focus on a disciplined and structured investment process follows the value style of investing which, we believe, offer investors sustain-able long-term returns with sensi-ble risks," says Ajit Dayal, Director, Quantum Mutual Fund. Quantum Tax Saving was launched recently (December 2008) but has already made an impression: its 1-year return of 39 per cent as on June 11, 2010 is way ahead of the category average (24%).

As of now, 17 funds fall in the category of 5-star rated, diversified equity funds. Of these, the one with the least expense ratio is IDFC Premier Equity Plan A (1.19%).

Quantum Long Term Equity now follows (1.50%). The rest all have higher expense ratios with the most expensive being ING Dividend Yield, Fortis Dividend Yield and Religare Contra, all at 2.50 per cent.

What's ironical is that the smallest fund house is passing on this benefit to investors. "I am shocked to see that equity funds with assets under management of thousands of crores have expense ratios higher than ours," says a vocal Dayal. "Mutual funds with larger assets should have lower expense ratios - that is the benefit of operational leverage: spreading your fixed costs over a larger pool of fund assets. But that is clearly not the case. It would be interesting to see how much of those expenses are payments made to distributors - payments made from the pockets of investors." Quantum Long Term Equity collected just Rs 11 crore at its launch in February 2006. Today its assets stand at Rs 52.84 crore.

Since distributors don't sell these products, the fund house provides investors with the option of buying its funds online (via the AMC website) or from the mutual fund trading platforms, NSE MFSS and BSE StAR MF.

Quantum AMC has refused to pay distributor commissions ever. It never subscribed to the NFO mania and has a limited, but well thought out, range of products

Impressive Numbers

Returns as on June 11, 2010	Quantum Long Term Equity	Cat Arg(Equity Obversified)
1-year	38.91	24.29
2-year	21.71	10.19
3-year	15.57	7.95

All returns in percentage

This article was first published by Mutual Fund Insight magazine in their issue dated 15" June 2010 and has been reproduce here with the written permission of the publishers. The views, figures and itsulantons neerstaned above are of the magazine cross. The contents of Mutual Fund insight published by Value Research India Phoste Climited (the "Magazine") are not intended to serve as professional advice or guidance and the Magazine based on the contents thereof. You are strongly advised to verify the contents before taking any investment or other decision based on the contents of the Magazine. The article is meant for general reading purposes only and is not meant to serve as a professional guide for investions. The made should execute due outflor and/or seet independent professional advice before entering this any commercial or business relativestrip or making any investment decision or entering into any financial obligation based on any information, statement or opinion what is contained, provided or expressed in Adaption or on the financial decision and or septiment of the provided or expressed in Adaption to the Investment Manager, The Treate or any of their respective direction, employees, affiliates or represent the formation, information, information, and or septiment of their respective direction, employees, affiliates or represent in information.