# QUANTUM **GOLD FUND**

An Open Ended Scheme Replicating/ Tracking Gold

# 🖉 Investment Objective

To generate returns that are in line with the performance of gold and gold related instruments subject to tracking errors. investment in However, gold related instruments will be made if and when SEBI permits mutual funds to invest, in gold related instruments. The Scheme is designed to provide returns that before expenses, closely correspond to the returns provided by gold.

### **Scheme Features**

### **Fund Manager**

#### Mr. Chirag Mehta

Work experience: 19 years. He has been managing this fund since May 01, 2009

#### Ms. Ghazal Jain

Work experience: 4.1 years. She has been managing this fund since June 2, 2020



### Category of Scheme

Exchange Traded Fund

#### i Inception Date (Date of Allotment)

February 22, 2008

### Declaration of Net Asset Value (NAV)

Every Business Day

#### ₹ Entry / Sales Load

Not Applicable

#### S Total Expense Ratio (As on month end)

TER specified are the actual expenses charged (i.e. effective rate) as at the end of the month.

#### Total TER = 0.77%

{Base TER 0.70% (Inclusive of 0.40% Management Fees & 0.30% Other Expanses) + 0.07% GST (18% GST on 0.40% Management Fees)}

### Benchmark Index

Domestic Price of Physical Gold

### Minimum Application Amount (Under each Option)

Directly with Fund: The investors can create / redeem in exchange of Portfolio Deposit and Cash Component in creation unit size at NAV based Price. On the Exchange: Approx equal to price of 1/2 gram of Gold quoted on the NSE. On NSE, the units can be purchased / sold in minimum lot of 1 units and in multiples therefore.



**M** 

### Investment Options

Growth



# QUANTUM GOLD FUND

An Open Ended Scheme Replicating/ Tracking Gold

## **Scheme Features**

### 🔁 Redemption Proceeds

Processed through RTGS/NEFT mode on T+3 basis from the date of transaction where theinvestor's Bank details are available.

Processed through cheque on T+3 basis from the date of transaction where the required Bank details of investor are not available.

## Exit Load

#### Nil

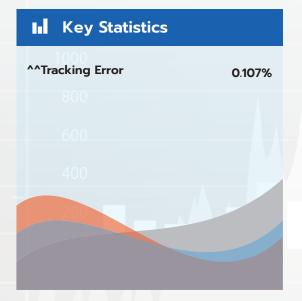
(retail investor can exit the scheme only through secondary market)

NAV (as on April 30, 2021)	(₹/Unit)
Growth Option	2021.5309

AUM ₹(In Crores) (as on April 30, 2021)				
Average AUM*	Absolute AUM			
127.55 128.89				

\*Cumulative Daily AUM / No of days in the month

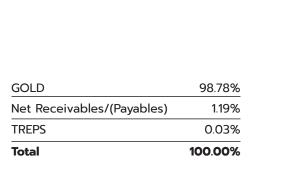
Gold	No. of Bars
GOLD .995 Purity 1KG BAR at Mumbai Location	245
GOLD .995 Purity 1KG BAR at Ahmedabad Locatio	n 14
GOLD .999 Purity 100 Gram at Ahmedabad Location	on 130
GOLD .999 Purity 100 Gram BAR at Mumbai Locati	ion 10

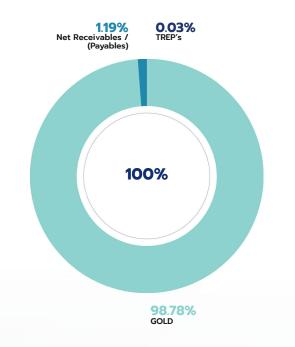


Brokerages & Commissions Details	
Brokerages on Investments for April 2021	NIL
Distributor commissions for April 2021	NIL
Portfolio Turnover Ratio (Last one year)	14.93%



### Asset Allocation (% of Net Assets) as on April 30, 2021





### 🔿 Quantum Gold Fund Performance as on April 30, 2021

The Scheme is managed by Chirag Mehta and Ghazal Jain.

Mr. Chirag Mehta is the Fund Manager managing the scheme since May 1, 2009 and Ms. Ghazal Jain is the Associate Fund Manager managing the scheme since June 2, 2020

For other Schemes Managed by Mr. Chirag Mehta and Ms. Ghazal Jain please see page no. 4 & 5

### Performance of the Scheme

Quantum Gold Fund

		rent Value ₹10,00 beginning of a				
		Benchmark	Additional Benchmark		Benchmark	Additional Benchmark
Period	Scheme Returns (%)	Domestic Price of Gold Returns (%)			Domestic Price of Gold (₹)	CRISIL 10 Year Gilt Index (₹)
Since Inception (22nd Feb 2008)	9.74%	10.59%	6.86%	34,097	37,730	24,002
Apr 29, 2011 to Apr 30, 2021 (10 years)	6.57%	7.63%	7.32%	18,903	20,881	20,275
Apr 30, 2014 to Apr 30, 2021 (7 years)	6.48%	7.55%	8.44%	15,529	16,654	17,636
Apr 29, 2016 to Apr 30, 2021 (5 years)	7.89%	8.94%	7.30%	14,624	15,349	14,231
Apr 30, 2018 to Apr 30, 2021 (3 years)	13.37%	14.44%	9.43%	14,577	14,995	13,107
Apr 30, 2020 to Apr 30, 2021 (1 year)	-1.17%	-0.37%	4.38%	9,883	9,963	10,438

Past performance may or may not be sustained in the future.

Returns are net of total expenses and are calculated on the basis of Compounded Annualized Growth Rate (CAGR). The Scheme being Exchange Traded Fund has one plan to invest through stock exchange and having a single expense structure. Refer to the section "GIPS Compliance" on Page no. 4 for GIPS related disclosure.



Name of Instrument	Quantity	Market/ Fair Value (₹ in Lakhs)	% to Net Assets
Gold			
1. GOLD .995 Purity 1KG BAR at Mumbai Location	245	11,425.53	88.64%
2. GOLD .995 Purity 1KG BAR at Ahmedabad Location	14	652.24	5.06%
3. GOLD .999 Purity 100 Gram at Ahmedabad Location	130	607.89	4.72%
4. GOLD .999 Purity 100 Gram BAR at Mumbai Location	10	46.81	0.36%
Total of Gold		12,732.47	98.78%
MONEY MARKET INSTRUMENTS			
A. TREPS*		4.10	0.03%
Net Receivable/(payable)		152.69	1.19%

**Grand Total** 

\* Cash & Cash Equivalents

### 🚊 GIPS Compliance

A) Quantum Asset Management Company Pvt. Ltd. claims compliance with the Global Investment Performance Standards (GIPS<sup>®</sup>). GIPS<sup>®</sup> is a registered trademark of CFA Institute. CFA Institute does not endorse or promote this organization, nor does it warrant the accuracy or quality of the content contained herein.

12,889.26

100.00%

B) Indian Rupee (INR) is the currency used to express performance and other statistics.

### PERFORMANCE OF THE FUNDS MANAGED BY CHIRAG MEHTA

### QUANTUM MULTI ASSET FUND OF FUNDS

Mr. Chirag Mehta Co-managing along with Mr. Nilesh Shetty since July 11, 2012.

Period	Apr 30, 2020 to		Apr 30, 2018 to		Apr 29, 2016 to	
	Apr 30, 2021 (1 year)		Apr 30, 2021 (3 years)		Apr 30, 2021 (5 years)	
	Scheme Benchmark		Scheme	Benchmark	Scheme	Benchmark
	Return (%) Return*		Return (%)	Return*	Return (%)	Return*
Quantum Multi Asset Fund of Funds - Direct Plan	16.00%	20.01%	8.55%	11.49%	9.21%	11.22%
Quantum Multi Asset Fund of Funds - Regular Plan	15.63%	20.01%	8.30%	11.49%	NA	NA

Past performance may or may not be sustained in the future. Load is not taken into consideration in Scheme Return Calculation.

"Benchmark has been changed from Crisil Composite Bond Fund Index (40%) + S&P BSE SENSEX Total Return Index (40%) + Domestic price of gold (20%) to CRISIL Composite Bond Fund Index (20%) + S&P BSE Total Return Index (40%) + CRISIL Liquid Index (25%) + Domestic Price of Gold (15%) with effective from April 01, 2021. It is a customized index and it is rebalanced daily.

Returns are net of total expenses and are calculated on the basis of Compounded Annualized Growth Rate (CAGR).

Different Plans shall have different expense structure.

Mr. Chirag Mehta manages 5 schemes of the Quantum Mutual Fund. Mr. Nilesh Shetty manages 2 schemes of the Quantum Mutual Fund.



### QUANTUM INDIA ESG EQUITY FUND

Mr. Chirag Mehta Co-managing along with Ms. Sneha Joshi since July 12, 2019.

Period	Apr 30, 2020 to Apr 30, 2021 (1 year)		Apr 30, 2018 to Apr 30, 2021 (3 years)		Apr 29, 2016 to Apr 30, 2021 (5 years)	
	Scheme Return (%) NIFTY 100 ESG TRI Returns <sup>#</sup> (%)		Scheme Return (%)	NIFTY 100 ESG TRI Returns <sup>#</sup> (%)	Scheme Return (%)	NIFTY 100 ESG TRI Returns <sup>#</sup> (%)
Quantum India ESG Equity Funds - Direct Plan	61.20%	54.08%	NA	NA	NA	NA
Quantum India ESG Equity Funds - Regular Plan	60.13%	54.08%	NA	NA	NA	NA

Past performance may or may not be sustained in the future.

Different Plans shall have a different expense structure.

Returns are net of total expenses and are calculated on the basis of Compounded Annualized Growth Rate (CAGR).

Mr. Chirag Mehta manages 5 Schemes and Ms. Sneha Joshi manages 1 Scheme of the Quantum Mutual Fund.

#Benchmark Return

### QUANTUM EQUITY FUND OF FUNDS

Mr. Chirag Mehta is managing the fund since November 01, 2013.

Period	Apr 30, 2020 to Apr 30, 2021 (1 year)		Apr 30, 2018 to Apr 30, 2021 (3 years)		Apr 29, 2016 to Apr 30, 2021 (5 years)	
	Scheme Return (%) S&P BSE 200 TRI Returns <sup>#</sup> (%)		Scheme Return (%)	S&P BSE 200 TRI Returns <sup>#</sup> (%)	Scheme Return (%)	S&P BSE 200 TRI Returns <sup>#</sup> (%)
Quantum Equity Fund of Funds - Direct Plan - Growth Option	47.42%	53.92%	8.30%	11.46%	12.83%	15.09%
Quantum Equity Fund of Funds - Regular Plan - Growth Option	47.06%	53.92%	8.09%	11.46%	NA	NA

Past performance may or may not be sustained in the future. Load is not taken into consideration in Scheme Return Calculation. "Benchmark returns.

Returns are net of total expenses and are calculated on the basis of Compounded Annualized Growth Rate (CAGR).

Different Plans shall have different expense structure.

Mr. Chirag Mehta manages 5 schemes of the Quantum Mutual Fund.

#### 400

### PERFORMANCE OF THE FUNDS MANAGED BY CHIRAG MEHTA & GHAZAL JAIN

#### QUANTUM GOLD SAVINGS FUND

Mr. Chirag Mehta managing the scheme since May 19, 2011 and Ms. Ghazal Jain Co-managing the scheme since June 2, 2020.

Period	Apr 30, 2020 to Apr 30, 2021 (1 year)		Apr 30, 2018 to Apr 30, 2021 (3 years)		Apr 29, 2016 to Apr 30, 2021 (5 years)		
	Scheme Return (%) Domestic Price of Gold Returns# (%)		Scheme Return (%)	Domestic Price of Gold Returns <sup>#</sup> (%)	Scheme Return (%)	Domestic Price of Gold Returns <sup>#</sup> (%)	
Quantum Gold Savings Fund - Direct Plan	-3.38%	-0.37%	13.17%	14.44%	8.19%	8.94%	
Quantum Gold Savings Fund - Regular Plan	-3.46%	-0.37%	13.05%	14.44%	NA	NA	

Past performance may or may not be sustained in the future.

#Benchmark returns.

Returns are net of total expenses and are calculated on the basis of Compounded Annualized Growth Rate (CAGR).

Different Plans shall have different expense structure.

Mr. Chirag Mehta manages 5 Schemes and Ms. Ghazal Jain manages 2 Schemes of the Quantum Mutual Fund.



# Product Labeling

Name of the Scheme	This product is suitable for investors who are seeking*	Riskometer
Quantum Gold Fund (An Open Ended Scheme Replicating / Tracking Gold)	<ul> <li>Long term returns</li> <li>Investments in physical gold.</li> </ul>	Investors understand that their principal will be at Moderately High Risk

\*Investors should consult their financial advisers if in doubt about whether the product is suitable for them. The Risk Level of the Scheme in the Riskometer is based on the portfolio of the scheme as on April 30, 2021.

Tax on Capital Gains#	Resident Individuals & HUF	FII's / Overseas Financial Organisations	Partnership Firm	Non Resident Indians	Indian Companies	Foreign Companies
Long Term	20% with Indexation	10% without Indexation	20% with Indexation	20% without Indexation (on transfer of long term capital assets being listed securities)	20% with Indexation	20% without Indexation (on transfer of long term capital assets being listed securities)
Short Term	Maximum 30%	30%	30%	Maximum 30%	30%	40%

"The mentioned Tax Rates shall be increased by applicable surcharge, If any, Health and Education Cess @ 4% where ever as applicable.

Equity oriented schemes will also attract Securities Transaction Tax (STT) @ 0.001% at the time of redemption and switch to other schemes.

Stamp Duty applicable on Investors subscription unit transactions including Switch in as per the rate mentioned in the Amendments to Indian Stamp Act, 1899

TRANSACTION CHARGES: No Transaction Charges shall be deducted from the investment amount for applications received.

TCS @ 0.075% applicable on all creation and redemption transactions till 31/03/2021. Effective 1st April, 2021 TCS rate would be 0.10 %.

#### ^^ Note:

Tracking Error is calculated on Annualised basis using 3 years history of daily returns. Definitions

Tracking Error: is a measure of how closely a fund follows the index to which it is benchmarked. The more passively the fund is managed, the smaller the tracking error. In the case of Exchange Traded Funds, the lower the Tracking Error, the better

\*Portfolio Turnover Ratio is the percentage of a funds assets that have changed over the course of a year

