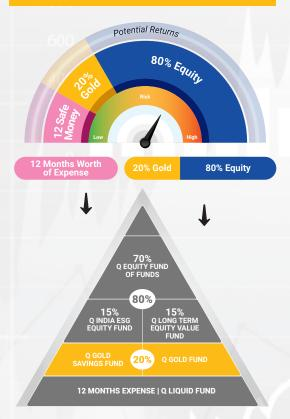
QUANTUM GOLD FUND An Open Ended Scheme Replicating/ Tracking Gold

Investment Objective

To generate returns that are in line with the performance of gold and gold related instruments subject to tracking errors. However, investment in gold related instruments will be made if and when SEBI permits mutual funds to invest, in gold related instruments. The Scheme is designed to provide returns that before expenses, closely correspond to the returns provided by gold.

Now start small to build your gold allocation with QGF



*Please note the above is a suggested fund allocation and not to be considered as an investment advice or recommendation

Scheme Features

Fund Manager

Ms. Ghazal Jain

Work experience: 4.7 years. She has been managing this fund since June 2, 2020

Category of Scheme

Exchange Traded Fund



Inception Date (Date of Allotment)

February 22, 2008



Declaration of Net Asset Value (NAV)

Every Business Day

₽

Entry / Sales Load

Not Applicable



Total Expense Ratio (As on month end)

TER specified are the actual expenses charged (i.e. effective rate) as at the end of the month.

Total TER = 0.78%

{Base TER 0.70% (Inclusive of 0.42% Management Fees & 0.28% Other Expenses) + 0.08% GST (18% GST on 0.42% Management Fees)}

ii

Benchmark Index

Tier I Benchmark - Domestic Price of Physical Gold

•

Minimum Application Amount (Under each Option)

Directly with Fund: The investors can create / redeem in exchange of Portfolio Deposit and Cash Component in creation unit size at NAV based Price. On the Exchange: Approx equal to price of 1/100 gram of Gold quoted on the NSE. On NSE, the units can be purchased / sold in minimum lot of 1 units and in multiples therefore.



Investment Options

Growth



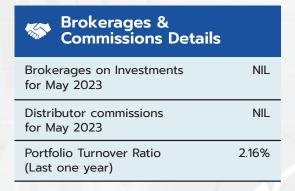
Scrip Code

QGOLDHALF



QUANTUM GOLD FUND An Open Ended Scheme Replicating/ Tracking Gold

**Tracking Error 0.163%



★ Scheme Features

Redemption Proceeds

Processed through RTGS/NEFT mode on T+2 basis from the date of transaction where theinvestor's Bank details are available.

Processed through cheque on T+2 basis from the date of transaction where the required Bank details of investor are not available.

Exit Load

KIH

(retail investor can exit the scheme only through secondary market)

NAV (as on May 31, 2023)	(₹/Unit)
Growth Option	51.0512

AUM ₹(In Crores)

(as on May 31, 2023)

Average AUM*	Absolute AUM
169.69	168.06

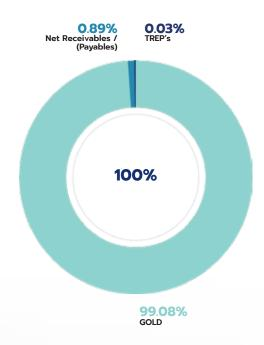
^{*}Cumulative Daily AUM / No of days in the month

Gold No. of	Bars	
GOLD .995 Purity 1KG BAR at Mumbai Location	253	
GOLD .999 Purity 100 Gram BAR at Mumbai Location 20		
GOLD .995 Purity 1KG BAR at Ahmedabad Location 15		
GOLD .999 Purity 100 Gram BAR at Ahmedabad Location	75	





10%
)3%
39%
8%



Quantum Gold Fund Performance as on May 31, 2023

The Scheme is managed by **Ghazal Jain**.

Ms. Ghazal Jain is the Fund Manager managing the scheme since June 2, 2020

800

600

Performance of the Scheme

Quantum Gold Fund

				Current Value ₹10,000 Invested at the beginning of a given period		
Period	Scheme Returns (%)	Tier I - Benchmark# Returns (%)	Additional Benchmark Returns (%)##	Scheme Returns (₹)	Tier I - Benchmark# Returns (₹)	Additional Benchmark Returns (₹)##
Since Inception (22nd Feb 2008)	10.02%	10.89%	6.33%	43,054	48,543	25,558
May 31, 2013 to May 31, 2023 (10 years)	7.10%	8.15%	5.99%	19,862	21,896	17,890
May 31, 2016 to May 31, 2023 (7 years)	9.77%	10.82%	6.06%	19,213	20,529	15,095
May 31, 2018 to May 31, 2023 (5 years)	12.96%	14.01%	6.84%	18,397	19,266	13,922
May 29, 2020 to May 31, 2023 (3 years)	7.29%	8.23%	3.16%	12,354	12,682	10,979
May 31, 2022 to May 31, 2023 (1 year)	16.19%	17.26%	10.04%	11,619	11,726	11,004

^{*}Domestic Price of physical gold, ***CRISIL 10 Year Gilt Index.

Past performance may or may not be sustained in the future.

Returns are net of total expenses and are calculated on the basis of Compounded Annualized Growth Rate (CAGR).

The Scheme being Exchange Traded Fund has one plan to invest through stock exchange and having a single expense structure.

Refer to the section "GIPS Compliance" on Page no. 4 for GIPS related disclosure.



Portfolio as on May 31, 2023 QUANTUM GOLD FUND

Name of Instrument	Quantity	Market/ Fair Value (₹ in Lakhs)	% to Net Assets
Gold			
1. GOLD .995 Purity 1KG BAR at Mumbai Location	253	15,178.43	90.32%
2. GOLD .995 Purity 1KG BAR at Ahmedabad Location	15	899.91	5.35%
3. GOLD .999 Purity 100 Gram BAR at Ahmedabad Location	75	451.56	2.69%
4. GOLD .999 Purity 100 Gram BAR at Mumbai Location	20	120.41	0.72%
Total of Gold		16,650.31	99.08%
MONEY MARKET INSTRUMENTS			
A. TREPS*		4.56	0.03%
Net Receivable/(payable)		151.17	0.89%
Grand Total		16,806.04	100.00%

^{*} Cash & Cash Equivalents



GIPS Compliance

- A) Quantum Asset Management Company Pvt. Ltd. claims compliance with the Global Investment Performance Standards (GIPS®). GIPS® is a registered trademark of CFA Institute. CFA Institute does not endorse or promote this organization, nor does it warrant the accuracy or quality of the content contained herein.
- Indian Rupee (INR) is the currency used to express performance and other statistics.

Product Labeling

	Name of the Scheme & Tier I Benchmark	This product is suitable for investors who are seeking*	Risk-o-meter of Scheme	Risk-o-meter of Tier I Benchmark	
	Quantum Gold Fund (An Open Ended Scheme Replicating / Tracking Gold) Tier I Benchmark: Domestic Price of physical gold	Long term returns Investments in physical gold	Investors understand that their principal will be at High Risk	Magazine Mag	

^{*}Investors should consult their financial advisers if in doubt about whether the product is suitable for them.

a) Tax On Income Distribution (IDCW Option)

INVESTOR	INCOME TAX RATE	TDS
Resident Individuals/HUF /Domestic Company	Applicable Slab rates + Surcharge as applicable + 4 % Health & Education Cess	10% (if income distributed is more than Rs.5,000 during Financial Year)
Non-Resident	20% plus Surcharge as applicable + 4% Health & Education Cess	20% plus Surcharge as applicable + 4% Health & Education Cess

b) Tax on Capital Gains* (For Investment done on or after 1st April, 2023)	Short Term (Irrespective of Holding Period)
Resident Individuals , HUF , Domestic Companies	Applicable Slab Rates - Maximum 30%
FII's	Applicable Slab Rates - Maximum 30%
Non-Resident Indians	Applicable Slab Rates - Maximum 30% (TDS deducted @ 30%)

^{*}The mentioned Tax Rates shall be increased by applicable surcharge if any, Health and Education Cess @4%. For further details on Taxation please refer the clause of Taxation of SAI. Investment done prior to 1st April , 2023, earlier Tax structure would be applicable.

Equity oriented schemes will also attract Securities Transaction Tax (STT) @ 0.001% at the time of redemption and switch to other schemes.

Stamp Duty applicable on Investors subscription unit transactions including Switch in as per the rate mentioned in the Amendments to Indian Stamp Act,1899

TRANSACTION CHARGES: No Transaction Charges shall be deducted from the investment amount for applications received

TCS @ 0.075% applicable on all creation and redemption transactions till 31/03/2021. Effective 1st April, 2021 TCS rate would be 0.10%.

Tracking Error is calculated on Annualised basis using 3 years history of daily returns.

Tracking Error: is a measure of how closely a fund follows the index to which it is benchmarked. The more passively the fund is managed, the smaller the tracking error. In the case of Exchange Traded Funds, the lower the Tracking Error, the better

*Portfolio Turnover Ratio is the percentage of a funds assets that have changed over the course of a year

