QUANTUM DYNAMIC BOND FUND

An Open Ended Dynamic Debt Scheme Investing Across Duration

Investment Objective

To generate income and capital appreciation through active management of portfolio consisting of short term, long term debt and money market instruments.

Scheme Features



Fund Manager

Mr. Pankaj Pathak

Work experience: 10 years. He has been managing this fund since March 01, 2017

Category of Scheme

Dynamic Bond Fund

Inception Date (Date of Allotment)

May 19, 2015

Declaration of Net Asset Value (NAV)

Every Business Day

Entry / Sales Load

Not Applicable

Total Expense Ratio (As on month end)

TER specified are the actual expenses charged (i.e. effective rate) as at the end of the month.

Direct Plan - Total TER = 0.61%

{Base TER 0.55% (Inclusive of 0.36% Management Fees & 0.19% Other Expenses) + 0.06% GST (18% GST on 0.36% Management Fees)}

Regular Plan - Total TER = 0.73%

{Base TER 0.67% (Inclusive of 0.36% Management Fees & 0.19% Other Expenses & 0.12% Distributor Commission) + 0.06% GST (18% GST on 0.36% Management Fees)}

Benchmark Index

CRISIL Composite Bond Fund Index

Minimum Application Amount(Under each Option)

Purchase: ₹500/- and in multiples of ₹1/- thereafter. Additional Purchase: ₹500/- and in multiples of ₹1/-thereafter/ 50 units



QUANTUM DYNAMIC BOND FUND An Open Ended Dynamic Debt Scheme Investing Across Duration

800 600

Macaulay's Duration

Weighted Average Maturity as on January 31, 2021 Weighted Average Maturity (In years) At the end of the month 7.17 Modified Duration 5.53

5.70

Brokerages & Commissions Details				
Brokerages on Investments for January 2021	NIL			
Distributor commissions paid during January 2021	₹2,848.20			
Portfolio yield	5.59%			

Scheme Features



Investment Options

Growth Option, Monthly Dividend Payout Option and Monthly Dividend Reinvestment Option

Redemption Proceeds

Processed through RTGS/NEFT mode on T+1 basis from the date of transaction where the investor's Bank details are available.

Processed through cheque on T+1 basis from the date of transaction where the required Bank details of investor are not available.

Exit Load

Nil

NAV (as on January 29, 2021)	Direct Plan (₹/Unit)	Regular Plan (₹/Unit)
Monthly Dividend Option	10.3666	10.4533
Growth Option	16.3472	16.2778

AUM ₹(In Crores) (as on January 31, 2021)					
Average AUM* Absolute AUM					
76.29 77.08					


^{*}Cumulative Daily AUM / No of days in the month

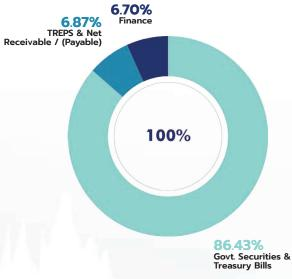


Dividend History - Monthly Dividend option	Gross Dividend per unit (Rs.)			
Record Date	Direct Plan Regular Plan			
	Individual/Non Individual	Individual/Non Individual		
25-Nov-20	0.07776603	0.07781667		
28-Dec-20	0.05299934	0.05213587		
25-Jan-21	0.04112847	0.04214427		

^{*}Investors are paid dividend post deduction of TDS on Gross Dividend as applicable as per Finance Act 2020

Asset Allocation & Rating Profile (% of Net Assets) as on January 31, 2021



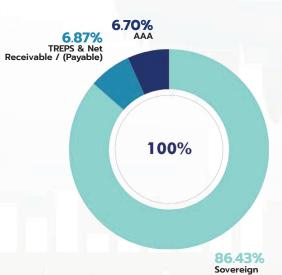


Sovereign 86.43%

TREPS & Net Receivable / (Payable) 6.87%

AAA 6.70%

Total 100.00%



Quantum Dynamic Bond Fund Performance as on January 29, 2021

The Scheme is managed by Mr. Pankaj Pathak.

Mr. Pankaj Pathak is the Fund Manager managing the scheme since March 01, 2017

For other Schemes Managed by Mr. Pankaj Pathak please see page no. 5



Performance of the Scheme

Quantum Dynamic Bond Fund - Direct Plan - Growth Option

		nt Value ₹10,000 l peginning of a give				
	Benchmark Additional Benchmark					Additional Benchmark
Period	Scheme Returns (%)	CRISIL Composite Bond Fund Index Returns (%)	CRISIL 10 Year Gilt Index Returns (%)	Scheme (₹)	CRISIL Composite Bond Fund Index Returns (₹)	CRISIL 10 Year Gilt Index (₹)
Since Inception (19th May 2015)	8.99%	9.01%	7.81%	16,347	16,362	15,357
Jan 29, 2016 to Jan 29, 2021 (5 years)	9.01%	9.12%	7.93%	15,402	15,477	14,654
Jan 31, 2018 to Jan 29, 2021 (3 years)	8.46%	9.67%	9.04%	12,754	13,186	12,963
Jan 31, 2020 to Jan 29, 2021 (1 year)	8.88%	11.34%	9.16%	10,886	11,130	10,914

Past performance may or may not be sustained in the future.

Different Plans shall have a different expense structure.

Refer to the section "GIPS Compliance" on Page no. 5 for GIPS related disclosure.

Returns are net of total expenses and are calculated on the basis of Compounded Annualized Growth Rate (CAGR).

Performance of the Scheme

Regular Plan

Quantum Dynamic Bond Fund - Regular Plan - Growth Option

Current Value ₹10,000 Invested at the beginning of a given period

	the b	eginning of a give	en perioa			
	Benchmark Additional Benchmark				Benchmark	Additional Benchmark
Period	Scheme Returns (%)	CRISIL Composite Bond Fund Index Returns (%)	CRISIL 10 Year Gilt Index Returns (%)	Scheme (₹)	CRISIL Composite Bond Fund Index Returns (₹)	CRISIL 10 Year Gilt Index Returns (₹)
Since Inception (01st Apr 2017)	7.66%	8.47%	6.53%	13,274	13,657	12,747
Jan 31, 2018 to Jan 29, 2021 (3 years)	8.33%	9.67%	9.04%	12,710	13,186	12,963
Jan 31, 2020 to Jan 29, 2021 (1 year)	8.74%	11.34%	9.16%	10,872	11,130	10,914

Past performance may or may not be sustained in the future.

Different Plans shall have a different expense structure.

Refer to the section "GIPS Compliance" on Page no. 5 for GIPS related disclosure.

Returns are net of total expenses and are calculated on the basis of Compounded Annualized Growth Rate (CAGR)

Regular plan launched on 1 April 2017 but not yet completed 5 years period since its launch.

Portfolio as on January 31, 2021 QUANTUM DYNAMIC BOND FUND

Name of Instrument	Rating	Market Value In Lakhs	% to Net Asset	Yield to Maturity
DEBT INSTRUMENTS A) Listed /Awaiting listing on Stock Exchanges				
i. Bonds				
1. 6.4% NABARD Sr 20K NCD (MD 31/07/2023)	ICRA AAA	516.66	6.70%	4.93%
Total of Bonds		516.66	6.70%	
ii. Government Securities		7/8	775	
1. 5.77% GOI (MD 03/08/2030)	Sovereign	2,960.91	38.41%	5.95%
2. 6.45% GOI (MD 07/10/2029)	Sovereign	2,050.17	26.60%	6.07%
3. 5.15% GOI (MD 09/11/2025)	Sovereign	1,491.01	19.34%	5.29%
4. 7.17% GOI (MD 08/01/2028)	Sovereign	107.38	1.39%	5.86%
5. 7.37% GOI (MD 16/04/2023)	Sovereign	53.05	0.69%	4.44%
Total of Government Securities	. / 1001/1	6,662.52	86.43%	- 6
B. Privately Placed/Unlisted		NIL	NIL	NIL
C. Securitized Debt Instruments		NIL	NIL	NIL
Total of Debt Instruments		7,179.18	93.13%	LAV
MONEY MARKET INSTRUMENTS				
a. TREPS*		353.48	4.59%	3.23%
Net Receivable/(payable)		175.21	2.28%	
Grand Total		7,707.87	100.00%	

^{*}Cash & Cash Equivalents





GIPS Compliance

- A) Quantum Asset Management Company Pvt. Ltd. claims compliance with the Global Investment Performance Standards (GIPS®). GIPS® is a registered trademark of CFA Institute. CFA Institute does not endorse or promote this organization, nor does it warrant the accuracy or quality of the content contained herein.
- B) Indian Rupee (INR) is the currency used to express performance and other statistics.

PERFORMANCE OF THE FUNDS MANAGED BY PANKAJ PATHAK

QUANTUM LIQUID FUND

Mr. Pankaj Pathak is the Fund Manager managing the scheme since March 01, 2017.

Period	Jan 31, 2020 to Jan 31, 2021 (1 year)		Jan 31, 2018 to Jan 31, 2021 (3 years)		Jan 31, 2016 to Jan 31, 2021 (5 years)	
	Scheme Return (%)	Crisil Liquid Fund Index Returns# (%)	Scheme Return (%)	Crisil Liquid Fund Index Returns# (%)	Scheme Return (%)	Crisil Liquid Fund Index Returns# (%)
Quantum Liquid Fund - Direct Plan - Growth Option	3.50%	4.40%	5.35%	6.24%	5.77%	6.57%
Quantum Liquid Fund - Regular Plan - Growth Option	3.40%	4.40%	5.27%	6.24%	NA	NA

Past performance may or may not be sustained in the future.

#Benchmark returns

Returns are net of total expenses and are calculated on the basis of Compounded Annualized Growth Rate (CAGR)

Different Plans shall have different expense structure.

Mr. Pankaj Pathak manages 2 schemes of the Quantum Mutual Fund.

Regular plan launched on 1st April 2017 but not yet completed 5 years period since its launch.

Product Labeling

Name of the Scheme	This product is suitable for investors who are seeking*	Riskometer
Quantum Dynamic Bond Fund (An Open Ended Dynamic Debt Scheme Investing Across Duration)	 Regular income over short to medium term and capital appreciation Investment in Debt / Money Market Instruments / Government Securities. 	Investors understand that their principal will be at Moderate Risk

*Investors should consult their financial advisers if in doubt about whether the product is suitable for them The Risk Level of the Scheme in the Riskometer is based on the portfolio of the scheme as on January 31, 2021.

Tax on Capital Gains#	Resident Individuals & HUF	FII's / Overseas Financial Organisations	Partnership Firm	Non Resident Indians	Indian Companies	Foreign Companies
Long Term	20% with Indexation	10% without Indexation	20% with Indexation	10% without Indexation (on transfer of long term capital assets being unlisted securities)	20% with Indexation	10% without Indexation (on transfer of long term capital assets being unlisted securities)
Short Term	Maximum 30%	30%	30%	Maximum 30%	30%	40%

[&]quot;The mentioned Tax Rates shall be increased by applicable surcharge, If any, Health and Education Cess @ 4% where ever as applicable. Equity oriented schemes will also attract Securities Transaction Tax (STT) @ 0.001% at the time of redemption and switch to other schemes.

Stamp Duty applicable on Investors subscription unit transactions including Switch in as per the rate mentioned in the Amendments to Indian Stamp Act, 1899

TRANSACTION CHARGES: No Transaction Charges shall be deducted from the investment amount for applications received in the Regular Plan.

