# **QUANTUM** LIQUID FUND An Open Ended Liquid Scheme

# **ී Investment Objective**

To provide optimal returns with low to moderate levels of risk and high liquidity through judicious investments in money market and debt instruments.

## **Scheme Features**



# **Fund Manager**

#### Mr. Pankaj Pathak

Work experience: 11.6 years. He has been managing this fund since March 01, 2017



# **Category of Scheme**

Liquid Fund



#### Inception Date (Date of Allotment)

April 07, 2006



#### Declaration of Net Asset Value (NAV)

Every Business Day

#### **Entry / Sales Load**

Not Applicable



#### Total Expense Ratio (As on month end)

TER specified are the actual expenses charged (i.e. effective rate) as at the end of the month.

#### Direct Plan: Total TER = 0.16%

{Base TER 0.14% (Inclusive of 0.11% Management Fees & 0.03% Other Expenses) + 0.02% GST (18% GST on 0.11% Management Fees)}

#### Regular Plan - Total TER = 0.26 %

{Base TER 0.24% (Inclusive of 0.11% Management Fees & 0.03% Other Expenses & 0.10% Distributor Commission) + 0.02% GST (18% GST on 0.11% Management Fees)}



#### **Benchmark Index**

Crisil Liquid Fund Index



## **Minimum Application Amount** (Under each Option)

Growth Option: ₹5,000/-and in multiples of ₹1/- thereafter. Monthly Dividend Option: ₹10,000/- and in multiples of ₹1/-

Daily Dividend Reinvestment Option: ₹1,00,000/- and in multiples of ₹1/- thereafter. Additional Investment: ₹500/and in multiples of ₹1/- thereafter /50 units (For all options)





1000

9/0/0

# Weighted Average Maturity as on February 28, 2021

Weighted Average Maturity					
At the end of the month	40				
Average during the month	43				
Modified Duration	39				
Macaulay's Duration	39				

Brokerages & Commissions Details						
Brokerages on Investments for February 2021	NIL					
Distributor commissions paid during February 2021	₹ 42,698.86					
Portfolio yield	3.14%					

## Scheme Features



#### **Investment Options**

Growth, Daily Dividend Reinvestment & Monthly Dividend Option – Two facilities (I) Dividend Re - Investment Facility, (ii) Dividend Payout Facility

# Redemption Proceeds

Processed through RTGS/NEFT mode on T+1 basis from the date of transaction where the investor's Bank details are available.

Processed through cheque on T+1 basis from the date of transaction where the required Bank details of investor are not available

# **Exit Load**

For complete details on Exit Load please refer page no. 5

NAV (as on February 28, 2021)	Direct Plan (₹/Unit)	Regular Plan (₹/Unit)
Daily Dividend Option	10.0072	10.0010
Monthly Dividend Option	10.0119	10.0088
Growth Option	27.7148	27.6409

# AUM ₹(In Crores)

(as on February 28, 2021)

Average AUM\* 617.95 Absolute AUM 645.70

The mentioned Tax Rates shall be increased by applicable surcharge, If any, Health and Education Cess @ 4% where ever as applicable. Equity oriented schemes will also attract Securities Transaction Tax (STT) @ 0.001% at the time of redemption and switch to other schemes.

Stamp Duty applicable on Investors subscription unit transactions including Switch in as per the rate mentioned in the Amendments to Indian Stamp Act, 1899

**TRANSACTION CHARGES:** No Transaction Charges shall be deducted from the investment amount for applications received in the Regular Plan.




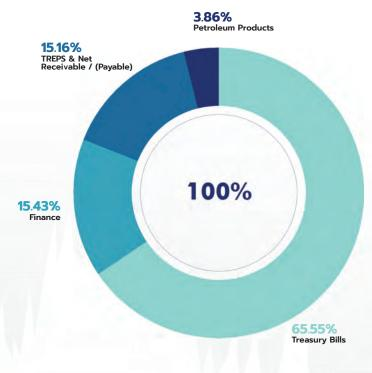
<sup>\*</sup>Cumulative Daily AUM / No of days in the month


Dividend History - Monthly Dividend option	Gross Dividend per unit (Rs.)			
Record Date	Direct Plan Regular Plan			
	Individual/Non Individual	Individual/Non Individual		
28-Dec-20	0.02651060	0.02568890		
25-Jan-21	0.02144023	0.02016776		
25-Feb-21	0.02692252	0.02615683		

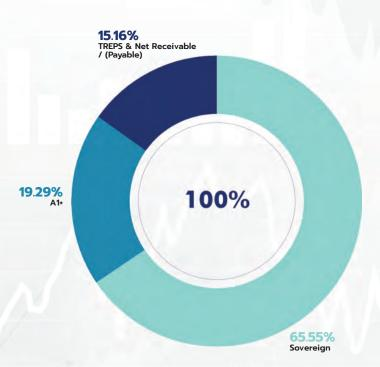
<sup>\*</sup>Investors are paid dividend post deduction of TDS on Gross Dividend as applicable as per Finance Act 2020

# Asset Allocation & Rating Profile (% of Net Assets) as on February 28, 2021













The Scheme is managed by Mr. Pankaj Pathak.

Mr. Pankaj Pathak is the Fund Manager managing the scheme since March 01, 2017.

For other Schemes Managed by Mr. Pankaj Pathak please see page no. 6

### Performance of the Scheme

Direct Plan

Quantum Liquid Fund - Direct Plan - Growth Option

Current Value ₹10,000 Invested at

					eginning of a g	iven period
		Benchmark	Additional Benchmark		Benchmark	Additional Benchmark
Period	Scheme Returns (%)	Crisil Liquid Fund Index Returns (%)	Crisil 1 year T-bill Index Returns (%)	Scheme (₹)	Crisil Liquid Fund Index (Rs.)	Crisil 1 year T-bill Index (Rs.)
Since Inception (07th Apr 2006)	7.08%	7.18%	6.34%	27,715	28,104	25,016
Feb 28, 2011 to Feb 28, 2021 (10 years)**	7.16%	7.55%	6.99%	19,983	20,721	19,663
Feb 28, 2014 to Feb 28, 2021 (7 years)**	6.42%	7.10%	7.07%	15,467	16,169	16,133
Feb 29, 2016 to Feb 28, 2021 (5 years)**	5.71%	6.51%	6.56%	13,202	13,710	13,742
Feb 28, 2018 to Feb 28, 2021 (3 years)**	5.28%	6.16%	6.64%	11,670	11,966	12,129
Feb 29, 2020 to Feb 28, 2021 (1 year)**	3.37%	4.27%	5.46%	10,337	10,427	10,546
Jan 31, 2021 to Feb 28, 2021 (1 month)*	3.34%	3.81%	4.54%	10,026	10,029	10,035
Feb 13, 2021 to Feb 28, 2021 (15 days)*	3.36%	3.71%	5.95%	10,014	10,015	10,024
Feb 21, 2021 to Feb 28, 2021 (7 days)*	2.90%	3.48%	4.88%	10,006	10,007	10,009

#### Past performance may or may not be sustained in the future.

Different Plans shall have a different expense structure.

Refer to the section "GIPS Compliance" on Page no. 6 for GIPS related disclosure

Returns are net of total expenses.

# Performance of the Scheme

Regular Plan

Quantum Liquid Fund - Regular Plan - Growth Option

Current Value ₹10,000 Invested at the beginning of a given period

					girining or a gr	ven penoa
		Benchmark	Additional Benchmark		Benchmark	Additional Benchmark
Period	Scheme Returns (%)	Crisil Liquid Fund Index Returns (%)	Crisil 1 year T-bill Index Returns (%)	Scheme (₹)	Crisil Liquid Fund Index (Rs.)	Crisil 1 year T-bill Index (Rs.)
Since Inception (01st Apr 2017)	5.37%	6.27%	6.38%	12,275	12,691	12,742
Feb 28, 2018 to Feb 28, 2021 (3 years)**	5.20%	6.16%	6.64%	11,644	11,966	12,129
Feb 29, 2020 to Feb 28, 2021 (1 year)**	3.27%	4.27%	5.46%	10,327	10,427	10,546
Jan 31, 2021 to Feb 28, 2021 (1 month)*	3.25%	3.81%	4.54%	10,025	10,029	10,035
Feb 13, 2021 to Feb 28, 2021 (15 days)*	3.27%	3.71%	5.95%	10,013	10,015	10,024
Feb 21, 2021 to Feb 28, 2021 (7 days)*	2.81%	3.48%	4.88%	10,005	10,007	10,009

#### Past performance may or may not be sustained in the future.

Different Plans shall have a different expense structure.

Refer to the section "GIPS Compliance" on Page no. 6 for GIPS related disclosure

\*Simple Annualized.

\*\*Returns for 1 year and above period are calculated on the basis of Compounded Annualized Growth Rate (CAGR).

Returns are net of total expenses.



<sup>\*</sup>Simple Annualized.

<sup>\*\*</sup>Returns for 1 year and above period are calculated on the basis of Compounded Annualized Growth Rate (CAGR)

### **Exit Load:**

Investor Exit Upon Subscription	% of Exit Load
Day 1	0.0070%
Day 2	0.0065%
Day 3	0.0060%
Day 4	0.0055%
Day 5	0.0050%
Day 6	0.0045%
Day 7 Onwards	NIL

Note: Redemption / Switched Outs will be done on First in First out (FIFO) basis.

The above mentioned Exit Load shall be equally applicable to Systematic Withdrawal Plan (SWP), Systematic Transfer Plan (STP) and Switches including existing installment of existing SIPs/ STPs / SWPs falling due after the effective date.

However, no exit load will be charged for switching between option / plan within the scheme.

Name of Instrument	Rating	Residual Maturity (in days)	Market Value (₹ in Lakhs)	% to Net Assets	Yield to Maturity
DEBT INSTRUMENTS					
A. Listed /Awaiting listing on Stock Exchanges		NIL	NIL	NIL	NIL
B. Privately Placed/Unlisted		NIL	NIL	NIL	NIL
C. Securitized Debt Instruments		NIL	NIL	NIL	NIL
Total of Debt Instruments			0.00	0.00%	
MONEY MARKET INSTRUMENTS					
A. Treasury Bills (T-Bill)		<u> </u>			
1. 364 Days Tbill (MD 15/04/2021)	Sovereign	46	9,961.93	15.43%	3.10%
2. 91 Days Tbill (MD 22/04/2021)	Sovereign	53	7,467.02	11.56%	3.10%
3. 91 Days Tbill (MD 29/04/2021)	Sovereign	60	4,975.07	7.70%	3.10%
4. 91 Days Tbill (MD 04/03/2021)	Sovereign	4	3,499.20	5.42%	2.80%
5. 364 Days Tbill (MD 25/03/2021)	Sovereign	25	3,493.00	5.41%	3.05%
6. 182 Days Tbill (MD 25/03/2021)	Sovereign	25	3,493.00	5.41%	3.05%
7. 91 Days Tbill (MD 27/05/2021)	Sovereign	88	3,473.70	5.38%	3.18%
8. 364 Days Tbill (MD 27/05/2021)	Sovereign	88	3,473.70	5.38%	3.18%
9. 364 Days Tbill (MD 30/03/2021)	Sovereign	30	2,493.87	3.86%	3.10%
Total of T-Bill			42,330.49	65.55%	NIL
B. Commercial Papers (CP)					
1. Export Import Bank of India CP (MD 04/03/2021)	CRISIL A1+	4	2,499.37	3.87%	3.05%
2. IRFC LTD CP (MD 12/04/2021)	CRISIL A1+	43	2,490.72	3.86%	3.24%
3. Indian Oil Corporation Ltd CP (MD 15/04/2021)	ICRA A1+	46	2,489.63	3.86%	3.38%
4. National Bank For Agri & Rural CP (MD 22/04/2021)	ICRA A1+	53	2,488.20	3.85%	3.33%
5. Export Import Bank of India CP (MD 14/05/2021)	CARE A1+	75	2,483.34	3.85%	3.31%
Total of CPs			12,451.26	19.29%	
C. TREPS*			8,685.78	13.45%	3.24%
Total of Money Market Instruments			63,467.53	98.29%	
Net Receivable/(payable)			1,102.20	1.71%	
Grand Total			64,569.73	100.00%	

<sup>\*</sup> Cash & Cash Equivalents



### **GIPS Compliance**

- A) Quantum Asset Management Company Pvt. Ltd. claims compliance with the Global Investment Performance Standards (GIPS®). GIPS® is a registered trademark of CFA Institute. CFA Institute does not endorse or promote this organization, nor does it warrant the accuracy or quality of the content contained herein.
- B) Indian Rupee (INR) is the currency used to express performance and other statistics.
- C) As per the SEBI Guidelines, in case of liquid fund, returns for the period of 7 days, 15 days and 1 month are to be provided using simple annualized method of calculating return. The SEBI requirements to provide such returns using simple annualized method of calculating returns are different from the GIPS requirements, which does not allow annualization of returns for periods less than one year

#### PERFORMANCE OF THE FUNDS MANAGED BY PANKAJ PATHAK

#### QUANTUM DYNAMIC BOND FUND

Mr. Pankaj Pathak is the Fund Manager managing the scheme since March 01, 2017.

Period	Feb 28, 2020 to Feb 26, 2021 (1 year)		Feb 28, 2018 to Feb 26, 2021 (3 years)		Feb 29, 2016 to Feb 26, 2021 (5 years)	
	Scheme Return (%)	Crisil Composite Bond Fund Index Returns# (%)	Scheme Return (%)	Crisil Composite Bond Fund Index Returns# (%)	Scheme Return (%)	Crisil Composite Bond Fund Index Returns# (%)
Quantum Dynamic Bond Fund - Direct Plan - Growth Option	5.60%	6.94%	8.38%	9.23%	8.78%	8.69%
Quantum Dynamic Bond Fund - Regular Plan - Growth Option	5.46%	6.94%	8.26%	9.23%	NA	NA

Past performance may or may not be sustained in the future.

#Benchmark returns.

Returns are net of total expenses and are calculated on the basis of Compounded Annualized Growth Rate (CAGR)

Different Plans shall have different expense structure

Mr. Pankaj Pathak manages 2 schemes of the Quantum Mutual Fund.

# Product Labeling

Name of the Scheme	This product is suitable for investors who are seeking*	Riskometer
Quantum Liquid Fund (An Open Ended Liquid Scheme)	Income over the short term     Investments in debt / money market instruments.	Investors understand that their principal will be at Low Risk

\*Investors should consult their financial advisers if in doubt about whether the product is suitable for them.

The Risk Level of the Scheme in the Riskometer is based on the portfolio of the scheme as on February 28, 2021.

Tax on Capital Gains#	Resident Individuals & HUF	FII's / Overseas Financial Organisations	Partnership Firm	Non Resident Indians	Indian Companies	Foreign Companies
Long Term	20% with Indexation	10% without Indexation	20% with Indexation	10% without Indexation (on transfer of long term capital assets being unlisted securities)	20% with Indexation	10% without Indexation (on transfer of long term capital assets being unlisted securities)
Short Term	Maximum 30%	30%	30%	Maximum 30%	30%	40%

"The mentioned Tax Rates shall be increased by applicable surcharge, If any, Health and Education Cess @ 4% where ever as applicable.

Equity oriented schemes will also attract Securities Transaction Tax (STT) @ 0.001% at the time of redemption and switch to other schemes.

Stamp Duty applicable on Investors subscription unit transactions including Switch in as per the rate mentioned in the Amendments to Indian Stamp Act,1899

TRANSACTION CHARGES: No Transaction Charges shall be deducted from the investment amount for applications received in the Regular Plan.

