

# **Marie 1** Investment Objective

To provide optimal returns with low to moderate levels of risk and high liquidity through judicious investments in money market and debt instruments.

### Scheme Features



# **Fund Manager**

#### Mr. Pankaj Pathak

Work experience: 11.6 years. He has been managing this fund since March 01, 2017



Liquid Fund



#### Inception Date (Date of Allotment)

April 07, 2006



### **Declaration of Net Asset Value (NAV)**

**Every Business Day** 

₹

### **Entry / Sales Load**

Not Applicable



#### Total Expense Ratio (As on month end)

TER specified are the actual expenses charged (i.e. effective rate) as at the end of the month.

#### Direct Plan: Total TER = 0.15%

{Base TER 0.14% (Inclusive of 0.063% Management Fees & 0.077% Other Expanses) + 0.01% GST (18% GST on 0.063% Management Fees)}

#### Regular Plan - Total TER = 0.25%

{Base TER 0.24% (Inclusive of 0.063% Management Fees & 0.077% Other Expanses & 0.10% Distributor Commission) + 0.01% GST (18% GST on 0.063% Management Fees)}



#### **Benchmark Index**

Crisil Liquid Fund Index



# Minimum Application Amount (Under each Option)

Growth Option: ₹5,000/-and in multiples of ₹1/- thereafter. Monthly Income Distribution cum Capital Withdrawal (IDCW) Option: ₹10,000/- and in multiples of ₹1/- thereafter. Daily Income Distribution cum Capital Withdrawal Reinvestment Option: ₹1,00,000/- and in multiples of ₹1/- thereafter. Additional Investment: ₹500/- and in multiples of ₹1/- thereafter /50 units (For all options)





# Weighted Average Maturity as on September 30, 2021

	Weighted Average Maturity	Days
Ī	At the end of the month	50
Ī	Average during the month	46
	Modified Duration	48
Ī	Macaulay's Duration	48

Brokerages & Commissions Details					
Brokerages on Investments for September 2021	NIL				
Distributor commissions paid during September 2021	₹16,355.17				
Portfolio yield	3.38%				

# Scheme Features



#### **Investment Options**

Growth, Daily Reinvestment of Income Distribution Cum Capital Withdrawal (IDCW) Option & Monthly Income Distribution cum Capital Withdrawal (IDCW) Option – Two facilities (a) Payout of Income Distribution Cum Capital Withdrawal (IDCW) Facility; and (b) Reinvestment of Income Distribution Cum Capital Withdrawal (IDCW) Facility

# Redemption Proceeds

Processed through RTGS/NEFT mode on T+1 basis from the date of transaction where the investor's Bank details are available.

Processed through cheque on T+1 basis from the date of transaction where the required Bank details of investor are not available

# **Exit Load**

For complete details on Exit Load please refer page no. 5

NAV (as on September 30, 2021)	Direct Plan (₹/Unit)	Regular Plan (₹/Unit)
Daily IDCW Option	10.0065	10.0010
Monthly IDCW Option	10.0096	10.0065
Growth Option	28.2268	28.1350

# **AUM** ₹(In Crores)

(as on September 30, 2021)

Average AUM*	Absolute AUM
540.03	573.50

<sup>\*</sup>Cumulative Daily AUM / No of days in the month

The mentioned Tax Rates shall be increased by applicable surcharge, If any, Health and Education Cess @ 4% where ever as applicable. Equity oriented schemes will also attract Securities Transaction Tax (STT) @ 0.001% at the time of redemption and switch to other schemes.

Stamp Duty applicable on Investors subscription unit transactions including Switch in as per the rate mentioned in the Amendments to Indian Stamp Act,1899


**TRANSACTION CHARGES:** No Transaction Charges shall be deducted from the investment amount for applications received in the Regular Plan.

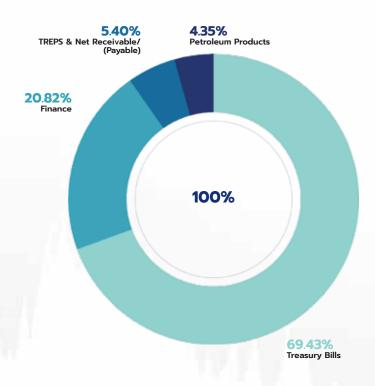



Income Distribution History - Monthly IDCW	Gross IDCW per unit (Rs.)			
Record Date	Direct Plan Regular Pl			
	Individual/Non Individual	Individual/Non Individual		
26-Jul-21	0.02718723	0.02632397		
25-Aug-21	0.02649555	0.02566925		
27-Sep-21	0.02882511	0.02791509		

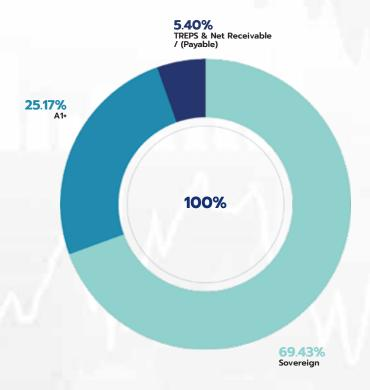
<sup>\*</sup>Investors are paid IDCW post deduction of TDS on Gross IDCW as applicable as per Finance Act 2020

# Asset Allocation & Rating Profile (% of Net Assets) as on September 30, 2021













The Scheme is managed by Mr. Pankaj Pathak.

Mr. Pankaj Pathak is the Fund Manager managing the scheme since March 01, 2017.

For other Schemes Managed by Mr. Pankaj Pathak please see page no. 6

## Performance of the Scheme

Direct Plan

Quantum Liquid Fund - Direct Plan - Growth Option

Current Value ₹10,000 Invested at

					eginning of a g	iven period
	I Danahasasis I T		Additional Benchmark		Benchmark	Additional Benchmark
Period	Scheme Returns (%)	Crisil Liquid Fund Index Returns (%)	Crisil 1 year T-bill Index Returns (%)	Scheme (₹)	Crisil Liquid Fund Index (Rs.)	Crisil 1 year T-bill Index (Rs.)
Since Inception (07th Apr 2006)	6.93%	7.04%	6.25%	28,227	28,690	25,589
Sept 29, 2011 to Sept 30, 2021 (10 years)**	6.83%	7.28%	6.88%	19,377	20,215	19,475
Sept 30, 2014 to Sept 30, 2021 (7 years)**	5.93%	6.60%	6.67%	14,973	15,646	15,725
Sept 30, 2016 to Sept 30, 2021 (5 years)**	5.25%	6.00%	6.11%	12,917	13,384	13,455
Sept 30, 2018 to Sept 30, 2021 (3 years)**	4.61%	5.37%	6.30%	11,451	11,699	12,013
Sept 30, 2020 to Sept 30, 2021 (1 year)**	3.13%	3.59%	3.89%	10,313	10,359	10,389
Aug 31, 2021 to Sept 30, 2021 (1 month)*	2.89%	3.25%	2.45%	10,024	10,027	10,020
Sept 15, 2021 to Sept 30, 2021 (15 days)*	2.73%	3.08%	-0.84%	10,011	10,013	9,997
Sept 23, 2021 to Sept 30, 2021 (7 days)*	2.61%	2.94%	-3.69%	10,005	10,006	9,993

#### Past performance may or may not be sustained in the future.

Different Plans shall have a different expense structure.

Refer to the section "GIPS Compliance" on Page no. 6 for GIPS related disclosure

Returns are net of total expenses.

# Performance of the Scheme

Regular Plan

Quantum Liquid Fund - Regular Plan - Growth Option

Current Value ₹10,000 Invested at the beginning of a given period

					girining or a gr	ven penoa
		Benchmark	Additional Benchmark		Benchmark	Additional Benchmark
Period	Scheme Returns (%)	Crisil Liquid Fund Index Returns (%)	Crisil 1 year T-bill Index Returns (%)	Scheme (₹)	Crisil Liquid Fund Index (Rs.)	Crisil 1 year T-bill Index (Rs.)
Since Inception (01st Apr 2017)	5.07%	5.92%	6.06%	12,494	12,955	13,034
Sept 30, 2018 to Sept 30, 2021 (3 years)**	4.53%	5.37%	6.30%	11,423	11,699	12,013
Sept 30, 2020 to Sept 30, 2021 (1 year)**	3.03%	3.59%	3.89%	10,303	10,359	10,389
Aug 31, 2021 to Sept 30, 2021 (1 month)*	2.79%	3.25%	2.45%	10,023	10,027	10,020
Sept 15, 2021 to Sept 30, 2021 (15 days)*	2.63%	3.08%	-0.84%	10,011	10,013	9,997
Sept 23, 2021 to Sept 30, 2021 (7 days)*	2.50%	2.94%	-3.69%	10,005	10,006	9,993

#### Past performance may or may not be sustained in the future.

Different Plans shall have a different expense structure.

Refer to the section "GIPS Compliance" on Page no. 6 for GIPS related disclosure

\*Simple Annualized.

\*\*Returns for 1 year and above period are calculated on the basis of Compounded Annualized Growth Rate (CAGR)

Returns are net of total expenses.



<sup>\*</sup>Simple Annualized.

<sup>\*\*</sup>Returns for 1 year and above period are calculated on the basis of Compounded Annualized Growth Rate (CAGR).

# **Exit Load:**

Investor Exit Upon Subscription	% of Exit Load
Day 1	0.0070%
Day 2	0.0065%
Day 3	0.0060%
Day 4	0.0055%
Day 5	0.0050%
Day 6	0.0045%
Day 7 Onwards	NIL

Note: Redemption / Switched Outs will be done on First in First out (FIFO) basis.

The above mentioned Exit Load shall be equally applicable to Systematic Withdrawal Plan (SWP), Systematic Transfer Plan (STP) and Switches including existing installment of existing SIPs/ STPs / SWPs falling due after the effective date.

However, no exit load will be charged for switching between option / plan within the scheme.

QUANTUM LIQUID FUND					
Name of Instrument	Rating	Residual Maturity (in days)	Market Value (₹ in Lakhs)	% to Net Assets	Yield to Maturity
DEBT INSTRUMENTS					
A. Listed /Awaiting listing on Stock Exchanges		NIL	NIL	NIL	NIL
B. Privately Placed/Unlisted		NIL	NIL	NIL	NIL
C. Securitized Debt Instruments		NIL	NIL	NIL	NIL
Total of Debt Instruments			0.00	0.00%	
MONEY MARKET INSTRUMENTS					
A. Treasury Bills (T-Bill)					
1. 182 Days Tbill (MD 12/11/2021)	Sovereign	43	7,969.28	13.90%	3.35%
2. 91 Days Tbill (MD 14/10/2021)	Sovereign	14	7,491.34	13.06%	3.25%
3. 182 Days Tbill (MD 25/11/2021)	Sovereign	56	6,467.02	11.28%	3.39%
4. 182 Days Tbill (MD 16/12/2021)	Sovereign	77	4,964.57	8.66%	3.43%
5. 91 Days Tbill (MD 02/12/2021)	Sovereign	63	3,977.03	6.93%	3.40%
6. 364 Days Tbill (MD 30/12/2021)	Sovereign	91	3,966.55	6.92%	3.42%
7. 91 Days Tbill (MD 28/10/2021)	Sovereign	28	1,995.13	3.48%	3.30%
8. 182 Days Tbill (MD 23/12/2021)	Sovereign	84	1,488.38	2.60%	3.43%
9. 91 Days Tbill (MD 23/12/2021)	Sovereign	84	1,488.38	2.60%	3.43%
Total of T-Bill			39,807.68	69.43%	
B. Commercial Papers (CP)					
1. Small Ind Dev Bank of India CP (MD 28/12/2021)	CARE A1+	89	4,958.28	8.65%	3.49%
2. IRFC LTD CP (MD 22/10/2021)	CRISIL A1+	22	4,491.29	7.83%	3.37%
3. Indian Oil Corporation Ltd CP (MD 25/10/2021)	ICRA A1+	25	2,494.36	4.35%	3.44%
4. National Bank For Agri & Rural CP (MD 22/11/2021)	ICRA A1+	53	2,487.67	4.34%	3.48%
Total of CPs			14,431.60	25.17%	
C. TREPS*			3,103.11	5.41%	3.33%
Total of Money Market Instruments			57,342.39	100.01%	
Net Receivable/(payable)			7.19	-0.01%	
Grand Total			57,349.58	100.00%	

<sup>\*</sup> Cash & Cash Equivalents



### **GIPS Compliance**

- A) Quantum Asset Management Company Pvt. Ltd. claims compliance with the Global Investment Performance Standards (GIPS®). GIPS® is a registered trademark of CFA Institute. CFA Institute does not endorse or promote this organization, nor does it warrant the accuracy or quality of the content contained herein.
- B) Indian Rupee (INR) is the currency used to express performance and other statistics.
- As per the SEBI Guidelines, in case of liquid fund, returns for the period of 7 days, 15 days and 1 month are to be provided using simple annualized method of calculating return. The SEBI requirements to provide such returns using simple annualized method of calculating returns are different from the GIPS requirements, which does not allow annualization of returns for periods less than one year

#### PERFORMANCE OF THE FUNDS MANAGED BY PANKAJ PATHAK

#### QUANTUM DYNAMIC BOND FUND

Mr. Pankaj Pathak is the Fund Manager managing the scheme since March 01, 2017.

Period	Sept 30, 2020 to Sept 30, 2021 (1 year)		Sept 28, 2018 to Sept 30, 2021 (3 years)		Sept 30, 2016 to Sept 30, 2021 (5 years)	
	Scheme Return (%) Crisil Composite Bond Fund Index Returns# (%)					Crisil Composite Bond Fund Index Returns# (%)
Quantum Dynamic Bond Fund - Direct Plan - Growth Option	5.11%	5.83%	8.80%	10.23%	7.45%	7.77%
Quantum Dynamic Bond Fund - Regular Plan - Growth Option	4.98%	5.83%	8.67%	10.23%	NA	NA

Past performance may or may not be sustained in the future.

#Benchmark returns.

Returns are net of total expenses and are calculated on the basis of Compounded Annualized Growth Rate (CAGR)

Different Plans shall have different expense structure

Mr. Pankaj Pathak manages 2 schemes of the Quantum Mutual Fund.

# Product Labeling

Name of the Scheme & Primary Benchmark	This product is suitable for investors who are seeking*	Riskometer of Scheme	Riskometer of Benchmark as of Sept 30, 2021
Quantum Liquid Fund	· Income over the short term	Moderate Moderately	Noderate Moderately
(An Open Ended Liquid Scheme)	Investments in debt / money market instruments		And
Primary Benchmark: Crisil Liquid Fund Index		Investors understand that their	Em
Crisii Eiquia Faria iliaex		Investors understand that their principal will be at Low Risk	

\*Investors should consult their financial advisers if in doubt about whether the product is suitable for them. The Risk Level of the Scheme in scheme Risk O Meter is basis it's portfolio as on September 30, 2021. The Risk Level of the Benchmark Index in the Risk O Meter is basis it's constituents as on September 30, 2021.

Tax on Capital Gains#	Resident Individuals & HUF	FII's / Overseas Financial Organisations	Partnership Firm	Non Resident Indians	Indian Companies	Foreign Companies
Long Term	20% with Indexation	10% without Indexation	20% with Indexation	10% without Indexation (on transfer of long term capital assets being unlisted securities)	20% with Indexation	10% without Indexation (on transfer of long term capital assets being unlisted securities)
Short Term	Maximum 30%	30%	30%	Maximum 30%	30%	40%

"The mentioned Tax Rates shall be increased by applicable surcharge. If any, Health and Education Cess @ 4% where ever as applicable Equity oriented schemes will also attract Securities Transaction Tax (STT) @ 0.001% at the time of redemption and switch to other schemes Stamp Duty applicable on Investors subscription unit transactions including Switch in as per the rate mentioned in the Amendments to Indian Stamp Act,1899 TRANSACTION CHARGES: No Transaction Charges shall be deducted from the investment amount for applications received in the Regular Plan.

