

Marie 1 Investment Objective

To provide optimal returns with low to moderate levels of risk and high liquidity through judicious investments in money market and debt instruments.

800

000

400

200

Scheme Features



Fund Manager

Mr. Pankaj Pathak

Work experience: 10 years. He has been managing this fund since March 01, 2017



Category of Scheme

Liquid Fund



Inception Date (Date of Allotment)

April 07, 2006



Declaration of Net Asset Value (NAV)

Every Business Day



Entry / Sales Load

Not Applicable



Total Expense Ratio (As on month end)

TER specified are the actual expenses charged (i.e. effective rate) as at the end of the month.

Direct Plan - Total TER = 0.15%

(Base TER 0.14% (Inclusive of 0.07% Management Fees & 0.07% Other Expanses) + 0.01% GST (18% GST on 0.07% Management Fees))

Regular Plan - Total TER = 0.25 %

(Base TER 0.24% (Inclusive of 0.07% Management Fees & 0.07% Other Expanses & 0.10% Distributor Commission) + 0.01% GST (18% GST on 0.07% Management Fees))



Benchmark Index

Crisil Liquid Fund Index



Minimum Application Amount (Under each Option)

Growth Option: ₹5,000/-and in multiples of ₹1/- thereafter. Monthly Dividend Option: ₹10,000/- and in multiples of ₹1/-thereafter.

Daily Dividend Reinvestment Option: ₹1,00,000/- and in multiples of ₹1/- thereafter. Additional Investment: ₹500/- and in multiples of ₹1/- thereafter /50 units (For all options)





1000

800

Weighted Average Maturity as on November 30, 2020

Weighted Average Maturity	Days
At the end of the month	41
Average during the month	39
Modified Duration	40
Macaulay's Duration	41

Brokerages & Commissions Details				
Brokerages on Investments for November 2020	NIL			
Distributor commissions paid during November 2020	₹ 41708.33			
Portfolio yield	2.87%			

Scheme Features



Investment Options

Growth, Daily Dividend Reinvestment & Monthly Dividend Option – Two facilities (I) Dividend Re - Investment Facility, (ii) Dividend Payout Facility

Redemption Proceeds

Processed through RTGS/NEFT mode on T+1 basis from the date of transaction where the investor's Bank details are available.

Processed through cheque on T+1 basis from the date of transaction where the required Bank details of investor are not available

Exit Load

For complete details on Exit Load please refer page no. 5

NAV (as on November 30, 2020)	Direct Plan (₹/Unit)	Regular Plan (₹/Unit)
Daily Dividend Option	10.0079	10.0010
Monthly Dividend Option	10.0143	10.0109
Growth Option	27.5152	27.4486

AUM ₹(In Crores) (as on November 30, 2020)

Average AUM*

rage AUM* Absolute AUM 515.30 530.07

The mentioned Tax Rates shall be increased by applicable surcharge, If any, Health and Education Cess @ 4% where ever as applicable. Equity oriented schemes will also attract Securities Transaction Tax (STT) @ 0.001% at the time of redemption and switch to other schemes.

Stamp Duty applicable on Investors subscription unit transactions including Switch in as per the rate mentioned in the Amendments to Indian Stamp Act,1899

TRANSACTION CHARGES: No Transaction Charges shall be deducted from the investment amount for applications received in the Regular Plan.



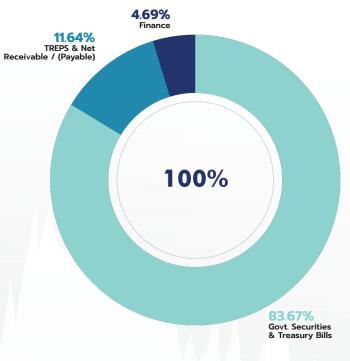
^{*}Cumulative Daily AuM / No of days in the month

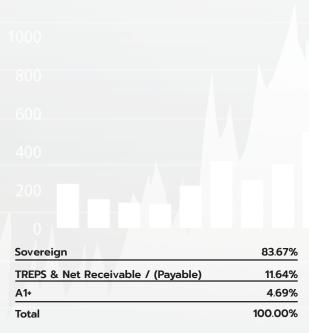
Dividend History - Monthly Dividend option	Gross Dividend per unit (Rs.)		
Record Date	Direct Plan Regular Plan		
	Individual/Non Individual	Individual/Non Individual	
25-Sep-20	0.02578948	0.02636038	
26-Oct-20	0.02734631	0.02645787	
25-Nov-20	0.02486909	0.02403265	

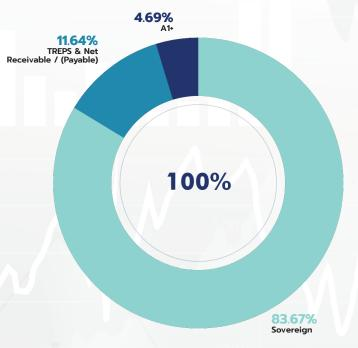
^{*}Investors are paid dividend post deduction of TDS on Gross Dividend as applicable as per Finance Act 2020

Asset Allocation & Rating Profile (% of Net Assets) as on November 30, 2020











The Scheme is Managed by Mr. Pankaj Pathak.

Mr Pankaj Pathak is the Fund Manager effective from March 01, 2017.

For other Schemes Managed by Mr. Pankaj Pathak please see page no. 6

Performance of the Scheme

Direct Plan

Quantum Liquid Fund - Direct Plan - Growth Option

Current Value ₹10,000 Invested at

	the b	eginning of a g	iven period			
		Benchmark	Additional Benchmark		Benchmark	Additional Benchmark
Period	Scheme Returns (%)	Crisil Liquid Fund Index Returns (%)	Crisil 1 year T-bill Index Returns (%)	Scheme (₹)	Crisil Liquid Fund Index (Rs.)	Crisil 1 year T-bill Index (Rs.)
Since Inception (07th Apr 2006)	7.15	7.24	6.40	27,515	27,869	24,833
Nov 30, 2010 to Nov 30, 2020 (10 years)**	7.29	7.66	7.07	20,216	20,934	19,815
Nov 29, 2013 to Nov 30, 2020 (7 years)**	6.63	7.30	7.22	15,679	16,381	16,297
Nov 30, 2015 to Nov 30, 2020 (5 years)**	5.91	6.70	6.74	13,333	13,838	13,859
Nov 30, 2017 to Nov 30, 2020 (3 years)**	5.53	6.43	6.81	11,754	12,057	12,188
Nov 30, 2019 to Nov 30, 2020 (1 year)**	3.84	4.80	5.93	10,385	10,482	10,595
Oct 31, 2020 to Nov 30, 2020 (1 month)*	3.23	3.64	4.01	10,027	10,030	10,033
Nov 15, 2020 to Nov 30, 2020 (15 days)*	3.21	3.64	4.92	10,013	10,015	10,020
Nov 23, 2020 to Nov 30, 2020 (7 days)*	3.20	3.50	4.27	10,006	10,007	10,008

Past performance may or may not be sustained in the future

Different Plans shall have a different expense structure.

Refer to the section "GIPS Compliance" on Page no. 6 for GIPS related disclosure

Returns are net of total expenses.

Performance of the Scheme

Regular Plan

Current Value ₹10,000 Invested at

Quantum Liquid Fund - Regular Plan - Growth Option

the beginning of a given period Additional Benchmark Additional Benchmark Benchmark Benchmark Crisil Liquid Crisil 1 year T-bill Index (Rs.) Scheme Crisil Liquid Fund Index Returns (%) Crisil 1 year T-bill Index Returns (%) Scheme Returns (%) Fund Index (Rs.) Period (₹) Since Inception (O1st Apr 2017) 5.54 6.46 6.61 12.189 12,585 12,649 Nov 30, 2017 to Nov 30, 2020 (3 years)** 5.46 643 6.81 11,730 12,057 12,188 Nov 30, 2019 to Nov 30, 2020 (1 year)** 3.74 4.80 5.93 10,375 10,482 10,595 Oct 31, 2020 to Nov 30, 2020 (1 month)* 3.64 4.01 10,026 10,030 10,033 3.13 Nov 15, 2020 to Nov 30, 2020 (15 days)* 3.64 4.92 10,013 10,015 10,020 3.12 Nov 23, 2020 to Nov 30, 2020 (7 days)* 3.12 3.50 4.27 10,006 10,007 10,008

Past performance may or may not be sustained in the future

Different Plans shall have a different expense structure.

Refer to the section "GIPS Compliance" on Page no. 6 for GIPS related disclosure

*Simple Annualized.

Returns are net of total expenses

Regular plan launched on 1 April 2017 but not yet completed 5 years period since its launch.



^{*}Simple Annualized.

^{**}Returns for 1 year and above period are calculated on the basis of Compounded Annualized Growth Rate (CAGR).

^{**}Returns for 1 year and above period are calculated on the basis of Compounded Annualized Growth Rate (CAGR)

Exit Load:

Investor Exit Upon Subscription	% of Exit Load
Day 1	0.0070%
Day 2	0.0065%
Day 3	0.0060%
Day 4	0.0055%
Day 5	0.0050%
Day 6	0.0045%
Day 7 Onwards	NIL

Note: Redemption / Switched Outs will be done on First in First out (FIFO) basis.

The above mentioned Exit Load shall be equally applicable to Systematic Withdrawal Plan (SWP), Systematic Transfer Plan (STP) and Switches including existing installment of existing SIPs/ STPs / SWPs falling due after the effective date.

However, no exit load will be charged for switching between option / plan within the scheme.

N	Rating	Residual Maturity	Market Value	% to Net	Yield to
Name of Instrument	Rating	(in days)	(In Lakhs)	Assets	Maturity
DEBT INSTRUMENTS					
A. Listed /Awaiting listing on Stock Exchanges					
1. 7% GOI (MD 21/01/2021)	Sovereign	52	1,005.50	1.90%	2.93%
B. Privately Placed/Unlisted		NIL	NIL	NIL	
C. Securitized Debt Instruments		NIL	NIL	NIL	
Total of Debt Instruments			1,005.50	1.90%	
MONEY MARKET INSTRUMENTS					
A. Treasury Bills (T-Bill)			4		
1. 91 Days Tbill (MD 28/01/2021)	Sovereign	59	7,963.94	15.02%	2.85%
2. 91 Days Tbill (MD 17/12/2020)	Sovereign	17	5,493.24	10.36%	2.81%
3. 182 Days Tbill (MD 10/12/2020)	Sovereign	10	4,496.90	8.48%	2.80%
4. 91 Days Tbill (MD 25/02/2021)	Sovereign	87	4,469.75	8.43%	2.87%
5. 182 Days Tbill (MD 07/01/2021)	Sovereign	38	3,489.83	6.58%	2.88%
6. 91 Days Tbill (MD 14/01/2021)	Sovereign	45	3,487.81	6.58%	2.90%
7. 91 Days Tbill (MD 10/12/2020)	Sovereign	10	2,997.93	5.66%	2.80%
8. 182 Days Tbill (MD 21/01/2021)	Sovereign	52	2,988.10	5.64%	2.85%
9. 182 Days Tbill (MD 14/01/2021)	Sovereign	45	2,491.29	4.70%	2.90%
10. 364 Days Tbill (MD 04/02/2021)	Sovereign	66	2,487.39	4.69%	2.85%
11. 91 Days Tbill (MD 04/02/2021)	Sovereign	66	2,487.39	4.69%	2.85%
12. 364 Days Tbill (MD 28/01/2021)	Sovereign	59	497.75	0.94%	2.85%
Total of T-Bill			43,351.32	81.77%	
B. Commercial Papers (CP)					
1. National Bank For Agri & Rural CP (MD 18/02/2021)	ICRA A1+	80	2,484.03	4.69%	2.97%
Total of CPs			2,484.03	4.69%	
C. TREPS			6,135.60	11.58%	2.94%
Total of Money Market Instruments			51,970.95	98.04%	
Net Receivable/(payable)			30.36	0.06%	
Grand Total			53,006.81	100.00%	A / A A A A A A A B A B A B A B A B A B A B A B A B A B B B B B B B B B B

^{*} Cash & Cash Equivalents



GIPS Compliance

- A) Quantum Asset Management Company Pvt. Ltd. claims compliance with the Global Investment Performance Standards (GIPS®). GIPS® is a registered trademark of CFA Institute. CFA Institute does not endorse or promote this organization, nor does it warrant the accuracy or quality of the content contained herein.
- B) Indian Rupee (INR) is the currency used to express performance and other statistics.
- C) As per the SEBI Guidelines, in case of liquid fund, returns for the period of 7 days, 15 days and 1 month are to be provided using simple annualized method of calculating return. The SEBI requirements to provide such returns using simple annualized method of calculating returns are different from the GIPS requirements, which does not allow annualization of returns for periods less than one year

PERFORMANCE OF THE FUNDS MANAGED BY PANKAJ PATHAK

QUANTUM DYNAMIC BOND FUND

Mr. Pankaj Pathak effective from March 01, 2017.

Period	Nov 29, 2019 to		Nov 30, 2017 to		Nov 30, 2015 to	
	Nov 27, 2020 (1 year)		Nov 27, 2020 (3 years)		Nov 27, 2020 (5 years)	
	Scheme		Scheme		Scheme	
	Return (%) Crisil Composite		Return (%) Crisil Composite		Return (%) Crisil Composit	
	Bond Fund Index		Bond Fund Index		Bond Fund Inde	
	Returns# (%)		Returns# (%)		Returns# (%)	
Quantum Dynamic Bond Fund - Direct Plan - Growth Option	9.85%	12.02%	7.94%	9.31%	9.15%	9.30%
Quantum Dynamic Bond Fund - Regular Plan - Growth Option	9.70%	12.02%	7.81%	9.31%	NA	NA

Past performance may or may not be sustained in the future.

#Benchmark returns.

Returns are net of total expenses and are calculated on the basis of Compounded Annualized Growth Rate (CAGR)

Different Plans shall have different expense structure.

Mr. Pankaj Pathak manages 2 schemes of the Quantum Mutual Fund.

Regular plan launched on 1st April 2017 but not yet completed 5 years period since its launch.

Product Labeling

Name of the Scheme	This product is suitable for investors who are seeking*	Riskometer
Quantum Liquid Fund (An Open Ended Liquid Scheme)	Income over the short term Investments in debt / money market instruments.	Moderate Mod
200		LOW HIGH Investors understand that their principal will be at Moderately High Risk

*Investors should consult their financial advisers if in doubt about whether the product is suitable for them.

Tax on Capital Gains#	Resident Individuals & HUF	FII's / Overseas Financial Organisations	Partnership Firm	Non Resident Indians	Indian Companies	Foreign Companies
Long Term	20% with Indexation	10% without Indexation	20% with Indexation	10% without Indexation (on transfer of long term capital assets being unlisted securities)	20% with Indexation	10% without Indexation (on transfer of long term capital assets being unlisted securities)
Short Term	Maximum 30%	30%	30%	Maximum 30%	30%	40%

"The mentioned Tax Rates shall be increased by applicable surcharge, If any, Health and Education Cess @ 4% where ever as applicable.

Equity oriented schemes will also attract Securities Transaction Tax (STT) @ 0.001% at the time of redemption and switch to other schemes.

Stamp Duty applicable on Investors subscription unit transactions including Switch in as per the rate mentioned in the Amendments to Indian Stamp Act,1899

TRANSACTION CHARGES: No Transaction Charges shall be deducted from the investment amount for applications received in the Regular Plan.

